

*J. Plasma Phys.* (2024), *vol.* 90, 985900601 © The Author(s), 2024. 1 Published by Cambridge University Press This is an Open Access article, distributed under the terms of the Creative Commons Attribution licence (http:// creativecommons.org/licenses/by/4.0/), which permits unrestricted re-use, distribution and reproduction, provided the original article is properly cited. doi:10.1017/S0022377824001430

# Modelling of the electron cyclotron emission burst from a laboratory tokamak plasma with loss-cone maser instability

Guanying Yu<sup>91,†</sup>, Gerrit Kramer<sup>2</sup>, Yilun Zhu<sup>1</sup>, Max Austin<sup>3</sup>, Severin Denk<sup>4</sup>, Min-Gu Yoo<sup>4</sup>, Xiaoliang Li<sup>1</sup>, Bingzhe Zhao<sup>5</sup>, Ruifeng Xie<sup>6</sup>, Zeyu Li<sup>4</sup>, Ying Chen<sup>1</sup>, Xianzi Liu<sup>1</sup>, Shasha Qiu<sup>1</sup>, Xinhang Xu<sup>1</sup> and N.C. Luhmann Jr<sup>1</sup>

<sup>1</sup>University of California, Davis, CA 95616, USA
 <sup>2</sup>Princeton Plasma Physics Laboratory, Princeton, NJ 08543, USA
 <sup>3</sup>The University of Texas at Austin, Austin, TX 78712, USA
 <sup>4</sup>General Atomics, San Diego, CA 92121, USA
 <sup>5</sup>University of Tennessee, Knoxville, TN 37996, USA
 <sup>6</sup>University of Wisconsin-Madison, Madison, WI 53709, USA

(Received 7 July 2024; revised 17 October 2024; accepted 21 October 2024)

The maser instability associated with the loss-cone distribution has been widely invoked to explain the radio bursts observed in the astrophysical plasma environment, such as aurora and corona. In the laboratory plasma of a tokamak, events reminiscent of these radio bursts have also been frequently observed as an electron cyclotron emission (ECE) burst in the microwave range ( $\sim 2f_{ce}$  near the last closed flux surface) during transient magnetohydrodynamic events. These bursts have a short duration of  $\sim 10 \ \mu s$  and display a radiation spectrum corresponding to a radiation temperature  $T_{e, rad}$  of over 30 keV while the edge thermal electron temperature  $T_e$  is only in the range of 1 keV. Suprathermal electrons can be generated through magnetic reconnection, and a loss-cone distribution can be generated through open stochastic field lines in the magnetic mirror of the near-edge region of a tokamak plasma. Radiation modelling shows that a sharp distribution gradient  $\partial f/\partial v_{\perp} > 0$  at the loss-cone boundary can cause a negative absorption of ECE radiation through the maser instability. The negative absorption then amplifies the radiation so that the microwave intensity is significantly stronger than the thermal value. The significant  $T_{e,rad}$  from the simulations suggests the potential role of the loss-cone maser instability in generating the ECE burst in a tokamak.

Keywords: fusion plasma, plasma diagnostics, plasma instabilities

†Email address for correspondence: gyyu@ucdavis.edu

# 1. Introduction

Radio bursts have been observed in relation to astrophysical magnetic reconnection events, such as reconnection from solar flares (Aurass, Vršnak & Mann 2002), magnetar (Lyubarsky 2020) and the Earth's magnetosphere (Balcerak 2013; Fogg et al. 2022). In a magnetically confined laboratory plasma in a tokamak, microwave bursts reminiscent of astrophysical radio bursts are robustly observed near the second-harmonic electron cyclotron frequency (hence called the electron cyclotron emission (ECE) burst (Fuchs & Austin 2001; Freethy et al. 2015a)). These bursts robustly accompany one particular type of reconnection magnetohydrodynamic (MHD) event, called the edge-localized mode (ELM) (Ertl, Jüttner & Asdex TEAM 1985; Yang et al. 2018), in a tokamak plasma. Magnetic reconnection can happen near the surface (edge) of the tokamak plasma during ELM when the plasma has an H-mode (high) confinement. It releases transient heat load with hot plasma particles to the tokamak plasma-facing materials. The heat load can damage the material in a reactor-level tokamak environment; hence it has been an important research topic to mitigate the ELM heat load (Kim et al. 2024; Li et al. 2024b) in present experimental tokamak devices. There are also other bursts (Barada 2024; Teo et al. 2024) in the microwave range away from the ECE harmonic frequency associated with ELMs. Thus, it is of fundamental interest to understand the mechanism of the ECE burst in a tokamak laboratory plasma. On the one hand, the physical mechanism can provide the basis for using tokamak plasmas to study the radio burst from astrophysical reconnection events (McClements 2019). On the other hand, understanding the physics of the ECE burst improves knowledge of electron kinetics during ELMs in a tokamak plasma.

Dedicated modelling efforts have been applied to understand the ELM ECE burst from the tokamak community. The measured ECE radiation is a result of two processes: emission and absorption (Bornatici *et al.* 1983). Thus, high emission from suprathermal electrons (Li *et al.* 2017, 2019), reduced absorption from an ELM cold pulse (Janos *et al.* 1996), negative absorption from runaway electron maser instability (Kurzan & Steuer 1997), anomalous Doppler instability (Lai, Chapman & Dendy 2013, 2015; Freethy *et al.* 2015*b*; McClements *et al.* 2017), cold–hot wave coupling (Lee, Ji & Yun 2020) and energy anisotropy (Lee, Yun & Ji 2022) have all been proposed to explain the burst. In this research, we discuss the role of negative absorption from the suprathermal electron emission, in generating the observed ECE burst.

Before moving to the major content, we emphasize that the formation of suprathermal electrons and loss-cone distribution from ELMs is outside the scope of this research. There is also literature speculating that the suprathermal electron maser instability is responsible for tokamak microwave bursts (Taylor & Mansfield 1998; Rozhedestvensky *et al.* 2015; Buratti *et al.* 2021). This research focuses on the ECE radiation part where the suprathermal electron distributions are analytically assumed. This research stands out against other tokamak microwave burst research as it highlights the maser instability driven by the loss-cone distribution and systematically models the corresponding radiation intensity.

The paper is organized as follows. In §2 we introduce the tokamak magnetic configuration and one example of the ECE burst observation. In §3 we introduce how to model the ECE and absorption in a tokamak system. In §4 we demonstrate the simulated ECE radiation intensity much greater than the thermal level from the loss-cone maser instability. In §5 we support the role of the maser instability (negative absorption) by demonstrating why the high emission alone cannot be responsible for the burst. Section 6 presents a discussion and §7 the conclusion.

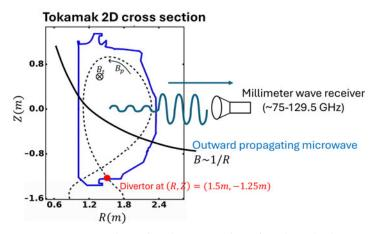


FIGURE 1. Two-dimensional cross-section of a tokamak plasma.

#### 2. The tokamak magnetic configuration and the ECE burst observation

The plasma device of a tokamak uses closed magnetic field lines to confine the charged particles in a torus. In this plasma torus, the magnetic field contains two components, poloidal field  $B_p$  and toroidal field  $B_i$ , shown in the two-dimensional cross-section of the tokamak in figure 1. The toroidal field (~1.5 T) is the magnetic field in the toroidal direction generated by external D-shape magnetic coils. The poloidal field (~0.3 T) is the magnetic field in the poloidal direction generated by the plasma current that flows in the toroidal direction. The resulting helical magnetic field line forms a flux surface, where charged particles can only travel on the magnetic field line on the same flux surface. The edge of the plasma is defined by the last closed flux surface (LCFS), shown as the dashed line in figure 1. Outside the magnetically confined plasma edge, the magnetic field line is open and directly connected with the plasma target (blue solid line). On the LCFS, electrons follow the helical field line and eventually get lost at the target, called the divertor, at (R, Z) = (1.5 m, -1.25 m) in figure 1.

The ECE diagnostic measures the millimetre-wave radiation from the plasma. The diagnostic system resolves the radiation intensity  $T_{e,rad}$  and the millimetre-wave frequency. In the DIII-D tokamak (Fenstermacher *et al.* 2022), there are two ECE diagnostic systems: one is the ECE radiometer (Austin & Lohr 2003) and the other is the W-band ECE-imaging system (Zhu *et al.* 2020). The two diagnostics are typically used to visualize the electron temperature profile (Xie *et al.* 2024) and MHD events (Yu *et al.* 2021a, 2023; Khabanov *et al.* 2024) by measuring millimetre-wave radiation from 75 to 129.5 GHz. In a tokamak, this radiation is typically caused by the interaction between the electrons and waves near the second harmonic of the electron cyclotron frequency  $\omega_{ce} = e|B|/m_e$ , where |B| is the magnetic field strength. As |B| monotonically decreases with the major radius *R* and can be accurately reconstructed, one can resolve the source of the radiation at a specific radial location *R* by the wave frequency.

The ELM is a transient MHD event localized to the edge of the tokamak plasma, shown as the filament structure at the surface of a tokamak plasma in figure 2. Each ELM causes a discrete burst in the  $D_{\alpha}$  emission (shown in figure 3c), which is the recycling emission from deuterium gas near the plasma edge. When an ELM occurs, the closed field lines between different flux surfaces can reconnect, causing a transient heat load from the plasma edge to the divertor. The physics of the mechanism of ELM trigger (Snyder *et al.* 2002) has been

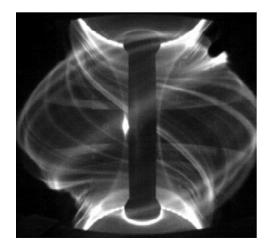


FIGURE 2. Visible-light image of the ELM in the MAST-U tokamak (Kirk *et al.* 2007). (© IOP Publishing. Reproduced with permission. All rights reserved.)

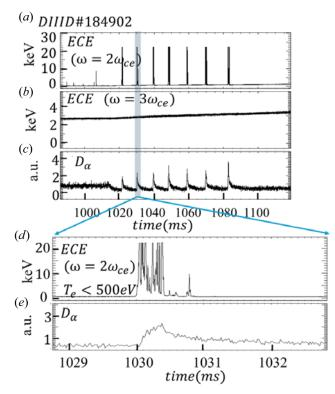


FIGURE 3. The DIII-D ECE diagnostic robustly observes ECE bursts. (a) The ECE radiation intensity at the second-harmonic frequency near the plasma edge. (b) The ECE radiation intensity at the third-harmonic frequency near the plasma edge. (c) The recycling light from deuterium gas. (d) Zoomed view of the second-harmonic ECE. (e) Zoomed view of  $D_{\alpha}$ .

well established in the tokamak community. One trigger mechanism is the peeling mode (Li *et al.* 2022), which is an MHD kink instability driven by the plasma current. The other mechanism is the ballooning mode (Ozeki *et al.* 1990), which is an MHD interchange instability driven by the pressure gradient. Thus, the ELM is an ideal laboratory plasma phenomenon to study reconnection radio burst triggered by different modes.

In the DIII-D tokamak, each ELM event is robustly accompanied by bursts on the ECE diagnostic signal, shown in figure 3(a). These ECE bursts appear at the microwave frequency near the second-harmonic electron cyclotron frequency at the plasma edge and have a radiation intensity  $T_{e,rad}$  of more than 30 keV, while the local thermal electron temperature  $T_e < 500$  eV. Here, we restate that  $T_{e,rad}$  is the radiation intensity seen by the ECE receiver in units of keV. Radiation intensity  $T_{e,rad}$  is equal to  $T_e$  when the electrons strictly follow the Maxwellian distribution. It is also noticeable that this burst does not appear at the third-harmonic ECE frequency (figure 3b) near the plasma edge. This research aims to evaluate the loss-cone maser instability explaining the second-harmonic ECE burst and the absence of ECE burst at the third-harmonic frequency during ELM in the DIII-D tokamak.

It is worth noting that the microwave bursts on the ECE diagnostics have been shown not to be a non-ideal instrumental effect, where for example microwaves away from the receiver frequency band appear on the diagnostic signal, or large electromagnetic bursts during ELM causing the system to behave abnormally. In the DIII-D tokamak, this phenomenon is independently observed by both ECE and ECE imaging diagnostics, which use very different techniques to measure the microwave radiation in terms of optics (Xie *et al.* 2020; Li *et al.* 2021), waveguide (Qiu *et al.* 2024), power supply and electronics (Zhu *et al.* 2018) and receiver technology (Chen *et al.* 2021; Zhu *et al.* 2021, 2022; Zheng *et al.* 2022; Li *et al.* 2024*a*).

An ELM is a magnetic reconnection event where charged particles can be accelerated to suprathermal energies. The energized electrons can significantly alter the microwave transport process and hence make  $T_{e,rad} \neq T_e$ . The mechanism that connects the suprathermal electrons to the ECE burst varies. Some candidate mechanisms are the high emission from suprathermal electrons' high perpendicular energy and negative absorption from suprathermal electron anomalous Doppler instability. The loss-cone maser instability is a well-established theoretical mechanism applied to explain astrophysical radio bursts (Melrose, Hewitt & Dulk 1984; Sharma & Vlahos 1984; Wu 1985; Aschwanden 1990; Ergun *et al.* 2000; Treumann 2006; Treumann & Baumjohann 2017) in aurora kilometre radiation, solar corona and other astrophysical reconnection events. Such a distribution can also appear in a tokamak system. In this research, we use the loss-cone maser instability to explain how such a high radiation temperature can be generated from suprathermal electrons during an ELM reconnection event.

# 3. Fundamentals of ECE radiation

The cyclotron motion of electrons interacts with microwaves near the *n*th harmonics of the electron cyclotron frequency  $\omega_{ce} = eB/m$ . Here *e* is the electron charge, *B* is the magnetic field strength and *m* is the static electron mass. Microwave–electron interaction here refers to the microwave emission and absorption by electrons. A horizontally outward-propagating microwave gets both emitted and absorbed by the electrons, following the ECE transport equation (Bornatici *et al.* 1983):

$$\frac{\mathrm{d}}{\mathrm{d}R} \left[ \frac{I(\omega, R)}{N_r^2(\omega, R)} \right] = \frac{1}{N_r^2(\omega, R)} [-\alpha(\omega, R)I(\omega, R) + j(\omega, R)], \tag{3.1}$$

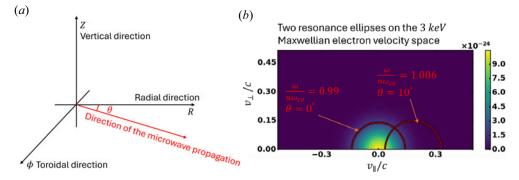


FIGURE 4. Two resonant ellipses of different oblique angles and frequencies  $\omega/n\omega_{ce}$  are plotted on a 3 keV Maxwellian electron velocity phase space. (*a*) The microwave propagation geometry. (*b*) The resonant ellipses on a Maxwellian electron velocity distribution.

where  $\alpha(\omega)$  is the absorption coefficient at microwave frequency  $\omega$ ,  $j(\omega)$  is the emission coefficient,  $N_r(\omega, R)$  is the plasma refractive index,  $I(\omega, R)$  is the emission intensity and R is the tokamak major radius. For simplicity, we represent  $T_{e,rad} = (\omega^2/8\pi^3 N_r^2 c^2)I$  and  $J = (\omega^2/8\pi^3 N_r^2 c^2)J$ . Equation (3.1) can then be presented in the form

$$\frac{\mathrm{d}T_{e,\mathrm{rad}}(\omega,R)}{\mathrm{d}R} = [-\alpha(\omega)T_{e,\mathrm{rad}}(\omega,R) + J(\omega,R)]. \tag{3.2}$$

In (3.2), each term is of a straightforward physical unit:  $T_{e,rad}$  has the same units as electron temperature  $T_e$  in keV, R is in units of cm, the absorption coefficient  $\alpha$  is in units of rad cm<sup>-1</sup> and emission coefficient J is in units of keV cm<sup>-1</sup>. For positive  $\alpha$ ,  $T_{e,rad}$  converges to  $J/\alpha$  at a large value of R. For negative  $\alpha$ ,  $T_{e,rad}$  does not converge to  $J/\alpha$  at a large R, so  $T_{e,rad}$  can only be calculated solving the whole transport equation.

Only certain electrons in the velocity space  $(v_{\perp}, v_{\parallel})$  can resonate with the microwave at frequency  $\omega$ , hence contributing to the emission and absorption coefficient. The resonance condition is

$$\gamma - \frac{k_{\parallel} v_{\parallel}}{\omega} - n\omega_{ce} = 0.$$
(3.3)

Here,  $\gamma$  is the Lorentz factor,  $k_{\parallel}$  is the wavenumber of the microwave parallel to the magnetic field line,  $v_{\parallel}$  is the electron parallel velocity,  $k_{\parallel}$  is the wavenumber of the microwave parallel to the magnetic field and *n* is the harmonic number.

The resonant condition (3.3) points to a half-ellipse (Hewitt, Melrose & Rönnmark 1982) in electron velocity space, shown in figure 4(*b*). The ECE receiver measures the microwaves that propagate radially outward in the plasma. These microwaves can have a finite angle  $\theta$  with respect to the radial direction, shown in figure 4(*a*). Resonant interaction can exist when the local cyclotron harmonic frequency  $n\omega_{ce}$  is close to the microwave frequency  $\omega$ . A resonant ellipse can be drawn with different  $\omega/n\omega_{ce}$  and propagation angles  $\theta$ . Only electrons on this resonant ellipse in velocity space can contribute to microwave emission and absorption.

The emission coefficient J and absorption coefficient  $\alpha$  can be qualitatively understood with formulae integrating the electron distribution f and distribution gradient  $\partial f / \partial v_{\perp}$  on

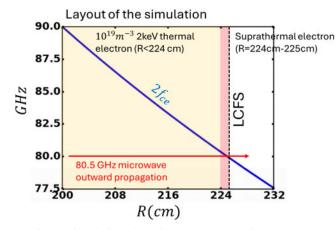


FIGURE 5. Layout of the simulation domain. The model simulates the microwave outward propagation through the plasma edge where suprathermal electrons are expected to amplify the wave to the burst level ( $T_{e,rad} \ge 30 \text{ keV}$ ).

the resonant ellipse:

$$\alpha \sim -\iiint \partial f / \partial v_{\perp} \epsilon_a \, \mathrm{d} v^3 \delta \left( \gamma - \frac{k_{\parallel} v_{\parallel}}{\omega} - n \omega_{\mathrm{ce}} \right), \tag{3.4}$$

$$J \sim \iiint f \epsilon_a \, \mathrm{d} v^3 \delta \left( \gamma - \frac{k_{\parallel} v_{\parallel}}{\omega} - n \omega_{\mathrm{ce}} \right). \tag{3.5}$$

Here, f is the electron velocity distribution function,  $\epsilon_a$  is the anti-Hermitian dielectric tensor and  $\delta$  function represents the resonant condition. From this formula, one can easily deduce that  $T_{e,rad}(\omega) = J(\omega)/\alpha(\omega) = f/(\partial f/\partial v_{\perp}) = T_e$  when the electron distribution function follows the Maxwellian distribution. This is the principle of how ECE is used to measure the electron temperature in a tokamak.

ECE radiation modelling is a well-established field to design diagnostics (Yu *et al.* 2022*c*), to extend diagnostic capability (Yu *et al.* 2022*b*), to perform MHD modelling validation (Taimourzadeh *et al.* 2019; Van Zeeland *et al.* 2024) and to improve data interpretation (Yu *et al.* 2022*a*) in a tokamak. The ECE modelling tool is coded (Yu *et al.* 2024) and performed on the OMFIT platform (Meneghini *et al.* 2015; Yu *et al.* 2021), where we apply radiation modelling to explain the ECE burst with the loss-cone maser instability.

## 4. Explaining ECE burst with loss-cone maser instability

#### 4.1. The layout of the simulation

We simulate the outward microwave propagation process in this section. An ELM is an MHD instability localized to the plasma edge. Thus, for the ECE burst, we expect the microwave intensity to remain at the thermal value in the core plasma and rise to non-thermal levels ( $T_{e,rad} \ge 30 \text{ keV}$ ) only at the plasma edge as it propagates outward. Using a typical DIII-D tokamak equilibrium, the LCFS is at R = 225 cm where  $f_{ce} = 40$  GHz, shown in figure 5. We choose to model the microwave of X-mode polarization, frequency = 80.5 GHz, and oblique angle of 12°. The wave polarization and frequency are chosen as we mostly observe the ECE bursts with an X-mode receiver and frequency near  $2f_{ce}$  at the LCFS experimentally. We assume thermal electron temperature

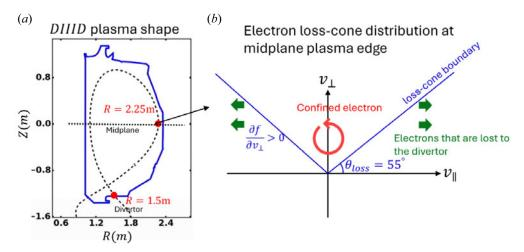


FIGURE 6. Demonstration of the loss-cone distribution brought by the open stochastic field line in the tokamak configuration. (a) The tokamak magnetic configuration. (b) The loss-cone distribution at the midplane plasma edge causing  $\partial f/\partial v_{\perp} > 0$  near the loss-cone boundary.

 $T_e = 2$  keV at R < 224 cm and suprathermal electrons at 224 cm < R < 225 cm. These suprathermal electrons are generated by the ELM reconnection event and play the key role in amplifying the microwave intensity to the observed burst level.

The key to the maser instability is a  $\partial f/\partial v_{\perp} > 0$  region in the electron velocity distribution. In this research, we highlight the  $\partial f/\partial v_{\perp} > 0$  source caused by the loss-cone distribution. In a tokamak, the magnetic field is stronger at the divertor (red dot at R = 1.5 m in figure 6a) than at the midplane plasma edge (red dot at R = 2.25 m in figure 6a). This configuration resembles a magnetic mirror and hence leads to loss-cone distribution with a loss-cone angle of 55°, shown in figure 6(b).

During the ELM reconnection event, a stochastic field connects the flux surfaces near the plasma inside the LCFS. The field line can be directly connected to the divertor, and electrons can lose confinement by following the magnetic field line to the divertor (red dot at R = 1.5 m in figure 6a). However, on the midplane near the plasma edge (red dot at R = 2.25 m in figure 6a), only electrons of a high  $|v_{\parallel}/v_{\perp}|$  can arrive at the divertor following the field line. Electrons of a low  $|v_{\parallel}/v_{\perp}|$  can stay confined as they cannot arrive at the divertor due to electron adiabatic invariance. Thus, midplane edge electrons will form a loss-cone velocity distribution. At the loss-cone boundary in the velocity domain, one can expect a step function where the electron population stays confined and accumulates above the boundary (figure 6b), while disappearing to almost zero below the boundary. This step function will be relaxed when neutrals and collisions scatter confined electrons to the loss-cone region. Using the DIII-D magnetic configuration, we can draw the loss-cone boundary with a loss-cone angle of  $\theta_{loss} = 55^{\circ}$ , as shown in figure 6(b). Here, the loss-cone angle is calculated using the formula for a magnetic mirror:

$$\tan(\theta_{\rm loss}) = \sqrt{\frac{B_{\rm min}}{B_{\rm max}}},\tag{4.1}$$

where  $B_{\min}$  is the magnetic field strength at the midplane outboard plasma edge and  $B_{\max}$  is the magnetic field at the divertor target. In a tokamak, the magnetic field strength  $|B| \sim 1/R$ , so the loss-cone angle is  $\sim 55^{\circ}$ . The loss-cone distribution with the open stochastic

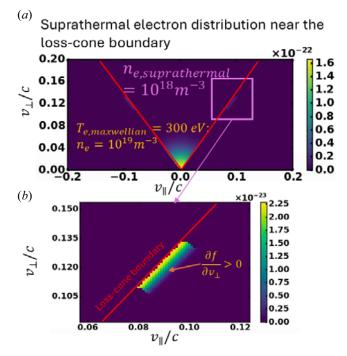


FIGURE 7. The suprathermal electron distribution in the loss-cone region. (a) The loss-cone distribution of suprathermal electrons and Maxwellian electrons. (b) Zoomed view of the suprathermal electrons. The suprathermal electrons have a non-zero population only in the loss-cone region so the loss-cone electrons are the sole source of positive  $\partial f/\partial v_{\perp}$  for maser instability.

field line in a tokamak has also been predicted by magnetic topology analysis and global gyrokinetic simulations in Yoo *et al.* (2021, 2022).

Figures 7(*a*) and 7(*b*) plot the suprathermal electron distribution in the velocity domain for the ECE burst modelling. This work highlights the maser instability drive from the loss-cone distribution. For simplicity, we assume the whole suprathermal population resides in the loss-cone region in the velocity domain, and the sole source of positive  $\partial f/\partial v_{\perp}$  comes from how the electron population varies with the electron pitch angle in the loss cone. In detail, the suprathermal electron density is taken to be  $10^{18} \text{ m}^{-3}$ , which is 1/10 of the thermal electron density. The suprathermal electrons have a perpendicular kinetic energy  $E_{\perp} = \frac{1}{2}m_e v_{\perp}^2 \sim 6$  keV and  $v_{\parallel} \sim 0.09c$ . The distribution is also symmetric around  $v_{\parallel} = 0$  to avoid unrealistic current carried by the suprathermal population. Inside the loss cone, the suprathermal population falls as  $\theta^N/\theta_{loss}^N$ , where  $\tan(\theta) = v_{\perp}/v_{\parallel}$  and N = 1000. Here, N determines how fast the suprathermal electron population drops with respect to pitch angle  $\theta$  in the loss-cone region; hence a positive  $\partial f/\partial v_{\perp}$  is created. We discuss the impact of N value and suprathermal electron energy on the ECE burst in the next sections.

#### 4.2. Results of the simulation

The transport modelling shows that the suprathermal electrons at 224 cm < R < 225 cm can excite a strong  $T_{e,rad}$  as the microwave propagates outward, shown in figure 8. The absorption and emission coefficients for this 80.5 GHz microwave are respectively plotted

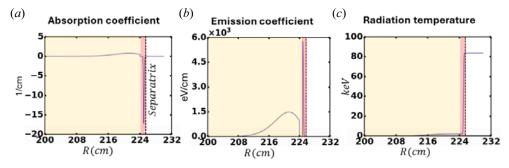


FIGURE 8. The transport process of the 80.5 GHz X-mode microwave propagating outward.

in figures 8(*a*) and 8(*b*). In the core plasma region (R < 224 cm) where the electrons are Maxwellian, the absorption coefficient is positive (figure 8*a*). As a result, the radiation intensity  $T_{e,rad} = J/\alpha = T_e = 2$  keV (figure 8*c*) at  $R \ge 220$  cm in the thermal region. As the microwave moves towards the loss-cone suprathermal electron region ( $224 \text{ cm} \le R \le 225 \text{ cm}$ ; red region in figure 8), the absorption coefficient becomes significantly negative and reaches -15 rad cm<sup>-1</sup> at the peak resonance location. The radiation intensity also exponentially grows by exp  $\left(-\int_{224 \text{ cm}}^{225 \text{ cm}} \alpha \, dR\right)$  at the plasma edge and reaches  $T_{e,rad} \sim 80$  keV after leaving the plasma.

#### 5. The role of emission in generating the burst

The microwave radiation intensity is a result of both emission and absorption. In the last section, we have shown that the negative absorption  $\alpha$  from the loss-cone maser instability can generate a large burst. A question can be raised: what role does emission play in the ECE burst? Is it possible that the ECE burst can be generated by strong emission *J* instead of negative absorption  $\alpha$  in the transport equation (3.2)?

Simulations disagree on the important role of emission in generating the ECE burst. As will be shown, on the one hand, a much higher perpendicular suprathermal electron energy is needed to generate the burst without a negative absorption. On the other hand, even if these higher-energy electrons exist during ELM, they should emit a strong burst simultaneously at the second ECE frequency and at the third ECE frequency. However, we rarely observe ECE bursts at the third harmonic in DIII-D (figure 3*b*) experiments.

Simulation shows that a much larger suprathermal electron perpendicular energy is required with the contribution from emission only (absorption  $\alpha = 0$ ). The emission coefficients are calculated at three  $E_{\perp} = \frac{1}{2}mv_{\perp}^2$  energy levels in figure 9. A suprathermal electron density of  $10^{18} \text{ m}^{-3}$  is separately placed along the loss-cone boundary in figure 9(*a*) at  $E_{\perp} \sim 7$  keV,  $E_{\perp} \sim 15$  keV and  $E_{\perp} \sim 27$  keV. Note that only the right half ( $v_{\parallel} > 0$ ) of the distribution is shown. The corresponding emission coefficients are calculated in figure 9(*b*). The radiation intensity is  $T_{e,\text{rad}} = \int J dR$  without absorption, and these energy levels can respectively lead to  $T_{e,\text{rad}} \sim 2$ , 9 and 25 keV. Therefore, considering only the emission from suprathermal electrons, one needs a high perpendicular energy ( $E_{\perp} > 27$  keV) to generate a burst of  $T_{e,\text{rad}} \geq 30$  keV.

At a large perpendicular energy, the emission coefficients are strong at both the secondand third-harmonic frequencies. The emission coefficients are calculated at second- and third-harmonic ECE frequencies for three energy levels. At  $E_{\perp} = 15$  keV (figure 10b) or 27 keV (figure 10c), the third-harmonic emission coefficient is 400 eV cm<sup>-1</sup> or 2000 eV cm<sup>-1</sup>, while the second-harmonic emission coefficient is 9000 eV cm<sup>-1</sup> or

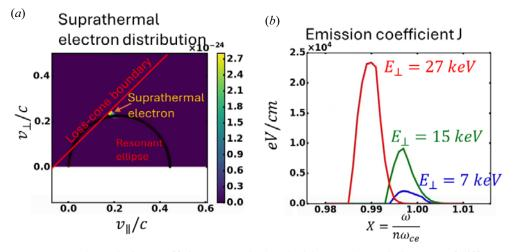


FIGURE 9. The emission coefficients are calculated with suprathermal electrons of different perpendicular energies.

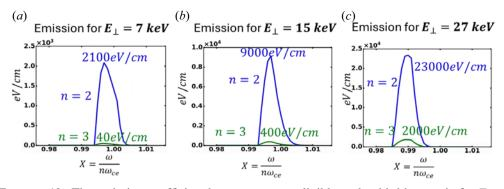


FIGURE 10. The emission coefficient becomes non-negligible at the third harmonic for  $E_{\perp} = \frac{1}{2}mv_{\perp}^2 > 15$  keV. The emission coefficient spectrum at the second-harmonic frequency for three suprathermal energy levels. The emission coefficient at the second- and third-harmonic frequencies for (a)  $E_{\perp} \sim 7$  keV, (b)  $E_{\perp} \sim 15$  keV and (c)  $E_{\perp} \sim 27$  keV.

23 000 eV cm<sup>-1</sup>. The emission coefficient ratio between the second and third harmonics is 22.5 : 1 at  $E_{\perp} = 15$  keV and 11.5 : 1 at  $E_{\perp} = 27$  keV. In other words, if the suprathermal electron has energy  $E_{\perp} = \frac{1}{2}mv_{\perp}^2$  above 15 keV or 27 keV, and the emission alone is responsible for the burst of  $T_{e,rad} = 30$  keV at the second-harmonic ECE frequency, one will also see a burst of >1.3 keV or 2.6 keV at the third-harmonic frequency.

From the simulation in figures 9 and 10, one can draw a contrast using the high emission J from suprathermal electrons to explain the burst. On the one hand, a high  $E_{\perp}$  (> 27 keV) is needed to generate the observed burst ( $T_{e,rad}$  > 30 keV). On the other hand, such a high  $E_{\perp}$  will also generate the ECE burst at the third-harmonic ECE frequency. However, such a burst at the third-harmonic ECE frequency is rarely observed in DIII-D tokamak experiments, shown in figure 3(c).

## 6. Discussion

We have shown in §4 that the loss-cone maser instability (negative absorption  $\alpha$ ) can drive an ECE burst. We have also shown in §5 that a strong emission with zero ECE

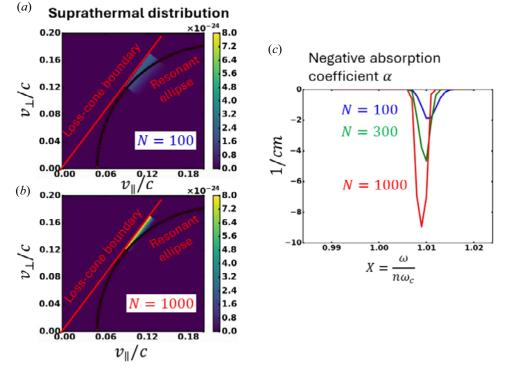


FIGURE 11. The negative absorption coefficient is simulated at different loss-cone steepness factors N. (a) Suprathermal electron distribution with N = 100. (b) Suprathermal electron distribution with N = 1000. (c) The negative absorption coefficient  $\alpha$  calculated with different N values.

reabsorption can also generate the radiation intensity at the experimental burst level. Though both can generate the ECE burst much higher than the thermal radiation, we favour the role of negative absorption over the emission in generating the burst in this work. This is because the burst radiation should be visible at both second- and third-harmonic ECE frequencies if emission plays the dominant role, while for DIII-D, we rarely observe an ECE burst at the third-harmonic frequency.

However, we must admit that there is also difficulty using the loss-cone negative absorption to generate the microwave burst, as a crowded suprathermal electron distribution (large  $\partial f/\partial v_{\perp}$ ) near the loss-cone boundary is required for the modelled radiation to reach the experimental burst level.

The suprathermal electron population f is assumed to fall as  $\theta^N/\theta_{loss}^N$  in the loss cone in this investigation, where  $\tan(\theta) = v_{\perp}/v_{\parallel}$  and  $\theta_{loss}$  is the loss-cone angle. Here N is the steepness factor that governs how fast the suprathermal population drops in the loss-cone region. Making the suprathermal electron density  $10^{18}$  m<sup>-3</sup>, the loss-cone suprathermal electron distribution is plotted with N = 100 (figure 11*a*) and N = 1000 (figure 11*b*). Their corresponding absorption values are plotted in figure 11(*c*). It can easily be seen that a large N (sharper gradient  $\partial f/\partial v_{\perp}$  at the loss-cone boundary) can significantly increase the negative absorption coefficient. The radiation intensity is amplified by  $e^{-\int \alpha dR}$  at the plasma edge. Then, the distribution with N = 100 amplifies the wave intensity by 5 times, the distribution with N = 300 by 16 times and that with N = 1000 by 54 times. Recalling that  $T_{e,rad} \sim 2$  keV before the microwave enters the plasma edge, thus N > 300 is needed for the microwave intensity to reach the burst level ( $T_{e,rad} > 30$  keV). Such a high  $\partial f/\partial v_{\perp}$  implies that suprathermal electrons generated by the ELM magnetic reconnection are distributed in a confined space near the loss-cone boundary in the velocity domain.

## 7. Conclusion

The tokamak microwave burst during ELMs can be a powerful laboratory platform to study radio burst phenomena from astrophysical magnetic reconnection events. It is thus desired to understand the physical mechanism of the ELM microwave burst in a tokamak. The microwave burst robustly appears and peaks at the second-harmonic ECE frequency near the plasma edge. The transport process of ECE, which involves microwave emission and absorption, is simulated to explain the burst in this research.

In this work, we employ the loss-cone suprathermal maser instability, which is widely applied in astrophysical radio burst physics, in the ECE transport process to explain the burst. The loss-cone distribution is caused by the open stochastic field line due to the magnetic reconnection during ELM and the tokamak magnetic configuration. In the modelling, we assume  $E_{\perp} = \frac{1}{2}mv_{\perp}^2 \sim 6$  keV and  $10^{18}$  m<sup>-3</sup> suprathermal electrons being generated during the ELM reconnection at the plasma edge. A sharp gradient  $\partial f / \partial v_{\perp}$  at the loss-cone boundary can be a source for the maser instability, and is simulated to generate a microwave burst of intensity  $T_{e,rad} \sim 80$  keV, sufficiently strong for the experimental value  $T_{e,rad} > 30$  keV. This research also shows that the emission alone (making the absorption coefficient  $\alpha = 0$ ) cannot be responsible for the burst in DIII-D. If emission were the sole mechanism, a higher energy ( $E_{\perp} \gg 6$  keV) would be needed and the ECE burst should appear at both the second- and third-harmonic frequencies. However, we rarely observe an ECE burst at the third-harmonic frequency in the DIII-D tokamak.

We emphasize that the loss-cone maser instability is only one candidate mechanism for the tokamak ELM ECE burst. We do not claim it explains the full picture of the ELM-induced ECE burst. A sufficiently high distribution gradient  $\partial f/\partial v_{\perp}$  at the loss-cone boundary in the velocity domain is needed to generate a burst of experimentally relevant value. Such a high  $\partial f/\partial v_{\perp}$  implies that suprathermal electrons generated during ELMs are distributed in a confined space in the velocity domain near the loss-cone boundary. Similar kinetics of ELM acceleration of charged particles to a confined space in the velocity domain have also been observed in experiment (Galdon-Quiroga *et al.* 2018) and reproduced in simulations (Rivero-Rodríguez *et al.* 2023) of fast ions. It is of interest to study if electrons can also be accelerated to a confined velocity space during ELMs with a similar mechanism.

#### Acknowledgements

Editor Cary Forest thanks the referees for their advice in evaluating this paper.

## Funding

This material is based upon work supported by the US Department of Energy, Office of Science, Office of Fusion Energy Sciences, using the DIII-D National Fusion Facility, a DOE Office of Science user facility, under Awards DE-FC02-04ER54698, DE-FG02-99ER54531, DE-AC02-09CH11466, DE-SC0023500, DE-SC0023378, DE-FG02-97ER54415 and DE-SC0019003.

### Declaration of interests

The authors report no conflict of interest.

## Disclaimer

This report was prepared as an account of work sponsored by an agency of the United States Government. Neither the United States Government nor any agency thereof, nor any of their employees, makes any warranty, express or implied, or assumes any legal liability or responsibility for the accuracy, completeness, or usefulness of any information, apparatus, product, or process disclosed, or represents that its use would not infringe privately owned rights. Reference herein to any specific commercial product, process, or service by trade name, trademark, manufacturer, or otherwise does not necessarily constitute or imply its endorsement, recommendation, or favouring by the United States Government or any agency thereof. The views and opinions of authors expressed herein do not necessarily state or reflect those of the United States Government or any agency thereof.

#### Data availability

All supporting data are available from the lead author upon reasonable request.

#### REFERENCES

- ASCHWANDEN, M. 1990 The saturation of the electron-cyclotron maser instability and the interpretation of solar millisecond spikes. Astron. Astrophys. 237 (2), 512–523.
- AURASS, H., VRŠNAK, B. & MANN, G. 2002 Shock-excited radio burst from reconnection outflow jet? *Astron. Astrophys.* **384** (1), 273–281.
- AUSTIN, M.E. & LOHR, J. 2003 Electron cyclotron emission radiometer upgrade on the DIII-D tokamak. *Rev. Sci. Instrum.* 74 (3), 1457–1459.
- BALCERAK, E. 2013 New type of radio burst observed in Earth's magnetosphere. *EOS Trans. AGU* 94 (18), 172–172.
- BARADA, K. 2024 A new mm-wave emission diagnostic to probe non-ECE plasma radiation at the DIII-D tokamak. In *High Temperature Plasma Diagnostic Conference 2024*.
- BORNATICI, M., CANO, R., DE BARBIERI, O. & ENGELMANN, F. 1983 Electron cyclotron emission and absorption in fusion plasmas. *Nucl. Fusion* 23 (9), 1153.
- BURATTI, P., BIN, W., CARDINALI, A., CARNEVALE, D., CASTALDO, C., D'ARCANGELO, O., NAPOLI, F., RAVERA, G.L., SELCE, A., PANACCIONE, L., *et al.* 2021 Fast dynamics of radiofrequency emission in FTU plasmas with runaway electrons. *Plasma Phys. Control. Fusion* 63 (9), 095007.
- CHEN, Y., ZHU, Y., YU, J.H., YE, Y., YU, G., LIU, X., DOMIER, C. & LUHMANN, N.C. 2021 Design of microwave broadband CMOS transmitter and receiver circuits for MIR and ECEI plasma diagnostics. *Rev. Sci. Instrum.* **92** (4).
- ERGUN, R.E., CARLSON, C.W., MCFADDEN, J.P., DELORY, G.T., STRANGEWAY, R.J., PRITCHETT, P.L., et al. 2000 Electron-cyclotron maser driven by charged-particle acceleration from magnetic field-aligned electric fields. Astrophys. J. 538 (1), 456.
- ERTL, K., JÜTTNER, B. & ASDEX TEAM. 1985 Relevance of plasma-induced arcs for divertor tokamaks. *Nucl. Fusion* **25** (10), 1413.
- FENSTERMACHER, M.E., ABBATE, J., ABE, S., ABRAMS, T., ADAMS, M., ADAMSON, B., AIBA, N., AKIYAMA, T., ALEYNIKOV, P., et al. 2022 DIII-D research advancing the physics basis for optimizing the tokamak approach to fusion energy. Nucl. Fusion 62 (4), 042024.
- FOGG, A.R., JACKMAN, C.M., WATERS, J.E., BONNIN, X., LAMY, L., CECCONI, B., ISSAUTIER, K., *et al.* 2022 Wind/waves observations of auroral kilometric radiation: automated burst detection and terrestrial solar wind-magnetosphere coupling effects. *J. Geophys. Res.: Space Phys.* **127** (5), e2021JA030209.
- FREETHY, S., SHEVCHENKO, V., HUANG, B. & VANN, R. 2015a Localised microwave bursts during ELMs on MAST. In EPJ Web of Conferences, vol. 87, p. 03008. EDP Sciences.

- FREETHY, S.J., MCCLEMENTS, K.G., CHAPMAN, S.C., DENDY, R.O., LAI, W.N., PAMELA, S.J.P., SHEVCHENKO, V.F., et al. 2015b Electron kinetics inferred from observations of microwave bursts during edge localized modes in the mega-amp spherical tokamak. *Phys. Rev. Lett.* **114** (12), 125004.
- FUCHS, C. & AUSTIN, M.E. 2001 Measurements of edge-localized-mode induced electron cyclotron emission bursts in DIII-D. *Phys. Plasmas* 8 (5), 1594–1599.
- GALDON-QUIROGA, J., GARCIA-MUNOZ, M., MCCLEMENTS, K.G., NOCENTE, M., HOELZL, M., JACOBSEN, A.S., ORAIN, F., RIVERO-RODRIGUEZ, J.F., SALEWSKI, M., SANCHIS-SANCHEZ, L., et al. 2018 Beam-ion acceleration during edge localized modes in the ASDEX upgrade tokamak. *Phys. Rev. Lett.* **121** (2), 025002.
- HEWITT, R.G., MELROSE, D.B. & RÖNNMARK, K.G. 1982 The loss-cone driven electron-cyclotron maser. Austral. J. Phys. 35 (4), 447–472.
- JANOS, A., HASTIE, J., MCGUIRE, K. & FREDRICKSON, E. 1996 Bursts of electron cyclotron emission during ELMs and high disruptions in TFTR. *Plasma Phys. Control. Fusion* 38 (8), 1373.
- KHABANOV, F., HONG, R., DIAMOND, P.H., TYNAN, G.R., YAN, Z., MCKEE, G.R., CHRYSTAL, C., SCOTTI, F., YU, G., ZAMPERINI, S.A., *et al.* 2024 Density fluctuation statistics and turbulence spreading at the edge of L-mode plasmas. *Nucl. Fusion*.
- KIM, S., SHOUSHA, R., YANG, S., HU, Q., HAHN, S., JALALVAND, A., PARK, J.K., LOGAN, N.C., NELSON, A.O., *et al.* 2024 Highest fusion performance without harmful edge energy bursts in tokamak. *Nat. Commun.* 15 (1), 3990.
- KIRK, A., COUNSELL, G.F., CUNNINGHAM, G., DOWLING, J., DUNSTAN, M., MEYER, H., PRICE, M., SAARELMA, S., SCANNELL, R., WALSH, M., et al. 2007 Evolution of the pedestal on MAST and the implications for ELM power loadings. *Plasma Phys. Control. Fusion* 49 (8), 1259.
- KURZAN, B. & STEUER, K.H. 1997 Runaway electrons in a tokamak: a free-electron maser. *Phys. Rev.* E **55** (4), 4608.
- LAI, W.N., CHAPMAN, S.C. & DENDY, R.O. 2013 Self-consistent nonlinear kinetic simulations of the anomalous Doppler instability of suprathermal electrons in plasmas. *Phys. Plasmas* **20** (10).
- LAI, W.N., CHAPMAN, S.C. & DENDY, R.O. 2015 Velocity space evolution of a minority energetic electron population undergoing the anomalous Doppler instability. *Phys. Plasmas* **22** (11).
- LEE, M.U., JI, J.Y. & YUN, G.S. 2020 Cold-hot coupled waves in a flowing magnetized plasma. *Nucl. Fusion* **60** (12), 126036.
- LEE, M.U., YUN, G.S. & JI, J.Y. 2022 Dispersion relation and instability for an anisotropic nonuniform flowing plasma. *Plasma Phys. Control. Fusion* 64 (12), 125003.
- LI, E., AUSTIN, M.E., WHITE, R.B. & TAYLOR, G. 2017 The build-up of energetic electrons triggering electron cyclotron emission bursts due to a magnetohydrodynamic mode at the edge of tokamaks. *Phys. Plasmas* 24 (9).
- LI, E., ZHAO, H., LIU, X., ZHOU, T., CAO, Q., TI, A., LIU, Y. & HU, L. 2019 Modeling and measurement of the electron cyclotron emission bursts during edge-localized modes in the EAST tokamak. *Fusion Sci. Technol.* **75** (1), 67–74.
- LI, X., CHEN, P. J., CHEN, Y., HU, R., LIN, C. C., YANG ,C. H., YU, H., QIU, S., DOMIER, C. & YU, G. 2024*a* GaN-based W-band receiver chip development for fusion plasma diagnostics. *Journal of Instrumentation* **19**, P06046.
- LI, X.L., ZHU, Y.L., YU, G.Y., CAO, J.H., XU, G.S. & LUHMANN, N.C. 2021 High level of integration of front-end imaging optics system for electron cyclotron emission imaging diagnostics on the DIII-D tokamak. *Fusion Engng Des.* **172**, 112915.
- LI ,Z., CHEN ,X., DIAMOND, P. H., XU, X., QIN, X., WANG ,H., SCOTTI, F., HONG, R., YU, G., YAN, Z., *et al.* 2024*b* How turbulence spreading improves power handling in quiescent high confinement fusion plasmas. *Communication Physics* **7** (1), 96.
- LI, Z., CHEN, X., MUSCATELLO, C.M., BURRELL, K.H., XU, X., ZHU, B., HONG, R., OSBORNE, T.H., GRIERSON, B.A., RHODES, T.L., *et al.* 2022 Numerical modeling of pedestal stability and broadband turbulence of wide-pedestal QH-mode plasmas on DIII-D. *Nucl. Fusion* 62 (7), 076033.
- LYUBARSKY, Y. 2020 Fast radio bursts from reconnection in a magnetar magnetosphere. *Astrophys. J.* **897** (1), 1.

- MCCLEMENTS, K.G. 2019 Reconnection and fast particle production in tokamak and solar plasmas. *Adv. Space Res.* **63** (4), 1443–1452.
- MCCLEMENTS, K.G., ALLEN, J.O., CHAPMAN, S.C., DENDY, R.O., IRVINE, S.W.A., MARSHALL, O., ROBB, D., TURNYANSKIY, M., et al. 2017 Particle acceleration during merging-compression plasma start-up in the Mega Amp Spherical Tokamak. *Plasma Phys. Control. Fusion* 60 (2), 025013.
- MELROSE, D.B., HEWITT, R.G. & DULK, G.A. 1984 Electron-cyclotron maser emission: relative growth and damping rates for different modes and harmonics. J. Geophys. Res. Space Phys. 89 (A2), 897–904.
- MENEGHINI, O., SMITH, S.P., LAO, L.L., IZACARD, O., REN, Q., PARK, J.M., CANDY, J., WANG, Z., LUNA, C.J., IZZO, V.A., et al. 2015 Integrated modeling applications for tokamak experiments with OMFIT. Nucl. Fusion 55 (8), 083008.
- OZEKI, T., CHU, M.S., LAO, L.L., TAYLOR, T.S., CHANCE, M.S., KINOSHITA, S. & BURRELL, K.H. 1990 Plasma shaping, edge ballooning stability and ELM behaviour in DIII-D. *Nucl. Fusion* **30** (8), 1425.
- QIU, S., HIMES, L., DOMIER, C., TANG, X., Liu, X., Hu, F., Yu, G., Li, X., Zhu, Y., Luhmann, N.C., et al. 2024 Design of a 140 GHz waveguide notch filter for millimeter-wave receiver module protection in fusion plasma diagnostics. *Rev. Sci. Instrum.* 95, 023503.
- RIVERO-RODRÍGUEZ, J.F., GALDON-QUIROGA, J., DOMÍNGUEZ-PALACIOS, J., GARCIA-MUNOZ, M., GARCIA-VALLEJO, D., GONZALEZ-MARTIN, J., MCCLEMENTS, K.G., SANCHÍS, L., et al. 2023 Transport and acceleration mechanism of fast ions during edge localized modes in ASDEX Upgrade. Nucl. Fusion 63 (8), 086028.
- ROZHDESTVENSKY, V.V., LASHKUL, S.I., DYACHENKO, V.V., KHILKEVITCH, E.M., KRIKUNOV, S.V., ESIPOV, L.A., ALTUKHOV, A.B., KOUPRIENKO, D.V., STEPANOV, A.Y., SHEVELEV, A.E., *et al.* 2015 Nonthermal microwave emission features under the plasma ohmic heating and low-hybrid current drive in the FT-2 tokamak. *Energy Environ. Engng* 3 (3), 42–49.
- SHARMA, R.R. & VLAHOS, L. 1984 Comparative study of the loss cone-driven instabilities in the low solar corona. Astrophys. J. 280, 405–415.
- SNYDER, P.B., WILSON, H.R., FERRON, J.R., LAO, L.L., LEONARD, A.W., OSBORNE, T.H., TURNBULL, A.D., MOSSESSIAN, D., MURAKAMI, M., et al. 2002 Edge localized modes and the pedestal: a model based on coupled peeling–ballooning modes. *Phys. Plasmas* 9 (5), 2037–2043.
- TAIMOURZADEH, S., BASS, E.M., CHEN, Y., COLLINS, C., GORELENKOV, N.N., KÖNIES, A., LU, Z.X., SPONG, D.A., TODO, Y., AUSTIN, M.E., *et al.* 2019 Verification and validation of integrated simulation of energetic particles in fusion plasmas. *Nucl. Fusion* 59 (6), 066006.
- TAYLOR, G. & MANSFIELD, D.K. 1998 Intense millimetre wave bursts from plasmas well conditioned with lithium in the tokamak fusion test reactor. *Nucl. Fusion* **38** (12), 1819.
- TEO, N.Q.X., HALL-CHEN, V.H., BARADA, K., NG, R.J.H., GU, L., YEOH, A.K., PRATT, Q.T., GARBET, X., et al. 2024 Using convolutional neural networks to detect edge localized modes in DIII-D from doppler backscattering measurements. Preprint, arXiv:2406.01464.
- TREUMANN, R.A. 2006 The electron–cyclotron maser for astrophysical application. *Astron. Astrophys. Rev.* **13**, 229–315.
- TREUMANN, R.A. & BAUMJOHANN, W. 2017 Electron cyclotron maser instability (ECMI) in strong magnetic guide field reconnection. In *Annales Geophysicae*, vol. 35, no. 4, pp. 999–1013. Copernicus Publications.
- VAN ZEELAND, M.A., BASS, E., DU, X.D., HEIDBRINK, W.W., CHRYSTAL, C., CROCKER, C., DEGRANDCHAMP, G., HASKEY, S., LIU, D., GONZALEZ-MARTIN, J., et al. 2024 Isotope impact on Alfvén eigenmodes and fast ion transport in DIII-D. Nucl. Fusion 64, 056033.
- WU, C.S. 1985 Kinetic cyclotron and synchrotron maser instabilities: radio emission processes by direct amplification of radiation. Space Sci. Rev. 41 (3), 215–298.
- XIE, R., AUSTIN, M.E., GENTLE, K. & PETTY, C.C. 2024 Investigation of core transport changes in DIII-D discharges with off-axis T e profile peaks. *Plasma Phys. Control. Fusion* 66 (3), 035013.
- XIE, X.L., ZHOU, J., ZHU, Y., PAN, X.M., ZHOU, H., YU, G., LUHMANN, N.C., JR., ZHUANG, G., et al. 2020 Quasi-optical electron cyclotron emission imaging diagnostic advancements on the J-TEXT tokamak. Fusion Engng Des. 155, 111636.
- YANG, Q., et al. 2018 Combined Langmuir-magnetic probe measurements of type-I ELMy filaments in the EAST tokamak. Plasma Sci. Technol. 20 (6), 065101.

- YOO, M.G., WANG, W.X., STARTSEV, E., MA, C.H., ETHIER, S., CHEN, J. & TANG, X.Z. 2021 Collisionless plasma transport mechanisms in stochastic open magnetic field lines in tokamaks. *Nucl. Fusion* 61 (12), 126036.
- YOO, M.G., WANG, W.X., STARTSEV, E., MA, C.H., ETHIER, S., CHEN, J. & TANG, X.Z. 2022 The 3D magnetic topology and plasma dynamics in open stochastic magnetic field lines. *Phys. Plasmas* 29 (7), 072502.
- YU, G., KRAMER, G.J., ZHU, Y., LI, X., WANG, Y., DIALLO, A., REN, Y., YU, J.H., CHEN, Y., LIU, X., et al. 2021a Noise suppression for MHD characterization with electron cyclotron emission imaging 1D technique. Plasma Phys. Control. Fusion 63 (5), 055001.
- YU, G, LI, Z., KRAMER, G, SCOTTI, F., NELSON, A. O., DIALLO, A., LASNIER, C., AUSTIN, M. E., QIN, X., CHEN, Y., ZHENG, Y., *et al.* 2023 Understanding the negative triangularity ELM trigger and ELM free state on DIII-D with ECE-imaging. *Physics of Plasmas* 30 (6), 1408. https://doi.org/10.1063/5.0144711
- YU, G., NAZIKIAN, R., ZHU, Y., ZHENG, Y., KRAMER, G., DIALLO, A., LI, Z., CHEN, X., ERNST, D., ZHENG, Y., et al. 2022a ECEI characterization of pedestal fluctuations in quiescent H-mode plasmas in DIII-D. Plasma Phys. Control. Fusion 64 (9), 095014.
- YU, G., ZHU, Y., AUSTIN, M., CHEN, Y., CAO, J., DIALLO, A., KRAMER, G., LI, Z., LI, X., LIU, X., *et al.* 2022b Diagnosing the pedestal magnetic field and magnetohydrodynamics radial structure with pedestal–scrape of layer electron cyclotron emission radiation inversion in H-mode plasma. *Rev. Sci. Instrum.* 93 (10).
- YU, G., ZHU, Y., KRAMER, G., AUSTIN, M., DENK, S., YOO, M.G., LI, X., ZHAO, B., XIE, R., LI, Z., *et al.* 2024 Modeling the electron cyclotron emission radiation signature from suprathermal electrons in a tokamak. *Rev. Sci. Instrum.* 95 (7), 073505.
- YU, G., ZHU, Y., WANG, Y., MENEGHINI, O., SMITH, S.P., ZOU, Y., LUO, C., CAO, J., TOBIAS, B., DIALLO, A., *et al.* 2021*b* Integrated package of electron cyclotron emission imaging data processing and forward modeling in OMFIT. *Rev. Sci. Instrum.* **92** (3).
- YU, X., SHI, Z.B., JIANG, M., YU, G.Y., ZHU, Y.L., YANG, Z.C., CHEN, W., ZHU, Y.R., FANG, K.R., TONG, R.H., *et al.* 2022*c* Analysis of synthetic electron cyclotron emission from the high field side of HL-2M tokamak plasmas. *Rev. Sci. Instrum.* **93** (8).
- ZHENG, Y., YU, G.Y., CHEN, J., CHEN, Y., ZHU, Y.L., DOMIER, C.W., BROWER, D.L., et al. 2022 System-on-chip integrated circuit technology applications on the DIII-D tokamak for multi-field measurements. J. Instrum. 17 (1), C01013.
- ZHU, Y., CHEN, Y., YU, J.H., DOMIER, C., YU, G., LIU, X., KRAMER, G., REN, Y., DIALLO, A., LUHMANN, N.C., et al. 2022 System-on-chip approach microwave imaging reflectometer on DIII-D tokamak. *Rev. Sci. Instrum.* 93 (11), 113509.
- ZHU, Y., YE, Y., YU, J.H., TOBIAS, B., PHAM, A.V., WANG, Y., LUO, C., DOMIER, C.W., KRAMER, G., REN, Y., *et al.* 2018 Liquid crystal polymer receiver modules for electron cyclotron emission imaging on the DIII-D tokamak. *Rev. Sci. Instrum.* 89 (10).
- ZHU, Y., YU, J.H., YU, G., YE, Y., CHEN, Y., TOBIAS, B., DIALLO, A., KRAMER, G., REN, Y., TANG, W., et al. 2021 System-on-chip upgrade of millimeter-wave imaging diagnostics for fusion plasma. *Rev. Sci. Instrum.* 92 (5).
- ZHU, Y., YU, J.H., YU, G., YE, Y., TOBIAS, B., DIALLO, A., KRAMER, G., REN, Y., DOMIER, C.W., LI, X., et al. 2020 W-band system-on-chip electron cyclotron emission imaging system on DIII-D. *Rev. Sci. Instrum.* 91 (9).