cambridge.org/psm

Original Article

Cite this article: Naifeh JA *et al* (2024). Undetected suicide attempts among U.S. soldiers: results from the Army Study to Assess Risk and Resilience in Servicemembers (Army STARRS). *Psychological Medicine* **54**, 2947–2955. https://doi.org/10.1017/ S0033291724001028

Received: 3 November 2023 Revised: 14 March 2024 Accepted: 10 April 2024 First published online: 25 September 2024

Keywords:

suicide attempt; military; self-report; diagnosis; medical records

Corresponding author:

Robert J. Ursano; Email: robert.ursano@usuhs.edu

© Uniformed Services University of the Health Sciences, US Department of Defense, Henry M. Jackson Foundation for the Advancement of Military Medicine, Inc., Harvard University, and University of California San Diego, 2024. To the extent this is a work of the US Government, it is not subject to copyright protection within the United States. Published by Cambridge University Press



Undetected suicide attempts among U.S. soldiers: results from the Army Study to Assess Risk and Resilience in Servicemembers (Army STARRS)

James A. Naifeh^{1,2}, Robert J. Ursano¹, Rochel Shor^{1,2}, Holly B. Herberman Mash^{1,2}, Pablo A. Aliaga^{1,2}, Carol S. Fullerton¹, Matthew K. Nock³, Tzu-Cheg Kao⁴, Nancy A. Sampson⁵, Ronald C. Kessler⁵ and Murray B. Stein^{6,7,8}

¹Center for the Study of Traumatic Stress, Department of Psychiatry, Uniformed Services University of the Health Sciences, Bethesda, MD, USA; ²Henry M. Jackson Foundation for the Advancement of Military Medicine, Inc., Bethesda, MD, USA; ³Department of Psychology, Harvard University, Cambridge, MA, USA; ⁴Department of Preventive Medicine and Biostatistics, Uniformed Services University of the Health Sciences, Bethesda, MD, USA; ⁵Department of Health Care Policy, Harvard Medical School, Boston, MA, USA; ⁶Department of Psychiatry, University of California San Diego, La Jolla, CA, USA; ⁷Herbert Wertheim School of Public Health, University of California San Diego, La Jolla, CA, USA and ⁸VA San Diego Healthcare System, San Diego, CA, USA

Abstract

Background. While previous studies have reported high rates of documented suicide attempts (SAs) in the U.S. Army, the extent to which soldiers make SAs that are not identified in the healthcare system is unknown. Understanding undetected suicidal behavior is important in broadening prevention and intervention efforts.

Methods. Representative survey of U.S. Regular Army enlisted soldiers (n = 24475). Reported SAs during service were compared with SAs documented in administrative medical records. Logistic regression analyses examined sociodemographic characteristics differentiating soldiers with an undetected SA v. documented SA. Among those with an undetected SA, chi-square tests examined characteristics associated with receiving a mental health diagnosis (MH-Dx) prior to SA. Discrete-time survival analysis estimated risk of undetected SA by time in service. **Results.** Prevalence of undetected SA (unweighted n = 259) was 1.3%. Annual incidence was 255.6 per 100 000 soldiers, suggesting one in three SAs are undetected. In multivariable analysis, rank \ge E5 (OR = 3.1[95%CI 1.6–5.7]) was associated with increased odds of undetected SA (Rao-Scott $\chi_1^2 = 6.1$, p = .01). Over one-fifth of undetected SAs resulted in at least moderate injury. Risk of undetected SA was greater during the first four years of service.

estimates based on documented attempts. A sizable minority of undetected SAs result in significant injury. Soldiers reporting an undetected SA tend to be higher ranking than those with documented SAs. Undetected SAs require additional approaches to identifying individuals at risk.

Rates of suicide mortality (Griffin et al., 2020; Psychological Health Center of Excellence, 2021) and non-fatal suicide attempts (SAs) (Ursano et al., 2015a) among U.S. Army soldiers increased significantly during the wars in Iraq and Afghanistan and remain elevated. Detecting suicidal behavior is fundamental to treatment, prevention, resource allocation, and mental health care program planning. Military clinicians, program planners, and leaders rely on multiple mechanisms to identify suicide-related outcomes, including medical records (Centers for Disease Control & Prevention, 2013, 2019; Hedegaard et al., 2018), and the Department of Defense Suicide Event Report (DoDSER) (Gahm et al., 2012). However, there are several factors that determine whether SAs are identified, including willingness to report them to clinicians, partners, peers, supervisors, and leaders (Schafer et al., 2022; Sheehan et al., 2019; Zuromski et al., 2019). The extent to which soldiers are making SAs that are not identified in the healthcare system is unknown. To our knowledge, no existing research has examined the prevalence or correlates of undetected SAs within the Army population. In fact, few studies, military or civilian, have the capability to do so. Undetected SAs are not directly addressed by current theories of suicidal behavior (Selby, Joiner, & Ribeiro, 2014), yet they are important in all healthcare populations. The Army Study to Assess Risk and Resilience in Servicemembers (Army STARRS) (Ursano et al., 2014) provides an opportunity to develop



initial estimates of the size of this complex issue within the U.S. Army healthcare system. In doing so, it may encourage other healthcare systems to begin examining undetected SAs within their own patient populations, and it may also encourage consideration of these events in theories of suicidal behavior. Understanding the scope and impact of undetected SAs is necessary to better predict suicide risk and create opportunities for early intervention.

Few studies have addressed the concordance between military SAs reported in the context of survey research and SAs documented in medical data. This is meaningful, as barriers to behavioral healthcare utilization, and therefore identification in the healthcare system, have been found to vary based on sociodemographic characteristics such as race and gender (Wong et al., 2021), and service-level characteristics such as rank (Ho, Burchett, Osborn, Smith, & Schechter, 2019). Certain vulnerable populations may be disproportionately impacted by barriers to disclosing SAs to healthcare providers. Thus, research is needed to understand how often SAs go undetected and who is most likely to make an undetected SA.

Army STARRS provides a unique opportunity to examine undetected SAs using a large, representative survey in which soldiers' self-reported questionnaire responses are linked to their Army and Department of Defense (DoD) administrative medical records. Given that nearly all medical care for soldiers is captured in their Army/DoD administrative records (unlike many other populations), soldiers who report an in-service SA but have no administrative medical documentation of an attempt can be classified as having an undetected SA. The current study used this novel combination of survey and administrative medical data to (a) estimate the prevalence and incidence of undetected SAs during Army service, (b) examine sociodemographic characteristics associated with having an undetected SA, and (c) identify characteristics of undetected SAs, including when they occur during service and the severity of SA-related injuries.

Method

Participants

The consolidated All-Army Survey (AAS) includes data collected from three Army STARRS survey components, which together are representative of non-deployed soldiers, soon-to-deploy soldiers, and deployed soldiers (in-theater at the time of the survey). In each survey component, respondents providing written informed consent were asked to complete a self-administered questionnaire (SAQ) and consent to linkage of their survey responses and Army/DoD administrative records. The largest component was a representative survey of non-deployed soldiers who were not in Initial Military Training. It was carried out in 2011-2012 and contributed 17 462 respondents to the consolidated AAS (95.0% survey consent rate; 97.3% survey completion rate among consenters; 63.1% administrative data linkage consent rate among survey completers). The second component, a survey of deployed soldiers transiting through Kuwait in 2013 for their mid-deployment leave from Afghanistan, contributed 3987 respondents to the consolidated AAS (80.9% survey consent rate; 86.5% survey completion rate among consenters; 55.6% administrative data linkage consent rate among survey completers). The third survey consisted of soldiers from three Brigade Combat Teams preparing to deploy to Afghanistan in 2013 and contributed 8558 respondents to the consolidated AAS (98.7%

survey consent rate; 99.2% survey completion rate among consenters; 90.9% administrative data linkage consent rate among survey completers). The survey-linked administrative data were used to create person-month records by coding each month of a soldier's career separately for each administrative variable and allowing values to change over time (Singer & Willett, 2003; Willett & Singer, 1993).

Data from each survey were doubly-weighted to adjust for differences in responses from soldiers who did v. did not consent to administrative data linkage, and for inconsistencies between those consenting soldiers and the target population. Specifically, we obtained de-identified administrative data for the entire Army and for survey respondents who agreed to administrative data linkage, allowing two weights to be created to adjust for nonresponse bias (i.e. discrepancies between the analytic sample and target population). Each weight was constructed based on an iterative process of stepwise logistic regression analysis designed to arrive at a stable weighting solution. Weight 1 (W1) adjusted for discrepancies between survey completers with v. without administrative record linkage based on a prediction equation that used SAQ responses (e.g. items assessing mental disorders, suicidal thoughts and behaviors, head injuries, exposure to combat and other stressful events, etc.) as predictors: W1 = 1/p1, where p1 is the probability of consenting to administrative data linkage. Weight 2 (W2) adjusted for discrepancies between weighted (W1) survey completers with record linkage and the target population based on a prediction equation that used a small set of administrative variables as predictors (e.g. age, sex, rank): W2 = 1/p2, where p2 is the probability of survey completion. These doubly-weighted (W1 × W2) data were used in all of the current study's analyses. Additional details regarding the methods used for data collection and weighting are available elsewhere (Heeringa et al., 2013; Kessler et al., 2013). Consent and data collection procedures were approved by the Human Subjects Committees of the Uniformed Services University of the Health Sciences, the University of Michigan Institute for Social Research, and all other collaborating organizations. In the current study, we focus on the 24 475 Regular Army enlisted respondents who agreed to have their survey data linked to their Army administrative data and had non-missing survey dates.

Measures

Documented SA

Administratively documented non-fatal SAs were identified using: DoDSER (Gahm et al., 2012) records; and codes from ICD-9-CM (E950-E958; indicating self-inflicted poisoning/injury with suicidal intent) (Centers for Disease Control & Prevention, 2013) and ICD-10-CM (X71-X83, indicating intentional self-harm; and T36-T65 and T71, where the 5th or 6th character indicates intentional self-harm; and T14.91, indicating SA, not otherwise specified) (Centers for Disease Control and Prevention, 2019; Hedegaard et al., 2018) in data systems capturing healthcare encounter information from military and civilian treatment facilities, combat operations, and aeromedical evacuations (online Supplementary Table S1).

Undetected SA

Soldiers who reported an in-service SA but did not have a documented attempt (as defined above) prior to the survey were classified as having an undetected SA. Self-reported SAs were assessed via SAQ using a modified version of the Columbia-Suicide Severity Rating Scale (C-SSRS) (Posner et al., 2011). Respondents were first asked about lifetime occurrence of suicidal ideation using two questions (*Did you ever wish you were dead or would go to sleep and never wake up*? or *Did you ever in your life have thoughts of killing yourself*?). Those who endorsed SI were administered additional suicide assessment questions, including lifetime occurrence of SA (e.g. *Did you ever make a suicide attempt; that is, purposefully hurt yourself with at least some intention to die*?). Soldiers who endorsed a lifetime history of SA were asked to provide the ages at which their first and most recent SAs occurred. We identified individuals with an in-service SA by comparing the reported ages of first and most recent SA with their age at Army accession. We then identified which of the respondents reporting an in-service SA did not have a documented SA between their date of accession and their survey date.

To estimate the month of service in which an undetected SA occurred during a soldier's Army career, we calculated the difference between the respondent's date of accession and the date of their undetected attempt. The date of undetected SA was estimated by first taking either the reported age at first attempt (for those whose first or only SA occurred during service) or age at most recent attempt (for those with SAs before and during service). Then, given that the specific timing of the attempt during the reported age was unknown, we selected the mid-point of that year of life by adding 6 months to the month of birth. We then identified which month of service the soldier was in at the time of the undetected SA.

Severity of SA

The SAQ assessed the severity of SA-related injuries using a modified version of the C-SSRS (Posner et al., 2011). Respondents were asked about the severity of their most serious injuries received from a SA (What were the most serious injuries you ever received from a suicide attempt?). Response options included the following: (1) No injury or very minor injury (e.g. surface scratches, mild nausea), (2) Minor injury (e.g. sprain, first degree burns, flesh wound), (3) Moderate injury not requiring overnight hospitalization (e.g. broken bones, second degree burns, stitches, bullet lodged in arm or leg), (4) Moderate injury requiring overnight hospitalization (e.g. major fracture, third degree burns, coma, bullet lodged in abdomen or chest, minor surgery), and (5) Severe injuries requiring treatment in an intensive care unit to save life (e.g. major fracture of skull or spine, severe burns, coma requiring respirator, bullet in head, major surgery).

Sociodemographic characteristics

Sociodemographic characteristics were identified through either self-report on the SAQ (gender, age, race/ethnicity, education, marital status) or administrative personnel records (rank).

Mental health diagnosis

Administrative medical records were used to create an indicator variable for mental health diagnosis (MH-Dx) during Army service based on ICD-9-CM and ICD-10-CM mental health diagnostic codes, excluding mental health-related V-codes and Z-codes (online Supplementary Table S2).

Data analysis

Analyses were conducted using SAS version 9.4 (SAS Institute Inc., 2013). First, we estimated the prevalence rate for undetected SA during Army service. Annual incidence was calculated based

on the weighted number of soldiers with an undetected SA and the total number of at-risk person-months represented by the weighted sample (i.e. the total number of person-months between the start of service and the survey date). Logistic regression analyses examined the univariable and multivariable association of each sociodemographic characteristic with undetected SA. Logistic regression coefficients and confidence limits were exponentiated to obtain estimated odds ratios (OR) and 95% confidence intervals (95% CI). Standard errors were estimated using the Taylor series method (Wolter, 1985) to adjust for the weighting and clustering of survey data. Significance tests in the logistic regression analyses were made using *F*-tests adjusted for design effects using the Taylor series method. Statistical significance was evaluated using two-sided design-based tests and p < 0.05 significance level.

A series of Rao-Scott chi-square tests examined whether gender or SA-related injury severity differed among soldiers who did v. did not receive a MH-Dx prior to their undetected SA. In addition, a discrete-time survival model (Singer & Willett, 2003; Willett & Singer, 1993) was used to estimate risk of undetected SA (per 100 000 person-years) as a function of time in-service. Poisson regression was then used to examine whether risk of undetected SA differed by year of service.

Results

Sample characteristics

The weighted sample of enlisted survey respondents was mostly male (87.1%), White Non-Hispanic (56.4%), younger than 30-years-old (65.4%), more than high school-educated (58.0%), married (55.8%), and E1-E4 rank (56.5%) (Table 1). Lifetime SA was reported by 3.3% of respondents, of whom 53.2% were estimated to have made at least one SA during service. Among those reporting an in-service SA, n = 259 (unweighted) did not have a documented SA in their administrative medical records prior to the survey and therefore were classified as having an undetected SA (2.8% of whom had a documented SA after the survey). Soldiers with an undetected SA were mostly male (82.8%), White Non-Hispanic (59.6%), younger than 30-years-old (54.5%), more than high school-educated (50.5%), married (68.7%), and E5-E9 rank (51.5%). The 0.7% (unweighted *n* = 159) of respondents with a documented SA prior to the survey were mostly male (65.3%), White Non-Hispanic (52.5%), younger than 30-years-old (73.2%), more than high school-educated (52.1%), married (54.6%), and E1-E4 rank (74.1%) (Table 1).

Prevalence and incidence rate of undetected SA

The estimated prevalence of having an undetected SA during service was 1.3% of soldiers at the time of the survey. Based on the weighted number of soldiers with an undetected SA (N = 7049.7) and the total number of at-risk person-months represented by weighted the sample ($N = 33\ 003\ 194$ person-months), the estimated annual incidence rate of undetected SA prior to the survey was 255.6 per 100\ 000 person-years.

Soldier characteristics that differentiate undetected SAs from documented SAs

In univariable analyses, gender, race/ethnicity, age, marital status, and rank significantly differentiated soldiers with an undetected

	Undetected suicide attempt cases (n = 259) ^a		Documented suicide attempt cases $(n = 159)^{b}$		Total enlisted sample (<i>n</i> = 24 475)	
	Unweighted, <i>n</i>	Weighted, %	Unweighted, <i>n</i>	Weighted, %	Unweighted, <i>n</i>	Weighted, %
Gender						
Male	215	82.8	118	65.3	22 101	87.1
Female	44	17.2	41	34.7	2374	12.9
Race/ethnicity						
White Non-Hispanic	154	59.6	82	52.5	14 607	56.4
Black	25	8.5	28	23.8	3468	16.7
Hispanic	47	21.0	29	15.7	3959	16.4
Other	33	10.9	20	8.1	2441	10.5
Age						
≤ 24 years	82	25.6	62	35.7	11 178	39.1
25–29 years	78	28.9	44	37.5	6339	26.3
30–34 years	56	24.7	36	15.9	3511	16.1
≥ 35 years	43	20.8	17	10.8	3447	18.5
Education ^c						
< High school	23	10.2	16	11.8	1764	6.9
High school	108	39.2	57	36.1	9707	35.1
> High school	128	50.5	86	52.1	13 004	58.0
Marital status						
Not married	100	31.3	63	45.5	10 923	44.2
Married	159	68.7	96	54.6	13 552	55.8
Rank						
E1 - E4	130	48.5	103	74.1	14 679	56.5
E5 – E9	129	51.5	56	25.9	9346	43.5

Table 1. Distribution of sociodemographic characteristics among Regular Army enlisted soldiers from the Army STARRS consolidated All Army Study

^aUndetected suicide attempt cases are survey respondents who self-reported an in-service suicide attempt but had no documentation of an attempt in their Army/DoD administrative medical records prior to the survey.

^bDocumented suicide attempt cases are survey respondents who had a suicide attempt documented in their Army/DoD administrative medical records prior to the survey. ^c< High school = General Educational Development credential (GED) or equivalent; High school = high school diploma; >High school = some post-high school education but no certificate or degree, post-high school technical school certificate or degree, 2-year college Associate Degree, or 4-year college degree.

SA from those with a documented SA. Odds of undetected SA were higher among those who were male, older, married, and higher ranking, and lower among those identifying as Black (v. White non-Hispanic). When all sociodemographic variables were examined simultaneously in the same model, only Army rank remained significant, with higher odds of undetected SA among soldiers with an enlisted rank \geq E5 (OR = 3.1[95%CI 1.6–5.7]) (Table 2).

Severity of injury following undetected SA

More than one-fifth (22.8%) of soldiers with an undetected SA reported attempt-related injuries of moderate severity or greater, including 6.4% who reported injuries that resulted in hospitalization, whereas 76.1% reported minor or no injury (Table 3). This pattern of results was confirmed in the subset of respondents with a single lifetime undetected SA that occured during service (online Supplementary Table S3).

MH-Dx prior to undetected SA

Among soldiers with an undetected SA, 71.1% had received a MH-Dx prior to the date of their undetected attempt and were therefore identified in the mental healthcare system (nearly all [92.9%] received a MH-Dx at some point before or after the survey). Females were significantly more likely than males to have received a MH-Dx prior to their undetected SA (79.4% *v*. 62.1%; Rao-Scott $\chi_1^2 = 6.1$, p = 0.01) (Fig. 1). Severity of SA-related injury did not differ for those with *v*. without a MH-Dx prior to their undetected SA.

Risk of undetected SA by time in-service

A discrete-time survival model was used to estimate risk of a retrospectively reported, undetected SA by time since entering Army service. Given small N's, monthly risk estimates were averaged to create yearly estimates (per 100 000 soldiers) (Fig. 2). Poisson regression indicated that risk of undetected SA differed

Psychological Medicine

	Univaria	ble	Multivaria	Multivariable ^b	
Characteristics	OR	(95% CI)	OR	(95% CI)	
Gender					
Male	2.6*	(1.3–5.0)	1.8	(1.0-3.2)	
Female	1.0	-	1.0	-	
F _{1, 64}	7.9* (<i>p</i> = 0.007)		3.5 (<i>p</i> = 0.07)		
Race/ethnicity					
White non-Hispanic	1.0	-	1.0	-	
Black	0.3*	(0.1–0.8)	0.3*	(0.1–0.8)	
Hispanic	1.2	(0.6–2.4)	1.0	(0.4–2.2)	
Other	1.2	(0.5–2.6)	1.2	(0.5–3.1)	
F _{3, 62}	3.8* (<i>p</i> = 0.014)		2.5 (<i>p</i> = 0.07)		
Age					
≼24 years	1.0	-	1.0	-	
25–29 years	1.1	(0.5–2.2)	0.8	(0.3–1.8)	
30–34 years	2.2*	(1.2–4.0)	1.2	(0.5–2.7)	
≥35 years	2.7*	(1.1–6.6)	1.2	(0.4–3.5)	
F _{3, 62}	4.4* (<i>p</i> = 0.007)		0.6 (<i>p</i> = 0.64)		
Education ^c					
<high school<="" td=""><td>1.0</td><td>-</td><td>1.0</td><td>-</td></high>	1.0	-	1.0	-	
High school	1.3	(0.4–3.6)	1.0	(0.3-3.1)	
>High school	1.1	(0.3–3.6)	0.6	(0.2–1.8)	
F _{2, 63}	0.2 (<i>p</i> = 0.84)		1.4 (<i>p</i> = 0.25)		
Marital status					
Not married	1.0	-	1.0	-	
Married	1.8*	(1.1–3.2)	1.2	(0.6–2.3)	
F _{1, 64}	4.9* (<i>p</i> = 0.030)		0.3 (<i>p</i> = 0.58)		
Rank					
E1 – E4	1.0	-	1.0	-	
E5 – E9	3.0*	(1.8–5.0)	3.1*	(1.6-5.7)	
F _{1, 64}	19.7* (<i>p</i> < 0.001)		12.8* (<i>p</i> =0.001)		

^aThe Regular Army enlisted soldiers considered here (unweighted *n* = 677) are survey respondents from the Army STARRS consolidated All Army Study who reported an in-service suicide attempt on the self-administered questionnaire and/or had an administratively documented suicide attempt prior to the survey date.

^bLogistic regression model includes all sociodemographic variables (gender, race/ethnicity, education, marital status, and rank).

^C< High school = General Educational Development credential (GED) or equivalent; High school = high school diploma; >High school = some post-high school education but no certificate or degree, post-high school technical school certificate or degree, 2-year college Associate Degree, or 4-year college degree.

*p < 0.05.

by year of service ($\chi_4^2 = 423.4$, p < 0.0001). Risk was higher in the first four years of service, peaking at 420 per 100 000 soldiers, and lower for those in their fifth year and beyond (average yearly risk = 262 per 100 000 soldiers).

Discussion

There are groups of people at risk for suicidal behavior who are particularly difficult to identify. One such group is composed of people who never receive a MH-Dx, and therefore are not identified in the mental healthcare system, prior to their SA (Simonetti et al., 2020; Ursano et al., 2018). Another group is people who make undetected SAs, including SAs that were never documented in administrative medical records. Historically, undetected SAs have been challenging to study, especially in the context of representative population survey research, which rarely includes linkage to medical data. Capturing and accurately estimating rates of undetected SAs in military populations has its own set of challenges, including early attrition among service members with mental health problems (Hoge, Auchterlonie, & Milliken, 2006; Ireland, Kress, & Frost, 2012). Addressing those challenges will ultimately require intensive longitudinal survey research specifically designed to assess the incidence, characteristics, risk factors, and consequences of undetected SAs. The current study

Table 3. Severity of suicide attempt-related injury among Regular Army enlisted
soldiers with an undetected suicide attempt

		Soldiers with an undetected suicide attempt (<i>n</i> = 259)	
Severity of suicide attempt-related injury ^b	Unweighted <i>n</i>	Weighted %	
No injury or very minor injury	164	55.3	
Minor injury	48	20.8	
Moderate injury not requiring hospitalization	31	16.4	
Moderate injury requiring hospitalization	11	6.1	
Severe injuries	2	0.3	
Unknown	3	1.0	

^aThe Regular Army enlisted soldiers considered here (unweighted n = 259) are survey respondents from the Army STARRS consolidated All Army Study with an undetected suicide attempt (i.e. respondents with a self-reported suicide attempt during Army service but no administrative medical documentation of a suicide attempt).

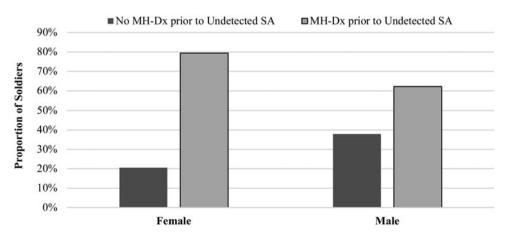
^bRespondents indicated the severity of their most serious injuries received from a SA. Response options included the following: (1) No injury or very minor injury (e.g. surface scratches, mild nausea), (2) Minor injury (e.g. sprain, first degree burns, flesh wound), (3) Moderate injury not requiring overnight hospitalization (e.g. broken bones, second degree burns, stitches, bullet lodged in arm or leg), (4) Moderate injury requiring overnight hospitalization (e.g. major fracture, third degree burns, coma, bullet lodged in abdomen or chest, minor surgery), and (5) Severe injuries requiring treatment in an intensive care unit to save life (e.g. major fracture of skull or spine, severe burns, coma requiring respirator, bullet in head, major surgery).

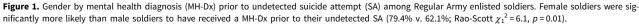
represents a first step in the process of trying to identify and understand these important events. Using a novel combination of cross-sectional population survey data and linked administrative medical records that capture nearly all medical care received by soldiers, this study provides an examination of the prevalence, incidence, and correlates of undetected SA among those serving in the U.S. Army. The findings indicate that the risk of SA during Army service is higher than previously estimated. Approximately 1.3% of soldiers serving have had an undetected SA sometime during their Army service. The annual incidence of undetected SA among Regular Army enlisted soldiers serving on active duty was 255.6 per 100 000. Of note, the annual rate of documented SA among Regular Army enlisted soldiers during 2004–2009 was 377 per 100 000 soldiers (Ursano et al., 2015b), suggesting that approximately one in three SAs goes undetected. This is likely a conservative estimate given attrition from service. While the prevalence of all in-service SAs in our Army sample (1.8%) is higher than the SA rate among sociodemographically-adjusted U.S. civilians (1.2%) (Nock et al., 2014), the rate of undetected SAs in the civilian population is likely higher than in the Army due to factors that facilitate identification of SAs among soldiers (e.g. universal healthcare, required annual medical examinations, and mental health screening programs).

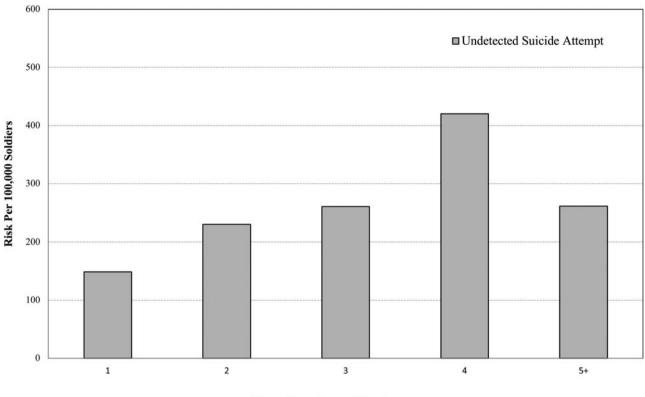
Our analyses found that soldiers with an undetected SA were differentiated from those with a documented SA by most sociodemographic characteristics in univariable analyses, but only by rank in a multivariable model. Odds of undetected SA were significantly elevated among soldiers with higher rank. This difference is potentially important, as detection and prevention efforts based on existing risk models may be more likely to identify and target soldiers at risk for a documented SA, but not those at risk for an undetected SA. Additional research is needed to better understand how current risk models relate to soldiers with an undetected SA. It is also important to improve understanding of soldiers' behavior and perceived barriers related to disclosing SAs to providers, leaders, and peers, and how these behaviors and barriers may vary across rank and other military characteristics. It should also be noted that although individuals with undetected SAs likely have multiple suicide-related risk factors, they must have performed reasonably well as soldiers to have remained in service, particularly those who continued beyond their first term of enlistment (typically 4 years). Related to this, very few soldiers with an undetected SA went on to make a documented SA post-survey.

Importantly, 71.1% soldiers with an undetected SA received a MH-Dx prior to their attempt, indicating that nearly 29% had not been identified as needing mental health care before their SA. This is similar to reported rates for documented SAs, where 36% have not had a MH-Dx prior to their SA (Ursano et al., 2018). Identifying this group of at-risk soldiers who are unknown









Years Since Start of Service

Figure 2. Risk of undetected suicide attempt by time in service among Regular Army enlisted soldiers. Poisson regression indicated that risk of undetected SA (per 100 000 soldiers) differed by year of service ($\chi_4^2 = 423.4$, p < 0.0001).

to the mental healthcare system is challenging. There is a need and an opportunity to better understand risk detection and prevention within established points of healthcare contact. Primary care is an important point of contact for identifying risk among those who have no MH-Dx and therefore have not been identified as needing mental health care. However, even for those who do receive a MH-Dx, the challenges of identifying which individuals are at risk of SA remain substantial. Women were more likely than men to have received a MH-Dx prior to their undetected SA, which is consistent with existing literature on gender differences in the prevalence of mental health symptomatology and diagnosis (Narrow, First, Sirovatka, & Regier, 2007). The high prevalence of MH-Dx before an undetected SA may indicate those soldiers are seeking support for mental health symptoms; and further, that the mental healthcare system is documenting that they could benefit from clinical intervention. In addition to examining more about the context of MH-Dx received prior to an undetected SA, it would be valuable for future longitudinal research to consider the role of undiagnosed mental disorders, as well as other psychological and behavioral characteristics that may be important to understanding undetected SAs and further differentiating them from SAs that are documented.

A substantial minority (22.8%) of soldiers with an undetected SA reported injuries of moderate severity or greater, with more than 1 in 20 reporting injuries severe enough to require hospitalization. Despite self-reported serious injury and hospitalization, these injuries were never linked to a SA in the administrative medical record. Presumably, this is because the SA was never disclosed by the patient or identified as such by the providers. Some of this may be alleviated through better provider training in, and

consistent application of, standardized approaches to identifying, labeling, and documenting suicidal behaviors that present in military and other healthcare settings, such as the uniformed definitions for self-directed violence proposed by the Centers for Disease Control (Crosby, Ortega, & Melanson, 2011). There is also a need for new survey research that examines predictors of, and reasons for, disclosure or nondisclosure to medical providers following a SA, particularly a SA resulting in severe injury requiring hospitalization. Additionally, although receiving a MH-Dx prior to the undetected SA was not associated with severity of SA-related injuries, it will be important for future studies to examine whether injury severity is modified by the frequency, recency, and type of mental health care received prior to attempt.

Our findings are cross-sectional but suggest that the risk of undetected SA may be highest toward the end of the first term of enlistment. This is in contrast to the risk for documented SA, which is highest toward the beginning of service and generally decreases as time in service increases (Ursano et al., 2015b). Although this discrepancy may be due in part to the fact that the AAS survey did not include soldiers in their first 6 months of service, or to differential attrition from service, it may also indicate that willingness to disclose SAs, as well as detection of SAs, vary during different Army career and life phases. For example, the elevated risk of an undetected SA in the fourth year of service may reflect changes in family and life stressors, changes in probability of detection, and/or changes in career circumstances that affect willingness to disclose an SA, such as concern over how a SA will affect one's ability to re-enlist.

The current study has several limitations. First, the consent rate for administrative data linkage varied from a high of 90.9% to a low of 55.6% across survey samples. As with any kind of nonresponse, lower consent rates for administrative data linkage will bias results to the extent that the unadjusted determinants of non-consent are also determinants of having an undetected SA. We are unable to determine the extent to which this is the case or the effect it may have had on the representativeness of the findings, but we used best practices methods to address the issue through the propensity score weighting procedure described in the Method section. Second, the SAQ only assessed respondents' age during the first and most recent SA. Therefore, we could not determine the timing of other attempts with respect to Army accession. Third, although respondents could report an undetected SA as having occurred at any time during their Army career, as previously noted, our survey sample did not include soldiers in their first 6 months of service, which may have resulted in an underestimation of the risk of undetected SA during that period given that early attrition from service is higher among those in psychological distress (Ireland et al., 2012; Larson, Highfill-McRoy, & Booth-Kewley, 2008). It is also true that during the initial months of service it may be more difficult to have an undetected SA because of the intensity of training and lack of individual time. Fourth, our cross-sectional survey did not lend itself to addressing questions about combat exposure among soldiers with an undetected SA, or whether combat exposure differs for soldiers with documented SAs v. undetected SAs. Deployment, like attrition from service, is a nonrandom event. Mental health problems are among the factors associated with decreased likelihood of deployment (Larson et al., 2008; Wilson et al., 2009), which would influence, to an unknown degree, the likelihood that survey respondents would report both an undetected SA and combat exposure. Fifth, we do not have survey-linked administrative data prior to January 1, 2000, and therefore are unable to determine whether there is documentation of in-service SAs reported as occurring during that time, an issue that only affects the few respondents with a pre-2000 SA still serving during the 2011-2013 survey. Sixth, our data do not include access to provider notes which may have documented SAs that were not coded in respondents' administrative medical records. Seventh, consistent with the C-SSRS, our assessment of SAs was conditional on having endorsed a history of suicide ideation, raising the possibility that the prevalence and incidence of undetected SAs would have been higher without that restriction in place. Eighth, although the U.S. military pays for treatment received at civilian medical facilities, some of the soldiers with an undetected SA may have chosen to pay out-of-pocket (or used non-military insurance) for treatment of SA-related injuries at a civilian facility, in which case the SA would not have been documented in Army/DoD administrative medical records. Nineth, SAQ responses, including information about SAs, are subject to selective reporting and recall bias. Lastly, our findings may not generalize to other populations.

Conclusions

The linkage of representative survey data and administrative medical records available in Army STARRS provides a unique opportunity to examine concordance between self-reported and medically documented SAs in active-duty soldiers. Our findings suggest that the annual incidence of SA among Regular Army enlisted soldiers is likely higher than indicated by previous studies which are based only on documented SAs (Ursano et al., 2015b). Given that U.S. servicemembers have universal healthcare access, required medical examinations on at least an annual basis, and regularly complete mental health screenings, there is reason to believe that the rate of undetected SAs in the U.S. general population is substantially higher. Perhaps our findings will encourage examination of the incidence and impact of undetected SAs within other patient populations. The high prevalence of MH-Dx before undetected SAs suggests that barriers to disclosing the attempt did not preclude most of those soldiers from being identified in the mental healthcare system as needing care. Further study is needed to understand and increase help seeking before a SA. The number of undetected SAs may be reduced through interventions that promote willingness to disclose suicidal thoughts and behaviors not only to clinicians, but to partners, friends, peers, supervisors, and leaders, as well as education on how to respond and assist when someone asks for help. Additional interventions may be required to address the needs of soldiers with mental health problems who either do not perceive a need for help (Naifeh et al., 2016) or who feel isolated and believe they do not have close peers, family, or friends they can reach out to for support.

Supplementary material. The supplementary material for this article can be found at https://doi.org/10.1017/S0033291724001028.

Acknowledgements. Team Acknowledgements

The Army STARRS Team consists of Co-Principal Investigators: Robert J. Ursano, MD (Uniformed Services University) and Murray B. Stein, MD, MPH (University of California San Diego and VA San Diego Healthcare System)

Site Principal Investigators: James Wagner, PhD (University of Michigan) and Ronald C. Kessler, PhD (Harvard Medical School)

Army scientific consultant/liaison: Kenneth Cox, MD, MPH (Office of the Assistant Secretary of the Army (Manpower and Reserve Affairs))

Other team members: Pablo A. Aliaga, MS (Uniformed Services University); David M. Benedek, MD (Uniformed Services University); Laura Campbell-Sills, PhD (University of California San Diego); Carol S. Fullerton, PhD (Uniformed Services University); Nancy Gebler, MA (University of Michigan); Meredith House, BA (University of Michigan); Paul E. Hurwitz, MPH (Uniformed Services University); Sonia Jain, PhD (University of California San Diego); Tzu-Cheg Kao, PhD (Uniformed Services University); Lisa Lewandowski-Romps, PhD (University of Michigan); Alex Luedtke, PhD (University of Washington and Fred Hutchinson Cancer Research Center); Holly Herberman Mash, PhD (Uniformed Services University); James A. Naifeh, PhD (Uniformed Services University); Matthew K. Nock, PhD (Harvard University); Nur Hani Zainal PhD (Harvard Medical School); Nancy A. Sampson, BA (Harvard Medical School); and Alan M. Zaslavsky, PhD (Harvard Medical School).

Funding statement. Army STARRS was sponsored by the Department of the Army and funded under cooperative agreement number |U01MH087981 (2009–2015) with the National Institute of Mental Health (NIMH). Subsequently, STARRS-LS was sponsored and funded by the Department of Defense (USUHS grant number HU0001-15-2-0004).

Competing interests. In the past 3 years, Dr Kessler was a consultant for Datastat, Inc., Holmusk, RallyPoint Networks, Inc., and Sage Therapeutics. He has stock options in Mirah, PYM, and Roga Sciences. In the past 3 years Dr Stein received consulting income from Actelion, Acadia Pharmaceuticals, Aptinyx, atai Life Sciences, Boehringer Ingelheim, Bionomics, BioXcel Therapeutics, Clexio, EmpowerPharm, Engrail Therapeutics, GW Pharmaceuticals, Janssen, Jazz Pharmaceuticals, and Roche/Genentech. Dr Stein has stock options in Oxeia Biopharmaceuticals and EpiVario. He is paid for his editorial work on *Depression and Anxiety* (Editor-in-Chief, *Biological Psychiatry* (Deputy Editor), and *UpToDate* (Co-Editor-in-Chief for Psychiatry). All other authors report no financial relationships with commercial interests.

Disclaimers. The contents are solely the responsibility of the authors and do not necessarily represent the views of the NIMH, the Department of the Army, the Department of Defense, or the Department of Veteran Affairs.

The opinions and assertions expressed herein are those of the author(s) and do not reflect the official policy or position of the Uniformed Services University of the Health Sciences or the Department of Defense.

The contents of this publication are the sole responsibility of the author(s) and do not necessarily reflect the views, opinions or policies of The Henry M. Jackson Foundation for the Advancement of Military Medicine, Inc. Mention of trade names, commercial products, or organizations does not imply endorsement by the U.S. Government.

Ethical standards. The authors assert that all procedures contributing to this work comply with the ethical standards of the relevant national and institutional committees on human experimentation and with the Helsinki Declaration of 1975, as revised in 2008.

References

- Centers for Disease Control and Prevention. (2013). The International Classification of Diseases, ninth revision, Clinical Modification (ICD-9-CM) Retrieved June 10, 2021, from https://www.cdc.gov/nchs/icd/icd9cm.htm
- Centers for Disease Control and Prevention. (2019). The International Classification of Diseases, tenth revision, Clinical Modification (ICD-10-CM) Retrieved June 10, 2021, from https://www.cdc.gov/nchs/ icd/icd10cm_browsertool.htm
- Crosby, A. E., Ortega, L., & Melanson, C. (2011). Self-directed violence surveillance: Uniform definitions and recommended data elements. Atlanta, GA: Centers for Disease Control and Prevention.
- Gahm, G. A., Reger, M. A., Kinn, J. T., Luxton, D. D., Skopp, N. A., & Bush, N. E. (2012). Addressing the surveillance goal in the National Strategy for Suicide Prevention: The Department of Defense Suicide Event Report. *American Journal of Public Health*, 102(Suppl 1), S24–S28.
- Griffin, B. A., Grimm, G. E., Smart, R., Ramchand, R., Jaycox, L. H., Ayer, L., ... Morral, A. R. (2020). Comparing the Army's suicide rate to the general U.S. population: Identifying suitable characteristics, data sources, and analytic approaches. Santa Monica, CA: RAND Corporation.
- Hedegaard, H., Schoenbaum, M., Claassen, C., Crosby, A., Holland, K., & Proescholdbell, S. (2018). Issues in developing a surveillance case definition for nonfatal suicide attempt and intentional self-harm using International Classification of Diseases, Tenth Revision, Clinical Modification (ICD-10-CM) coded data. National Health Statistics Reports, 108, 1–19.
- Heeringa, S. G., Gebler, N., Colpe, L. J., Fullerton, C. S., Hwang, I., Kessler, R. C., ... Ursano, R. J. (2013). Field procedures in the army study to assess risk and resilience in servicemembers (Army STARRS). *International Journal of Methods in Psychiatric Research*, 22(4), 276–287.
- Ho, T. E., Burchett, D., Osborn, M. M., Smith, C. M., & Schechter, O. G. (2019). Military leaders' use of behavioral health resources: Barriers to care and possible solutions: Defense Personnel and Security Research Center, Office of People Analytics.
- Hoge, C. W., Auchterlonie, J. L., & Milliken, C. S. (2006). Mental health problems, use of mental health services, and attrition from military service after returning from deployment to Iraq or Afganistan. *Journal of the American Medical Association*, 295, 1023–1032.
- Ireland, R. R., Kress, A. M., & Frost, L. Z. (2012). Association between mental health conditions diagnosed during initial eligibility for military health care benefits and subsequent deployment, attrition, and death by suicide among active duty service members. *Military Medicine*, 177(10), 1149–1156.
- Kessler, R. C., Heeringa, S. G., Colpe, L. J., Fullerton, C. S., Gebler, N., Hwang, I., ... Ursano, R. J. (2013). Response bias, weighting adjustments, and design effects in the Army Study to Assess Risk and Resilience in Servicemembers (Army STARRS). *International Journal of Methods in Psychiatric Research*, 22(4), 288–302.
- Larson, G. E., Highfill-McRoy, R. M., & Booth-Kewley, S. (2008). Psychiatric diagnoses in historic and contemporary military cohorts: Combat deployment and the healthy warrior effect. *American Journal of Epidemiology*, 167(11), 1269–1276.
- Naifeh, J. A., Colpe, L. J., Aliaga, P. A., Sampson, N. A., Heeringa, S. G., Stein, M. B., ... Kessler, R. C. (2016). Barriers to initiating and continuing mental health treatment among soldiers in the Army Study to Assess Risk and Resilience in Servicemembers (Army STARRS). *Military Medicine*, 181(9), 1021–1032.

- Narrow, W. E., First, M. B., Sirovatka, P. J., & Regier, D. A. (Eds.). (2007). Age and gender considerations in psychiatric diagnosis: A research agenda for DSM-V. Arlington, VA: American Psychiatric Association.
- Nock, M. K., Stein, M. B., Heeringa, S. G., Ursano, R. J., Colpe, L. J., Fullerton, C. S., ... Kessler, R. C. (2014). Prevalence and correlates of suicidal behavior among soldiers: Results from the Army Study to Assess Risk and Resilience in Servicemembers (Army STARRS). *JAMA Psychiatry*, 71(5), 514–522.
- Posner, K., Brown, G. K., Stanley, B., Brent, D. A., Yershova, K. V., Oquendo, M. A., ... Mann, J. J. (2011). The Columbia-Suicide Severity Rating Scale: Initial validity and internal consistency findings from three multisite studies with adolescents and. *American Journal of Psychiatry*, 168(12), 1266–1277.
- Psychological Health Center of Excellence. (2021). DoDSER: Department of Defense Suicide Event Report: Calendar Year 2019 Annual Report Retrieved from https://health.mil/Military-Health-Topics/Centersof-Excellence/Psychological-Health-Center-of-Excellence/Department-of-Defense-Suicide-Event-Report
- SAS Institute Inc (2013). SAS* 9.4 software. Cary, NC: SAS Institute Inc.
- Schafer, K. M., Duffy, M., Kennedy, G., Stentz, L., Leon, J., Herrerias, G., ... Joiner, T. E. (2022). Suicidal ideation, suicide attempts, and suicide death among veterans and service members: A comprehensive meta-analysis of risk factors. *Military Psychology*, 34(2), 129–146.
- Selby, E. A., Joiner, T. E., & Ribeiro, J. D. (2014). Comprehensive theories of suicidal behaviors. In M. K. Nock (Ed.), *The Oxford handbook of suicide* and self-injury (pp. 286–307). New York, NY: Oxford University Press.
- Sheehan, L., Oexle, N., Armas, S. A., Wan, H. T., Bushman, M., Glover, L., ... Lewy, S. A. (2019). Benefits and risks of suicide disclosure. *Social Science & Medicine*, 223, 16–23.
- Simonetti, J. A., Piegari, R., Maynard, C., Brenner, L. A., Mori, A., Post, E. P., ... Trivedi, R. (2020). Characteristics and injury mechanisms of veteran primary care suicide decedents with and without diagnosed mental illness. *Journal of General Internal Medicine*, Epub ahead of print.
- Singer, J. D., & Willett, J. B. (2003). Applied longitudinal data analysis: Modeling change and event occurrence. New York, NY: Oxford University Press.
- Ursano, R. J., Colpe, L. J., Heeringa, S. G., Kessler, R. C., Schoenbaum, M., & Stein, M. B. (2014). The army study to assess risk and resilience in servicemembers (Army STARRS). *Psychiatry*, 72(2), 107–119.
- Ursano, R. J., Kessler, R. C., Heeringa, S. G., Cox, K. L., Naifeh, J. A., Fullerton, C. S., ... Stein, M. B. (2015a). Nonfatal suicidal behaviors in U.S. Army administrative records, 2004–2009: Results from the Army Study to Assess Risk and Resilience in Servicemembers (Army STARRS). *Psychiatry*, 78(1), 1–21.
- Ursano, R. J., Kessler, R. C., Stein, M. B., Naifeh, J. A., Aliaga, P. A., Fullerton, C. S., ... Heeringa, S. G. (2015b). Suicide Attempts in the U.S. Army during the wars in Afghanistan and Iraq, 2004–2009. JAMA Psychiatry, 72(9), 917–926.
- Ursano, R. J., Kessler, R. C., Naifeh, J. A., Herberman Mash, H. B., Nock, M. K., Aliaga, P. A., ... Stein, M. B. (2018). Risk factors associated with attempted suicide among U.S. Army soldiers without a history of mental health diagnosis. *JAMA Psychiatry*, 75(10), 1022–1032.
- Willett, J. B., & Singer, J. D. (1993). Investigating onset, cessation, relapse, and recovery: Why you should, and how you can, use discrete-time survival analysis to examine event occurrence. *Journal of Consulting and Clinical Psychology*, 61(6), 952–965.
- Wilson, J., Jones, M., Fear, N. T., Hull, L., Hotopf, M., Wessely, S., ... Rona, R. J. (2009). Is previous psychological health associated with the likelihood of Iraq war deployment? An investigation of the "healthy warrior effect'. *American Journal of Epidemiology*, 169(11), 1362–1369.
- Wolter, K. M. (1985). Introduction to variance estimation. New York, NY: Springer-Verlag.
- Wong, E. C., Meadows, S. O., Schell, T. L., Chan, W. Y., Jaycox, L. H., Osilla, K. C., ... Roth, E. (2021). The behavioral health of minority active duty service members Retrieved from https://apps.dtic.mil/sti/pdfs/AD1121792.pdf
- Zuromski, K. L., Dempsey, C. L., Ng, T. H. H., Riggs-Donovan, C. A., Brent, D. A., Heeringa, S. G., ... Nock, M. K. (2019). Utilization of and barriers to treatment among suicide decedents: Results from the Army Study to Assess Risk and Resilience Among Servicemembers (Army STARRS). *Journal of Consulting and Clinical Psychology*, 87(8), 671–683.