

The Political and Pragmatic Determinants of Chinese Development Finance in Latin America and the Caribbean, 2008–2019

Zara C. Albright¹

Zara C. Albright is a Ph.D. Candidate in Political Science at Boston University and a Global China Fellow at the Boston University Global Development Policy Center, Boston University, Boston, USA Email: zca@bu.edu

(Received 11 June 2024; revised 25 September 2024; accepted 27 November 2024)

Abstract

Much scholarly attention has been paid to how great powers have used development finance as a tool for projecting power and shaping the international order, with less given to how smaller countries navigate these dynamics. This article investigates the conditions under which Latin American countries borrow from institutions led by the declining hegemon, the United States, or the rising power, China. Specifically, it uses mixed methods to analyze 518 loans from the World Bank and Chinese banks, and interviews with policymakers in Ecuador to highlight the mechanisms of decisions, outline interactions between different factors, and identify factors that cannot be readily tested statistically. Results show that countries are diversifying their development finance between the two great powers, motivated by domestic political considerations such as party ideology and economic development priorities, as well as by international structures including the balance of power and the borrowing country's foreign policy alignment with the United States.

Keywords: Development finance; Latin American foreign policy; Ecuador; United States-China competition

Introduction

Between 2008 and 2019, Latin American (LAC) countries borrowed \$132 billion from Chinese development finance institutions (DFIs) (Ray and Myers 2023) and \$155 billion from the World Bank, including its International Bank for Reconstruction and Development (IBRD) and International Development Association (IDA) windows. Over 20 LAC countries have become signatories of China's Belt and Road Initiative (Nedopil 2022). LAC was the first region the United States visited to promote its own infrastructure development program, Build Back Better World (B3W), in 2021, with stops in Colombia, Ecuador, and Panama (Wilkinson 2021). The region has become a battleground in ongoing competition between the United States and China in the past decade, and development finance is one tool these great powers can use to exert influence or impose consequences on the region (Urdinez et al. 2016; Zelicovich and Yamin 2024). However, interviews with policymakers and cross-national loan data show that LAC borrowers' interests supplement lenders' preferences as explanatory factors for China's development finance.

Using data on 18 LAC countries' borrowing from 2008–2019 and a case study of Ecuador, this article investigates the conditions under which LAC countries choose to borrow from Chinese DFIs, China Development Bank (CDB) and Export-Import Bank of China (CHEXIM) versus their

© The Author(s), 2025. Published by Cambridge University Press on behalf of University of Miami. This is an Open Access article, distributed under the terms of the Creative Commons Attribution licence (https://creativecommons.org/licenses/by/4.0/), which permits unrestricted re-use, distribution and reproduction, provided the original article is properly cited.

United States-backed counterpart, the World Bank.¹ It then qualitatively traces the interactions between these different explanatory factors through interviews with government officials in Ecuador, one of the LAC countries that has borrowed the most from China.

Ecuador is an emblematic case for studying China's development finance. Like many countries borrowing from China, it has faced a continued need for external finance and turned to China for both project-specific and discretionary lending. Furthermore, its return to bond markets in 2014 after its 2008 default provides an opportunity for a before-and-after analysis (Zanoni et al. 2024). Ecuador has financed the construction of seven hydroelectric facilities with Chinese loans, along with other energy, transportation, and infrastructure projects. This includes the troubled flagship project, the Coca-Codo Sinclair hydroelectric dam, completed in 2016 but which has since suffered from degrading materials and environmental damages (Villavicencio Valencia et al. 2022). The two countries established a discretionary loan facility for infrastructure projects in 2010, backed in part by oil export revenues, which has since been renewed in five phases, most recently in 2018 (Ray and Myers 2023). Ecuador and China have also developed close political relations; a particular highlight mentioned by interviewees was President Xi Jinping's state visit to Ecuador in 2016 (ECU 12, ECU 14).

This article first replicates earlier studies showing how macroeconomic factors such as creditworthiness are key drivers of China's development finance. It then demonstrates how these conditions interact with political factors and project-specific goals. Statistical results show that leftist political parties are more likely to borrow from China, and interviews suggest that these political considerations are important at a higher level and earlier phase of decision-making. This article finds that countries' borrowing decisions are not only related to China's relative power, but also to their foreign policy alignment towards the United States. Interviewees highlighted China's emergence as an alternative to traditional institutions and described their goal to diversify their financing. LAC countries also strategically borrow from different lenders for distinct types of projects, preferring loans from Chinese DFIs when borrowing for infrastructure projects with larger loan sizes, based in part on Chinese companies' interest and expertise. Officials in borrowing countries are aware of the tradeoffs between different types of financing and seek to maximize the development benefits from each. Altogether, these results complement prior studies of supply-side factors by providing a more nuanced view of borrowers' reasons for seeking development finance from China versus the World Bank.

China's Development Finance in Latin America

This article contributes to an emerging literature on the "demand-side of sovereign debt" (Cormier 2024) which aims to explain how developing countries choose their creditors. Authors have identified political ideology and partisanship (Ballard-Rosa et al. 2022; Cormier 2024), interest group preferences (Bunte 2019), and leaders' transparency preferences (Mosley and Rosendorff 2023) as key demand-side factors. While acknowledging the continued importance of supply-side factors, the works collectively demonstrate that incorporating demand-side variables improves explanations of lending patterns and debt composition. Aside from Bunte (2019), most prior research does not specifically consider China's role as a new creditor. The results of this article support earlier findings that even within limits imposed by external factors, such as lender preferences or macroeconomic conditions, borrowing countries do exercise agency (Humphrey and Michaelowa 2013). While this article probes borrowers' preferences, both "push" and "pull" factors contribute to borrowing outcomes (Li et al. 2022).

¹These two alternatives aim to represent ideal types of lenders: Western institutions dominated by the preferences of the United States as the major shareholder, and Chinese state institutions. The Inter-American Development Bank (IDB) is another important development finance institution in the region, but closely approximates the World Bank in its shareholder structure and is therefore not included.

Existing scholarship suggests three main explanations for China's development finance in LAC: (1) China's own preferences and interests, (2) the characteristics of the projects or loans themselves, and (3) considerations about the balance of power between the United States and China. This literature has focused mainly on supply-side factors, with far less written about the demand-side factors driving LAC countries' choices. Authors have found that profit and commercial concerns (Jenkins 2018; Li et al. 2022; Gallagher 2021), the One China Policy (Hwang 2021; Telias and Urdinez 2022; Gachúz Maya and Urdinez 2022), and reputation building as a "win-win" or "responsible" partner for developing countries (Gallagher 2021) are key drivers for China's lending, aid, and broader economic activities in the region. Some authors suggest that China has geopolitical motives for lending to LAC (Ellis 2011; Mendez and Alden 2021), but others argue that China is simply filling needs the United States has neglected (Urdinez et al. 2016). While China does lend higher amounts to countries that tend to agree with it on key foreign policy questions (Flores-Macías and Kreps 2013; Landry 2018), evidence on whether China intentionally supports more authoritarian or less politically stable regimes in the region is mixed (Brand et al. 2015; Gallagher 2021; Telias and Urdinez 2022).

Second, recent scholarship has begun to explore how variations on loan characteristics present borrowing countries with a choice between different types of financing. China's loans differ from traditional Western financing in terms of their conditionality profile (Kaplan 2021; Gallagher 2021), environmental and social governance practices (Gallagher and Yuan 2017; Ray 2020), and the types of projects they support (Gallagher 2021). Survey experiments have shown that elites in developing countries prefer higher value projects, transportation infrastructure, untied aid, grantsbased financing, and at least some regulations surrounding transparency, environmental and social governance, and labor safeguards (Blair et al. 2022). Bunte (2019) demonstrates that domestic interest groups' perceptions of distributional consequences differ between loans from Western institutions, BRICS countries, and private creditors, which in turn influence the government's policymaking process.

Third, the international relations literature has analyzed countries' strategies for navigating United States–China economic competition in the region, approaching these "triangular relations" from LAC's perspective, challenging assumptions that they lack agency (Gallagher 2016; Fortin et al. 2021). Throughout the twentieth century, LAC countries have oscillated between alignment with and autonomy from the United States (Russell and Tokatlian 2013), a dynamic that shapes the region's political and economic relations with China (Brito Munita and Tagle Montt 2023). Evidence from Southeast Asia and Africa has shown that countries are successfully leveraging this geostrategic context to pursue domestic development goals, but authors have yet to conduct similar investigations in LAC (Brown and Harman 2013; Hwang 2021; Kuik 2021; Gallagher et al. 2021).

Finally, this article offers an important extension of the exit-voice-loyalty literature (Hirschman 1970; Gehlbach 2006). While China has emerged as a new exit option for countries blocked from Western financing (Bunte 2019), many countries that can access more traditional financing continue to borrow from China. Between 2014–2019, after it regained access to bond markets and World Bank loans, 10 of Ecuador's 19 loans were from China, indicating that even when Western financing was available, Ecuador chose to borrow from China in over half the cases. Evidence from Africa indicates that countries are borrowing from *both* Western and Chinese institutions, but for distinct purposes (Hwang 2021). The non-exclusive nature of development finance institutions allows states to simultaneously exercise their exit option by borrowing from China and leverage the prospect of closer relations with China to extract preferred finance from Western institutions (Gehlbach 2006; Ray 2021).

This section has highlighted recent progress towards incorporating borrowing country agency within explanations of China's development finance patterns. By analyzing domestic politics, international system dynamics, and project-level characteristics, this article contributes a more robust understanding of the demand-side drivers of China's development finance. The use of

4 Zara C. Albright

qualitative evidence from elite interviews adds further nuance to the picture by delineating the interactions and sequence of these factors.

Theory and Hypotheses

This article analyses the drivers of LAC countries' choices of foreign development partners between two ideal types: Western United States-backed institutions (World Bank) and Chinese DFIs (CDB and CHEXIM). Based on interview evidence, the level of analysis in this article is the individual project, rather than annual amounts, which more appropriately reflects a state's decision *between* sovereign lenders. Policymakers explained that the process for seeking development finance begins with a list of projects, rather than a specific amount of capital (ECU 19, ECU 28). Previous authors have measured annual funding, which more closely approximates lenders' decisions about the *amount* they are willing to lend, as opposed to borrowers' decisions over *which projects* they seek finance for. In line with previous research, this article does not contend that lenders' preferences are unimportant, but rather that borrowers' decisions merit further exploration (Humphrey and Michaelowa 2013; Mosley and Rosendorff 2023; Cormier 2024). The rest of this section hypothesizes the conditions under which countries borrow from China.

Economic Indicators

Existing literature has focused on macroeconomic indicators of developing countries as the primary determinants for China's overseas development finance in comparison to Western finance. This article thus begins by incorporating sovereign credit risk (Gallagher 2021; Dollar 2018), trade with China (Landry 2018; Dreher and Fuchs 2015), political stability (Dreher and Fuchs 2015; Landry 2018; Li et al. 2022), and macroeconomic fundamentals (Landry 2018; Gallagher 2021).² GDP per capita is also included as a measure of economic development, which Humphrey and Michaelowa (2013) find affects developing countries' choices of external creditors.

Together, these factors constitute an *Economic Stability* vector and offer a baseline understanding of development finance patterns. Politically stable and lower risk countries will be more likely to borrow from the United States-backed World Bank, a reflection of the World Bank's typical preferences. Countries will be more likely to borrow from Chinese DFIs when they trade more with China, a reflection of China's preference. These relationships may also reflect borrowers' preferences, however, such as more transparent leaders seeking Multilateral Development Bank financing over bilateral (Mosley and Rosendorff 2023).

Domestic and International Political Conditions

This article captures both popular and elite politics via public opinion and party ideology. Research has shown that while it is not the primary determinant of foreign policy, public opinion does exert indirect influence on decision-makers (Foyle 1999; Kertzer and Zeitzoff 2017). Prior work has found that China's development finance has no significant effect on public opinion of China in LAC (Eichenauer et al. 2021). This article makes two conceptual distinctions, first by treating opinion as an independent variable, and second by analyzing opinion of the United States, rather than China, as the driving factor for borrowing decisions. This construction is based on its central role in Western-led DFIs as described by interviewees (ECU 2). Therefore, a negative correlation between public opinion of the United States and borrowing from China is consistent with policymakers using public opinion as a heuristic tool for deciding which lender should finance a given project.

²This article includes country-years in which some LAC countries did not recognize the People's Republic of China under the theory that refraining from recognizing China is an implicit decision to not borrow from Chinese banks.

More immediately proximate to borrowing decisions is the political ideology of the current government at the time a loan agreement is reached. While leftist LAC governments' state-led development models imply generally higher levels of borrowing for investment in major projects (Coelho et al. 2020), this article considers the influence of ideology on decisions between creditors. Prior research on sovereign debt has shown that left and right governments have distinct borrowing preferences (Ballard-Rosa et al. 2022; Cormier 2024). Leftist governments in LAC have pursued closer relations with China based on the conjuncture between domestic political economic proposals rejecting the perceived United States-imposed neoliberal agenda and a favorable international environment (Sánchez 2011; Coelho Farias De Souza et al. 2020; Aguas and Pampinella 2022; Zapata and Martínez-Hernández 2020). I hypothesize that based on this ideological and foreign policy affinity, LAC countries with leftist governments are more likely to borrow from China than the World Bank.

This article also analyses the structural characteristics of the international system, namely the balance of power between the United States and China and LAC countries' alignments within this context, as predictors for borrowing decisions. The debate about how countries will respond to power transitions and hegemonic challengers is long-standing in the international relations literature, and it largely centers on a decision to bandwagon with the rising challenger or balance against it alongside the existing hegemon (Waltz 1979; Walt 1987; Schweller 1994; Kydd 2020). Bandwagoning countries will borrow more often from China as its relative power increases; balancing countries will do the opposite.

This article builds on recent work on non-alignment in LAC and interview evidence suggesting a different conceptualization of how countries position themselves vis-à-vis United States–China competition. In addition to the balancing-bandwagoning dichotomy, a diversification strategy implies that states seek to distance themselves from the United States generally rather than align with China particularly (Russell and Tokatlian 2013; Fortin et al. 2021). Research on the drivers of foreign policy alignment with China has found that trade with China is a significant predictor, but the evidence for development finance is mixed (Flores-Macías and Kreps 2013; Dreher and Fuchs 2015; Li et al. 2022; Landry 2018). This article reverses the hypothesized direction of the causal relationship and treats the United States as the referent state. Thus, diversifying countries, namely those increasingly distant from the United States in their foreign policy, are more likely to borrow from China. This *Political* vector brings together new work from the foreign policy literature to explain a question asked primarily in development economics scholarship.

Project Characteristics

Development finance may support a wide range of projects, from large, expensive infrastructure projects to smaller healthcare interventions in particular communities. Furthermore, lending institutions tend to support certain types of development projects, whether based on expertise or preference. The World Bank has moved away from funding major infrastructure projects in the past few decades, while Chinese DFIs have filled this gap (Gallagher 2021; Kaplan 2021). I hypothesize that borrowing countries take advantage of these conditions to strategically select lenders for different types of projects, prioritizing China for infrastructure projects (Hwang 2021).

DFIs also differ on the terms of their lending, including the sizes of the loan, interest rates, maturities, and grace periods. Loans from Chinese banks tend to be larger, less concessional, and have shorter grace periods (Malik et al. 2021; Morris, Parks et al. 2020). While they certainly do not prefer higher interest rates or shorter grace periods, developing countries have nonetheless chosen to borrow from CDB and CHEXIM. Prior research has demonstrated that borrowers make tradeoffs between political objectives and debt terms (Ballard-Rosa et al. 2022; Mosley and Rosendorff 2023; Cormier 2024). This article incorporates interview evidence to shed light on how policymakers in Ecuador evaluate these tradeoffs, and which political and project goals they are willing to prioritize over less favorable lending terms.

This *Project* vector rounds out the factors this article evaluates as predictors for borrowing countries' choices between Chinese development finance and the World Bank. The next section outlines the data and methods that will be used to test these hypotheses and articulate the interactions of the various factors.

Research Design

The main empirical objective of this article is to establish the factors that influence a LAC country's decision to borrow from either the United States-backed World Bank or Chinese DFIs. To accomplish this goal, this article employs a combination of quantitative analysis of logistic regression models and novel qualitative evidence from semi-structured interviews with government officials. The study period begins in 2008, when China issued its first white paper outlining strategic priorities for relations with LAC as a region, elevating it in China's overall global outlook (People's Republic of China 2008). It ends in 2019 prior to the global economic disruptions in the wake of the COVID-19 pandemic. This article specifically focuses on sovereign borrowing from official creditors and thus excludes private companies' borrowing from the same creditors and countries' borrowing from private creditors, such as commercial banks.

The primary quantitative analysis estimates a logistic regression model for each of the three vectors introduced above with a binary dependent variable of lending institution (assigned 1 for China, 0 for World Bank) across 18 LAC countries. The *political* and *project* models retain the *economic* vector to evaluate their effects on prior findings. All three models are multilevel mixed-effects models consistent with the data structure of observations (projects) nested within higher-level clusters (countries) (Sommet and Morselli 2017; Brown 2021).³

The unit of analysis in this article is the individual loan. This departs from previous studies analyzing total or proportional borrowing from China in a country-year. This departure is important to allow analysis not of *how much* development financing a country receives, but rather of *which* lending institution among multiple options provides the finance for a given project. Excepting political ideology and credit ratings, country-year independent variables are lagged one year.

The results from the statistical analysis are then examined more deeply in how they interact with each other using a single case study. Ecuador was selected as a crucial case (Gerring 2017) where supply-side factors were likely to be the strongest predictors for borrowing decisions due to the challenges Ecuador faced from its default on significant portions of its foreign debts in 2008 and political instability in the 1990s and early 2000s.

With the election of President Rafael Correa in 2007, Ecuador's domestic political economy and foreign policies shifted dramatically (Coelho Farias De Souza et al. 2020). Ecuador expelled its World Bank representative and ceased all new and ongoing World Bank operations in the country (World Bank 2022, 2024). The resumption of World Bank operations in 2013 resulted from a combination of political will from Ecuador's government and activism from the World Bank via sub-national transportation infrastructure projects (World Bank 2016, 2024). A 2024 report from the World Bank's Independent Evaluation Group (IEG) cited interviews with country staff who explained that their reengagement strategy started with sub-national and informal meetings to "meet the government's desire to limit the World Bank's visibility" (World Bank 2024). The staff interviewed for the report suggested that while the World Bank was intentionally limiting its financing in Ecuador, it also faced direct political constraints to a closer relationship.

Meanwhile, Ecuador has been among the top ten borrowers from China in the world (Malik et al. 2021) and after Venezuela and Brazil, has borrowed the most from China in LAC. Across the study period, Ecuador borrowed over \$18 billion from China in 24 specific loans. These loans were

³Multilevel modeling allows both the log-odds and the effects of independent variables to vary between clusters. This article reports the average general effects across the entire sample, rather than cluster-specific effects. Single-level models with country and year fixed effects are included in the supplementary materials as robustness checks.

concentrated in the energy sector, renewables and fossil fuels, but also included loans for budget support (Ray and Myers 2023). Several were backed with future oil shipments to China, a characteristic frequently taken as evidence of China pressuring Ecuador to accept unfavorable loan terms to ensure access to key natural resources for China's own interests. Ecuador borrowed \$2.3 billion across 13 loans from the World Bank during the study period, a significantly lower amount and fewer total loans.

The timing of these loans is instructive. Between 2008–2013, over 80% of Ecuador's loans were from China. Between 2014–2019, only 53% were from China. Ecuador issued its first new bonds in 2014 and signed its first post-default loan with the World Bank in 2013. Therefore, the second half of the study period addresses a counterfactual of how Ecuador might have borrowed if it had retained access to Western finances; it continued to borrow from both sources. Data collected in interviews with policymakers aim to shed light on why Ecuador chose to borrow from both China and the World Bank.

Interview Data

In total, 19 interviews were conducted with policymakers between January and March 2024 with a response rate of 37%. Interviewees were selected based on their proximity and participation in key development finance and relevant foreign policy decisions during the study period. Current and former officials from the Ministry of Foreign Affairs and Human Mobility (MREMH); Ministry of Production, Foreign Trade, Investment, and Fishing (MPCEIP); Ministry of Defense (MDN); and sector-specific ministries were interviewed. While the Ministry of Economy and Finance (MEF) is a key negotiator for loan terms, none of the current or former officials from the MEF accepted an interview request. To fill this data gap, officials from the implementing ministries were interviewed, as they were proximate to these decisions and interacted directly with MEF officials. Because many of the Chinese-funded development projects were energy infrastructure, these interviews focused on the Ministry of Energy and Mining (MEM) and Coordinating Ministry for Strategic Sectors (MCSE). Finally, members of the National Assembly's Commission on International Relations and Human Mobility were contacted.

Interviewees were identified through a two-step process, first by reviewing personnel lists published by relevant ministries and second by snowballing from the initial list. Three interviewees were identified through snowballing, and three others were identified via references from academics, leading to 32% of interviewees identified through snowball sampling. Interviews were conducted in Spanish, either in Quito or virtually if the interviewee was working overseas.⁴ Table 1 provides additional details.

Regression Data

The quantitative data encompasses 18 LAC countries' borrowing between 2008 and 2019.⁵ The binary dependent variable is the lending institution for a given project, assigned 0 for the World Bank and 1 for China. Data for World Bank loans was retrieved directly from its project database. CDB and CHEXIM loans were collected from the Chinese Loans to Latin America and the Caribbean Database (Ray and Myers 2023) and cross-checked with AidData 2.0 (Custer et al. 2021; Dreher et al. 2022). The data includes 518 loans, 443 from the World Bank and 75 from Chinese banks. The average loan size from the World Bank was \$342 million and the median was

⁴Interviewee ECU 13 requested to provide written responses rather than conduct an interview due to concerns about anonymity and professional repercussions.

⁵The 18 countries, included based on data availability, are: Argentina, Bolivia, Brazil, Chile, Colombia, Costa Rica, Dominican Republic, Ecuador, El Salvador, Guatemala, Honduras, Mexico, Nicaragua, Panama, Paraguay, Peru, Uruguay, and Venezuela.

Code	Institution	Date	Length	Location	Reference
ECU 1	MREMH	Feb. 1	45 min	Quito	-
ECU 2	Embassy	Feb. 14	30 min	Virtual	-
ECU 3	MREMH	Jan. 30	1 hour	Quito	-
ECU 4	Embassy	Feb. 14	1 hour 10 min	Virtual	-
ECU 5	Correa government	Feb. 9	40 min	Virtual	Academic
ECU 7	MPCEIP	Feb. 8	1 hour 10 min	Quito	-
ECU 8	MREMH	Feb. 2	30 min	Quito	-
ECU 12	MREMH	Feb. 29	1 hour 10 min	Virtual	Academic
ECU 13	MPCEIP	Feb. 20	N/A	Written	-
ECU 16	National Assembly	Feb. 19	2 hour 30 min	In person	-
ECU 18	National Assembly	Feb. 23	45 min	In person	-
ECU 19	MEM	Feb. 17	2 hour	In person	-
ECU 20	MPCEIP	Feb. 20	1 hour 15 min	Virtual	Academic
ECU 21	MPCEIP	Feb. 26	40 min	Quito	ECU 6
ECU 23	MDN	Mar. 2	1 hour 5 min	Virtual	ECU 20
ECU 25	MPCEIP	Feb. 26	55 min	Quito	Academic
ECU 27	MCSE	Feb. 26	1 hour	Virtual	-
ECU 28	MEM	Mar. 5	30 min	Virtual	ECU 19
ECU 29	MREMH	Mar. 15	1 hour	Virtual	-

Table 1. Interview Data

\$70 million. For Chinese banks, the average size was \$1,668 million with a median of \$300 million (Figure 1).

For the economic model, governance is measured using the Political Stability and Absence of Violence index of the Worldwide Governance Indicators. Inflation rates and GDP per capita were collected from the Global Economic Monitor database. Data on LAC countries' trade with China was collected from the International Trade Statistics Database, published by UN Comtrade, scaled as a percentage of GDP. Sovereign credit ratings were collected from Trading Economics' listing of Standard and Poor, Moody's, Fitch, and Dominion Bond Rating Service and scaled from 0 to 10, based on their grade, with 0 indicating almost no risk and 10 indicating high risk. Where multiple ratings were issued in the same year, the simple average was taken. Where no credit rating was issued, the prior year's value was carried forward. Summary statistics for all independent variables are available in Table 2.

For domestic politics, public opinion is measured with a question in the Latinobarómetro surveys asking respondents to evaluate the United States on a four-point favorability scale, where higher values indicate more positive opinion (Corporación Latinobarómetro 2020). The year-over-year change is used to capture the trends of public opinion rather than a simple static measure. For the three years when surveys were not conducted—2012, 2014, and 2019—the values were linearly interpolated. Party ideology data was collected from the V-Party database (Lindberg et al. 2022; Pemstein et al. 2020). A country-year measure was constructed by combining electoral data on the head of government's party and a measure of that party's left-right lean. More negative values indicate a more left-leaning party.

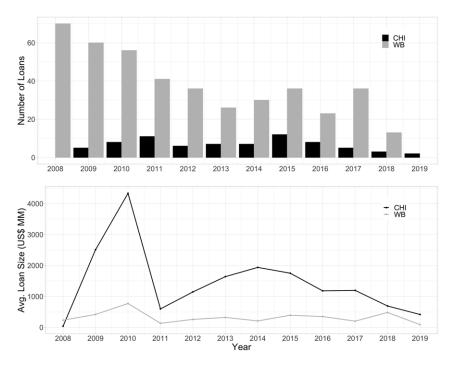


Figure 1. Chinese and World Bank Lending to LAC, 2008–2019.

Statistic	Ν	Mean	St. Dev.	Min	Мах
Macroeconomic Indicators					
GDP per cap. (current US\$)	516	7,595.050	3,962.676	1,444.370	18,690.890
Inflation	516	8.499	9.276	-4.621	50.921
Governance	517	-0.349	0.503	-1.851	1.063
China Trade %GDP	505	4.568	2.356	1.097	16.585
Scaled Credit Risk	517	4.079	1.108	1.250	8.143
Political Factors					
Δ Opinion of US	517	0.017	0.147	-0.747	0.495
Party Left-Right Lean	511	-0.392	1.543	-3.404	3.242
Δ UN Vote Dist. US	517	0.006	0.191	-0.605	0.092
China Relative Power	517	5.593	2.431	2.189	9.583
Project Characteristics					
Loan Amount (\$MM US)	518	534.221	1,735.539	0.000	26,861.000
Grace Period	476	7.486	4.711	0.000	19.000
Interest Rate	392	2.637	1.484	0.000	8.400
Infrastructure	501	0.178	0.383	0	1

Table 2. Summary Statistics for Independent Variables

For international politics factors, the relative balance of power is measured using Beckley's (2018) approach that conceptualizes power as a net resource (*GDP X GDP per capita*) and most accurately tracks the rise and fall of great powers throughout history. China's relative power is measured as China's proportion of the United States' and China's collective net power resources. Data on UN voting alignment was obtained from Bailey et al.'s (2017) ideal point estimates for all UN General Assembly votes. The alignment trend was estimated by calculating the absolute distance between each LAC country's ideal point and the United States' ideal points for each year and taking the year-over-year difference. This captures whether a country is actively moving away from the United States, in other words pursuing a diversification strategy.

Lastly, data on project characteristics was collected from several sources, starting with the lending institutions. The amounts were available for all loans in the dataset. Interest rates, maturities, and grace periods for Chinese loans were collected from AidData 2.0 where available and supplemented with data from the World Bank's International Debt Statistics. Where available, the annual average values of these variables for all new external debt commitments to China were assigned to loans without a specific interest rate, maturity, or grace period. The maturities and grace periods for World Bank loans were calculated according to the agreement signing dates, first and last repayment dates provided directly from the World Bank.⁶ World Bank interest rates for 2008–2014 were collected from Morris et al. (2020). Interest rates for 2015–2019 were estimated using these authors' methodology approximating the World Bank's own procedure. Countries were retroactively classified into the four lending categories based on their historical income levels in relation to the World Bank's Graduation Discussion Income (GDI) and assigned an interest rate based on the average of fixed- and variable-spread rates for their respective category, which was then added to the contemporaneous LIBOR.⁷ For all lenders, a dummy variable for infrastructure projects was created after qualitatively harmonizing sectors across lenders. Chinese loans were manually coded into one of the 11 World Bank Sectors.⁸ Projects in the following sectors and sub-sectors were then classified as infrastructure: Energy and Extractives (except Mining, and Oil and Gas), Transportation (except Public Administration), ICT Infrastructure, and Water/Sanitation/Waste (individually reviewed projects).

Results

Overall, the results provided in this section demonstrate that incorporating both political factors and pragmatic concerns significantly improve explanations of why LAC countries choose to borrow from Chinese banks versus the United States-backed World Bank. Table 3 presents qualitative results from the semi-structured interviews with policymakers, and Table 4 presents the quantitative results for the mixed-effects logistic regression models. Marginal effects plots for each of the models are included, with Figures 2–4 showing how the predicted probability of a loan being from a Chinese DFI changes over the range of a given independent variable, holding the other variables constant at their means. This section pairs the statistical findings with more detailed interview commentary to illuminate the interactions between the various factors and outline a sequence of decision-making.

The most common reason that interviewees gave for Ecuador's extensive borrowing from China was a desire to exit from the United States-led global financial system, including the World Bank and IMF. The importance of the project's sector was nearly as common, with interviewees

⁶Maturities and grace periods were too highly correlated to include both in the models. Grace periods were included due to their greater variation, indicating this may be a more meaningful way that borrowers can differentiate between lenders.

⁷The World Bank does not publish the historical fixed- and variable-spread data, so the current (as of October 2023) spreads were used in these estimates. This also replicates the methodology used in Morris et al. (2020).

⁸These include: Agriculture, Education, Energy and Extractives, Financial Sector, Health, Industry and Trade/Services, Information and Communication, Public Administration, Social Protection, Transportation, and Water/Sanitation/Waste.

Reasons to borrow from China	Interviewees		
Exit from US-led global financial system	ECU 1, ECU 4, ECU 5, ECU 7, ECU 12, ECU 16, ECU 18, ECU 20, ECU 23		
Project sector (energy, infrastructure)	ECU 3, ECU 4, ECU 5, ECU 8, ECU 12, ECU 18, ECU 19, ECU 28		
Loan amount	ECU 2, ECU 3, ECU 5, ECU 12, ECU 20, ECU 27		
Political ideology (left-right)	ECU 1, ECU 5, ECU 8, ECU 16, ECU 27		
Lack of access to other sources of credit	ECU 19, ECU 20, ECU 27, ECU 29		
Strong interest from Chinese companies	ECU 12, ECU 20, ECU 27		
Lack of political conditionality	ECU 12, ECU 20		
Expertise of Chinese companies	ECU 4, ECU 8		
Lack of Western interest	ECU 4		

Table 3. Coded Interview Results

referencing Ecuador's need for new energy generation projects and other types of infrastructure, such as transportation. Each of these factors was mentioned by nearly half of the interviewees. As Table 4 shows, countries' change in UN vote distance from the United States and the infrastructure dummy are both highly significant and positively related to the likelihood that a project will be financed with Chinese loans.

The next most cited factors were also a combination of political and pragmatic considerations: the loan amount and political ideology of the former Rafael Correa government. When interviewees referred to "ideology," there was overlap in two conceptualizations of the term. First, it often signified the state-led development model requiring large amounts of capital for public investment in major infrastructure projects. Second, it also meant a certain aversion to the marketbased global political economy headed by the United States and an affinity towards the pink tide leftist governments in LAC that were challenging this structure. The statistical models are only able to incorporate the former, but interview quotes provided throughout the section illustrate commentary on the latter. Several interviewees mentioned the lack of access or difficulty accessing alternative sources of credit, such as IMF loans or private bonds, as factors in their decisionmaking, mirroring the supply-side concern of lenders. The sovereign credit risk variable in the statistical analysis is significant across all model specifications, indicating that this remains influential even in the context of other political or pragmatic considerations.

Finally, interviewees discussed several factors that are not readily quantifiable for statistical analysis, including the levels of interest from Chinese companies and Western lenders in Ecuador's proposals, the types of conditionality that lenders impose, and the expertise that Chinese companies have in certain sectors. A former MPCEIP official explained that the "explicit announcement from Chinese officials of their interest... [in] being a source of public investment" was a key factor in Ecuador's selection of Chinese loans (ECU 20). Coupled with interest, interviewees cited Chinese companies' expertise and efficiency as positive factors because the financing typically incorporated direct contracting with Chinese companies to complete the project (ECU 4, ECU 8). In contrast, World Bank loans require a lengthy bidding process to identify companies to execute the project, which are often won by Chinese companies in the end (US GAO 2023).

It is well known that Chinese loans do not come with the same types of conditions as loans from the World Bank; one interviewee explained that one of the advantages of Chinese loans is that "there weren't policy conditionalities" associated with them (ECU 20). The same interviewee warned, however, that Chinese loans are "not free money" because they do come with commercial conditions such as buying Chinese products or using Chinese technology. Policymakers considered this tradeoff and decided that commercial conditionalities were more favorable for

12 Zara C. Albright

Table 4. Results of Likelihood Models of Lender

		Lender (China = 1, WB = 0)	
	Economic	Political	Project
log(GDP Per Capita)	2.818***	1.583**	-0.193
	(0.894)	(0.696)	(1.061)
Inflation	-0.061*	-0.032	-0.021
	(0.036)	(0.035)	(0.046)
Governance	-1.604*	-1.200*	0.010
	(0.854)	(0.617)	(1.200)
Trade with China %GDP	-0.005	-0.189	0.076
	(0.121)	(0.181)	(0.175)
Sov. Credit Risk	1.118***	0.779**	0.998**
	(0.307)	(0.343)	(0.445)
∆ Opinion of US		-0.109	
		(1.256)	
Party Left-Right Lean		-0.733***	
		(0.251)	
∆ UN Vote Distance—US		1.718**	
		(0.855)	
China Relative Power		0.303**	
		(0.137)	
Loan Amount (Scaled)			0.637**
			(0.161)
Grace Period			-0.893**
			(0.209)
nterest Rate			0.821**
			(0.355)
Infrastructure			2.080**
			(0.714)
Constant	-32.334***	-20.927**	-4.963
	(8.136)	(6.598)	(9.451)
N	514	508	366
Log Likelihood	-135.891	-128.466	-44.575
AIC	285.783	278.932	111.149
BIC	315.478	325.467	154.078

*p < .1; **p < .05; ***p < .01.

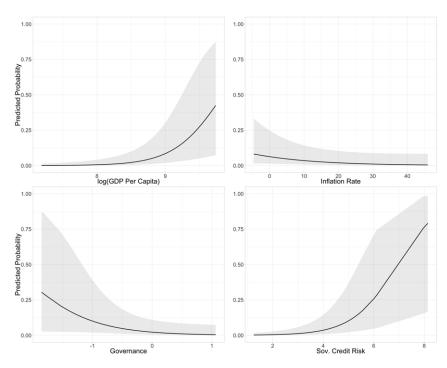


Figure 2. Marginal Effects of Significant Economic Variables.

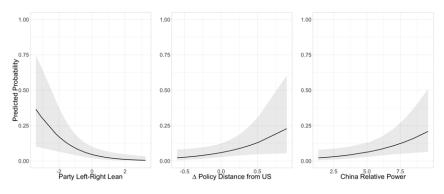


Figure 3. Marginal Effects of Significant Political Variables.

their domestic political dynamics. The rest of this section discusses the results of the regression models in context of additional interview responses.

The economic model (column 1 of Table 4) largely replicates the results of prior studies of the determinants of Chinese development finance, showing that economic stability and credit risk are significant drivers, namely that middle income countries with poorer credit ratings tend to borrow from China. Countries with higher GDP per capita and lower inflation, but poorer governance and creditworthiness, are more likely to borrow from China for a given project. A former MPCEIP official explained that Ecuador's "access to bond markets was affected by the non-payment of its debts" in 2008, limiting its alternative financing options (ECU 20). This suggests that a convergence of demand- and supply-side considerations, including both deliberate exit from and externally limited access to traditional finance, is responsible for Ecuador's borrowing patterns.

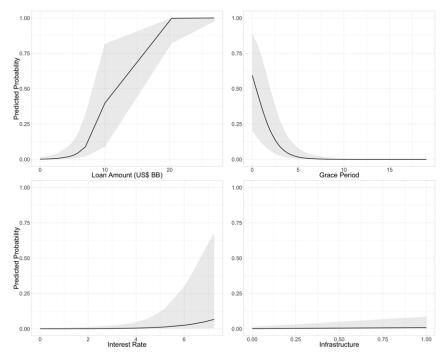


Figure 4. Marginal Effects of Significant Project Variables.

The sovereign credit risk is the only economic factor that retains significance across all three models.

The results of this first model depart from earlier findings in that trade with China is not a significant predictor for borrowing. Additionally, none of the interviewees mentioned trade with China as a factor in their decision-making. Indeed, one official argued that the notion of dependency on China was "incorrect" and instead cited Ecuador's imports from the United States in areas such as wheat and technology as being more influential in its policy decisions (ECU 5). These findings suggest that trade may be a key predictor for the amounts that China decides to lend but is not a factor for countries in deciding which lender to use. Figure 2 presents these results visually, showing how the probability of a country borrowing from China changes over the range of each independent variable, holding the others constant at their means.

The political model (column 2 of Table 4) demonstrates the importance of domestic and international political factors. The more leftist the political party in power at the time of a loan, the more likely a country is to borrow from China for a given project. Figure 3 illustrates that right-leaning parties have almost a zero percent probability of borrowing from China for a given project. Several interviewees highlighted the overwhelming influence of leftist political ideology for Ecuador's borrowing decisions, particularly during the ten years of Rafael Correa's presidency (ECU 1, ECU 3, ECU 8, ECU 5, ECU 19, ECU 16, ECU 20). An MREMH official stated that the ideological component was "stronger" than other factors (ECU 8), while a former MPCEIP official emphasized the "very, very political" nature of these decisions (ECU 20). A member of the National Assembly concluded that "Correa's socialist government" was the primary reason for Ecuador's significant debt to China (ECU 16). While Ecuador may be a somewhat extreme case of the influence of political ideology on borrowing decisions, the statistical results support the conclusion that the left-right lean of political parties is relevant across the region. Public opinion is not significantly related to borrowing, consistent with a former government official's statement that the public does not have much knowledge or influence in foreign policy (ECU 5).

The results of the international political variables provide insights into how geopolitical dynamics and development finance decisions interact. Both China's relative power and the change in vote distance from the United States are positive and significant. These results indicate that countries are making borrowing decisions based on *both* the material balance of power and their ideational positioning vis-à-vis the United States. As shown in Figure 3, the greater the movement away from the United States compared to the prior year, the more likely a country is to borrow from China; a one-unit increase (compared to zero change) in vote distance from the United States increases the probability of borrowing from China nearly fivefold.

These statistical results are supported by comments from several interviewees (ECU 1, ECU 7, ECU 19, ECU 20), illustrating that geopolitical considerations are present on the demand-side in addition to the supply side (Flores-Macías and Kreps 2013; Landry 2018). One former MPCEIP official declared that these decisions were "clearly" more about distancing from the United States, explaining "it was not embracing or pursuing China, but resistance, antipathy towards the US" (ECU 20). Another emphasized that at the beginning, China appeared as an "exit from the international monetary funds" (ECU 7). A former ambassador contextualized these comments by highlighting the association of these traditional lenders with the United States "because of the role the US has in the World Bank and International Monetary Fund" (ECU 2). These results indicate that alignment with China is not the key factor in borrowing decisions, but rather a desire to diversify both borrowing and international relations beyond the "hegemony of the US" (ECU 18, ECU 20).

Finally, the statistical and interview results demonstrate that pragmatic project considerations (column 3 of Table 4) are key to understanding LAC's borrowing decisions, especially the tradeoffs they're willing to make. For projects that need higher amounts of financing, countries are more likely to borrow from China. As Figure 4 shows, a \$10 billion loan has fairly even chances of coming from either lender, but a loan of \$20 billion has a nearly 100% probability of coming from China. A former MPCEIP official explained that borrowing from China is partly because traditional lenders "are never going to give us financing of the same magnitude as China" (ECU 20). Another put it succinctly: "China was a cash machine" that Ecuador could leverage (ECU 27).

Another key driver for LAC states' borrowing decisions is the project sector; when it involves building infrastructure, countries are significantly more likely to borrow from China. While only 10% of non-infrastructure loans came from China, 37% of infrastructure loans did. Existing literature has demonstrated this relationship can be explained by China's priorities (Gallagher 2021; Kaplan 2021), but interviews provide evidence that LAC countries are strategically allocating their projects. Multiple MREMH officials explained that Ecuador had significant energy deficiencies and sought to meet them through renewable, hydroelectric energy (ECU 3, ECU 4, ECU 8). These priorities were identified in national plans prior to China taking a growing role in project financing (ECU 19, ECU 27). China's financing was "absolutely key" to accomplishing this goal (ECU 5). A former ambassador emphasized the different advantages of lending countries, where the United States and Europe no longer have the capacity to build projects such as dams, but "China does do it, China is interested" in these projects (ECU 4), again indicating that borrowers see the package deal of financing and contractors as an asset.

Loans with shorter grace periods and higher interest rates are also more likely to have been from Chinese DFIs. This finding clearly reflects China's preferences as a lender. Interview evidence is illustrative in explaining why countries are willing to accept these less favorable terms: high-level political preferences for loans from China over the World Bank (ECU 5, ECU 18, ECU 20, ECU 28). The negotiation of terms such as interest rates, grace periods, and maturities occurs only *after* political leaders have identified a preferred lender. In Ecuador, the MEF debt committee led these negotiations, and the political constraints they faced are consistent with prior research demonstrating the limits on technocrats from ideologically driven actors (Cormier 2024).

This sequencing of demand-side factors is key to understanding borrowing outcomes. Interviews indicated that the political factors identified in this article—party ideology and an exit from the United States-led multilaterals—play a greater role at the beginning of the process, while more pragmatic considerations such as the type and terms of financing have more influence later. At an international level, Ecuador first sought an alternative to borrowing from the World Bank and IMF where the United States has the "strongest voice" (ECU 18); it was not specifically China that they were pursuing (ECU 20). Domestically, the "project requirements come from the Ministry of Foreign Affairs," where delegations on official visits to potential lenders seek financing for different projects (ECU 28). An official from Correa's governments emphasized the interaction of political considerations and loan amounts, explaining that the political aspects of loan negotiations come "at the beginning when we're talking about the scale of financing" (ECU 5).

Once political actors and interests had initiated the borrowing process, the MEF debt committee led the negotiations, only calling on the Ecuadorian embassy in China and MREMH when they hit an obstacle. Interviewees largely agreed that when it comes to the specifics of the loan terms, such as the interest rate and repayment scheme, the MEF handles them (ECU 5, ECU 7, ECU 12, ECU 29). A former official described the MEF's debt committee's consideration of factors such as the average cost of existing debt, the operational cost of the proposed loan, historical borrowing limits, and available market-based options (ECU 5). One of the advantages interviewees cited of negotiating with China was the lack of political conditionalities (ECU 12, ECU 20). However, commercial conditionalities did present challenges during negotiations. In these instances, "when [the MEF] needed support, they called us" at the MREMH to use diplomatic channels (ECU 12), again suggesting a central role for high-level political actors. An official familiar with the negotiation process stated that contrary to the perception that China will easily lend to any country, accessing credit from Chinese DFIs was "very difficult" (ECU 4). Interviewees cited Chinese DFIs' insurance requirements (ECU 4), commercial interests (ECU 12), and desire to charge high interest rates "without going beyond what the [borrowing] country could pay" to ensure a return on their investment (ECU 27). On the other hand, Ecuador insisted that a "limit of 20-25%" of any project workforce could come from China, with most jobs reserved for the local labor force, a condition that interviewees perceived as frustrating to China's negotiators (ECU 3, ECU 12).

Finally, the results demonstrate that in development finance, great powers do not dictate terms to their borrowers. One MREMH official said that observers often conclude that their borrowing from and close relations with China were due to "pressure from China, but it was not like that" (ECU 1). Another MREMH official explained that China has been "very receptive to our requests" for financing, challenging the argument that Chinese loans are pushed onto developing countries (ECU 3). A former ambassador argued that many of these criticisms neglect to consider the global context confronting Ecuador and other developing economies in the wake of the 2008 financial crisis that "slammed the capitalist-Western world" (ECU 4). In that moment, when Ecuador needed financing for its national energy plan, China was able to not only offer capital, but also "technology and companies." Even in this challenging global context, a member of the National Assembly emphasized that the "US did not abandon us . . . Correa threw them out" (ECU 16). An official from the Correa government described this strategy as "diversification to achieve our objectives" (ECU 5). Even interviewees who were highly critical of the Correa governments' decisions to borrow heavily from China acknowledged that this was at least partly a deliberate choice after "fighting with the US, IMF, and World Bank" (ECU 19).

These comments underscore the necessity of combining both supply- and demand-side factors to achieve a full explanation of China's development finance in LAC. Lenders and borrowers factor in sovereign credit risk, but also consider project-specific needs such as the amount of financing, the cost of the loan, and whether the lender and potential executing companies have the requisite interest and experience. Framing these pragmatic concerns are the domestic and international political environments, where a left-leaning party may be more inclined to borrow from China, especially when officials seek to reduce their dependency on United States-led DFIs.

Conclusion

This article set out to empirically analyze the political and pragmatic determinants of Chinese development finance in LAC. Prior work on this question has emphasized China's preferences as a lender, with scholars only recently beginning to incorporate LAC states' agency into the equation. This article bridges literature on the determinants of Chinese development finance, LAC foreign policy, and power transition theories. It shows that domestic politics within borrowing countries, their foreign policy alignment with major powers, and their specific project goals are all significant predictors of their borrowing decisions. Political parties with a more leftist lean are more likely to finance development projects with loans from Chinese banks. Beyond simply bandwagoning with China, countries seek to diversify beyond United States-led financial institutions. Finally, pragmatic considerations such as the amount of available financing and the project sector are very strong predictors for where a state will borrow.

These findings do not negate the role of lenders' preferences and external limits placed on borrowing countries, but they do demonstrate that borrowers hold and express preferences that are an additional and important part of the story explaining China's development finance. These demand- and supply-side factors are often complementary, as in the case of Ecuador, where it faced challenges to accessing external market-based finance, but it also sought to intentionally reduce its reliance on what policymakers saw as a United States-led hegemonic financial system. Incorporating supplementary interview evidence from Ecuador study bolsters the theoretical lens of borrower agency that is more complicated to achieve in the statistical analysis, due to these complementary dynamics.

This article has contributed a more nuanced picture of the drivers of China's development finance, especially the micro-level insights into the decision-making process within borrowing countries. It shows that the story is not a simple case of countries taking whatever they can get, even for countries like Ecuador with constraints on their access to financing. The findings have important implications for understanding how developing countries navigate power transitions, a key question for the prospects of global stability in the coming decades as the United States and China compete for global influence both with and beyond development finance.

Supplementary material. To view supplementary material for this article, please visit https://doi.org/10.1017/lap.2024.54

Acknowledgments and Funding information. I am grateful to Rebecca Ray, Kevin Gallagher, all the Global China Fellows, and two anonymous reviewers for their insightful feedback. Special thanks to Lauren Mattioli, Catherine Abou-Khalil, Chas Walker, and Si Wu for comments on the early versions. The research for this working article was completed with grants from the Boston University Graduate Research Abroad Fellowship and the Boston University Center for Latin American Studies David Scott Palmer Grant.

Competing interests. The author declares none.

References

- Aguas, Lourdes, and Stephen Pampinella. 2022. The Embodiment of Hegemony: Diplomatic Practices in the Ecuadorian Foreign Ministry. *International Studies Quarterly* 66, 2: 1–13. https://doi.org/10.1093/isq/sqac014.
- Bailey, Michael A., Anton Strezhnev, and Erik Voeten. 2017. Estimating Dynamic State Preferences from United Nations Voting Data. *Journal of Conflict Resolution* 61, 2: 430–56. https://doi.org/10.1177/0022002715595700.
- Ballard-Rosa, Cameron, Layna Mosley, and Rachel L. Wellhausen. 2022. Coming to Terms: The Politics of Sovereign Bond Denomination. *International Organization* 76, 1: 32–69. https://doi.org/10.1017/S0020818321000357.
- Beckley, Michael. 2018. The Power of Nations: Measuring What Matters. *International Security* 43, 2: 7–44. https://doi.org/ 10.1162/isec_a_00328.
- Blair, Robert A, Samantha Custer, and Philip Roessler. 2022. Dueling Aid Regimes: A Conjoint Survey Experiment on Elites' Development Finance Preferences in 141 Low- and Middle-Income Countries. Working Paper 119. AidData.
- Brand, Alexander, Susan McEwen-Fial, and Wolfgang Muno. 2015. An "Authoritarian Nexus"? China's Alleged Special Relationship with Autocratic States in Latin America. European Review of Latin American and Caribbean Studies 99: 7–28.

- Brito Munita, Juan Ignacio, and Francisco Javier Tagle Montt. 2023. Despliegue del poder blando chino en América Latina y recepción en los países de la región. UNISCI Journal 21, 61: 111–45. https://doi.org/10.31439/UNISCI-159.
- Brown, Violet A. 2021. An Introduction to Linear Mixed-Effects Modeling in R. Advances in Methods and Practices in Psychological Science 4, 1: 1–19.
- Brown, William, and Sophie Harman, eds. 2013. African Agency in International Politics. Routledge Studies on African Politics and International Relations. New York: Routledge.
- Bunte, Jonas B. 2019. Raise the Debt: How Developing Countries Choose Their Creditors. New York: Oxford University Press.
- Coelho Farias De Souza, André Luiz, Clayton M Cunha Filho, and Vinicius Santos. 2020. Changes in the Foreign Policy of Bolivia and Ecuador: Domestic and International Conditions. *Brazilian Political Science Review* 14, 3: e0008. https://doi.o rg/10.1590/1981-3821202000030004.
- Cormier, Ben. 2024. How Governments Borrow: Partisan Politics, Constrained Institutions, and Sovereign Debt in Emerging Markets. Oxford: Oxford University Press. https://academic.oup.com/book/56314.
- Corporación Latinobarómetro. 2020. Latínobarómetro serie de tiempo (1995-2020). Santiago, Chile: Corporación Latinobarómetro. https://www.latinobarometro.org/latContents.jsp.
- Custer, S., A. Dreher, T. B. Elston, A. Fuchs, S. Ghose, J. Lin, A. Malik, et al. 2021. Tracking Chinese Development Finance: An Application of AidData's TUFF 2.0 Methodology. Williamsburg, VA: AidData at William & Mary.
- **Dollar, David.** 2018. Is China's Development Finance a Challenge to the International Order? *Asian Economic Policy Review* **13**, 2: 283–98. https://doi.org/10.1111/aepr.12229.
- Dreher, Axel, and Andreas Fuchs. 2015. Rogue Aid? An Empirical Analysis of China's Aid Allocation. Canadian Journal of Economics/Revue Canadienne d'économique 48, 3: 988–1023. https://doi.org/10.1111/caje.12166.
- Dreher, Axel, Andreas Fuchs, Austin Strange, and Michael Tierney. 2022. Banking on Beijing: The Aims and Impacts of China's Overseas Development Program. Cambridge: Cambridge University Press.
- Eichenauer, Vera Z., Andreas Fuchs, and Lutz Brückner. 2021. The Effects of Trade, Aid, and Investment on China's Image in Latin America. *Journal of Comparative Economics* 49, 2: 483–98. https://doi.org/10.1016/j.jce. 2020.08.005.
- Ellis, R. Evan. 2011. Chinese Soft Power in Latin America: A Case Study. Joint Forces Quarterly 60, 1: 85-91.
- Flores-Macías, Gustavo, and Sarah Kreps. 2013. The Foreign Policy Consequences of Trade: China's Commercial Relations with Africa and Latin America, 1992–2006. The Journal of Politics 75, 2: 357–71.
- Fortin, Carlos, Jorge Heine, and Carlos Ominami, eds. 2021. El no alineamiento activo y América Latina: una doctrina para el nuevo siglo. Santiago de Chile: Catalonia.
- Foyle, Douglas C. 1999. Counting the Public In: Presidents, Public Opinion, and Foreign Policy. Power, Conflict, and Democracy. New York: Columbia University Press.
- Gachúz Maya, Juan Carlos, and Francisco Urdinez. 2022. Geopolitics and Geoeconomics in the China–Latin American Relations in the Context of the US–China Trade War and the COVID-19 Pandemic. *Journal of Current Chinese Affairs* 51, 1: 3–12. https://doi.org/10.1177/18681026221098770.
- Gallagher, Kelly Sims, Rishikesh Bhandary, Easwaran Narassimhan, and Quy Tam Nguyen. 2021. Banking on Coal? Drivers of Demand for Chinese Overseas Investments in Coal in Bangladesh, India, Indonesia and Vietnam. *Energy Research & Social Science* 71: 101827. https://doi.org/10.1016/j.erss.2020.101827.
- Gallagher, Kevin P. 2016. The China Triangle: Latin America's China Boom and the Fate of the Washington Consensus. New York: Oxford University Press.
- Gallagher, Kevin P. 2021. Chinese Development Finance in the Americas. In Southern-Led Development Finance: Solutions from the Global South, ed. Diana Barrowclough, Kevin P. Gallagher, and Richard Kozul-Wright, 1st ed. Rethinking Development (New York: Routledge).
- Gallagher, Kevin P., and Fei Yuan. 2017. Standardizing Sustainable Development: A Comparison of Development Banks in the Americas. *The Journal of Environment & Development* 26, 3: 243–71. https://doi.org/10.1177/1070496517720711.
- Gehlbach, Scott. 2006. A Formal Model of Exit and Voice. Rationality and Society 18, 4: 395–418. https://doi.org/10.1177/ 1043463106070280.
- Gerring, John. 2017. Techniques for Choosing Cases. In Case Study Research: Principles and Practices. New York: Cambridge University Press.
- Hirschman, Albert O. 1970. Exit, Voice, and Loyalty: Responses to Decline in Firms, Organizations, and States. Cambridge, MA: Harvard University Press.
- Humphrey, Chris, and Katharina Michaelowa. 2013. Shopping for Development: Multilateral Lending, Shareholder Composition and Borrower Preferences. World Development 44: 142–55. https://doi.org/10.1016/j.worlddev.2012.12.007.
- Hwang, Jyhjong. 2021. An Offer You Can Refuse: A Host Country's Strategic Allocation of Development Financing. *Daedalus* **150**, 4: 194–219. https://doi.org/10.1162/daed_a_01880.
- Jenkins, Rhys. 2018. *How China Is Reshaping the Global Economy: Development Impacts in Africa and Latin America*. Oxford: Oxford University Press.
- Kaplan, Stephen B. 2021. Globalizing Patient Capital: The Political Economy of Chinese Finance in the Americas. Cambridge: Cambridge University Press.

- Kertzer, Joshua D., and Thomas Zeitzoff. 2017. A Bottom-Up Theory of Public Opinion about Foreign Policy. American Journal of Political Science 61, 3: 543–58. https://doi.org/10.1111/ajps.12314.
- Kuik, Cheng-Chwee. 2021. Asymmetry and Authority: Theorizing Southeast Asian Responses to China's Belt and Road Initiative. Asian Perspective 45, 2: 255–76. https://doi.org/10.1353/apr.2021.0000.
- Kydd, Andrew. 2020. Switching Sides: Changing Power, Alliance Choices and US-China-Russia Relations. International Politics 57, 5: 855–84. https://doi.org/10.1057/s41311-020-00225-9.
- Landry, David G. 2018. Comparing the Determinants of Western and Chinese Development Finance Flows to Africa. Working Paper 2018/21. Washington, DC: China Africa Research Initiative, School of Advanced International Studies, Johns Hopkins University.
- Li, Zhongshu, Kevin P. Gallagher, Xu Chen, Jiahai Yuan, and Denise L. Mauzerall. 2022. Pushing out or Pulling in? The Determinants of Chinese Energy Finance in Developing Countries. Energy Research & Social Science 86: 102441. https:// doi.org/10.1016/j.erss.2021.102441.
- Lindberg, Staffan. I., Nils Düpont, Masaaki Higashijima, Yaman Berker Kavasoglu, Kyle L. Marquardt, Michael Bernhard, Holger Döring, et al. 2022. "Varieties of Party Identity and Organization (V–Party) Dataset V2." Varieties of Democracy (V–Dem) Project. https://doi.org/10.23696/VPARTYDSV2.
- Malik, Ammar A., Bradley Parks, Brooke Russell, Joyce Jiahui Lin, Katherine Walsh, Kyra Solomon, Sheng Zhang, Thai-Binh Elston, and Seth Goodman. 2021. Banking on the Belt and Road: Insights from a New Global Dataset of 13,427 Chinese Development Projects. Williamsburg, VA: AidData at William & Mary.
- Méndez, Álvaro, and Chris Alden. 2021. China in Panama: From Peripheral Diplomacy to Grand Strategy. Geopolitics 26, 3: 838–60. https://doi.org/10.1080/14650045.2019.1657413.
- Morris, Scott, Brad Parks, and Alysha Gardner. 2020. Chinese and World Bank Lending Terms: A Systematic Comparison Across 157 Countries and 15 Years. CGD Policy Paper 170. Washington, D.C: Center for Global Development.
- Mosley, Layna, and B. Peter Rosendorff. 2023. Government Choices of Debt Instruments. International Studies Quarterly 67, 2: sqad030. https://doi.org/10.1093/isq/sqad030.
- Nedopil, Christoph. 2022. Countries of the Belt and Road Initiative. Green Finance and Development Center, Fudan University. https://greenfdc.org/countries-of-the-belt-and-road-initiative-bri/.
- Pemstein, Daniel, Kyle L. Marquardt, Eitan Tzelgov, Yi-tang Wang, Juraj Medzihorsky, Joshua Krusell, Farhad Miri, and Johannes von Römer. 2020. The V-Dem Measurement Model: Latent Variable Analysis for Cross-National and Cross-Temporal Expert-Coded Data. 21, 5th ed. V-Dem Working Paper (University of Gothenburg: Varieties of Democracy Institute).
- People's Republic of China. 2008. China's Policy Paper on Latin America and the Caribbean. https://china.usc.edu/chinas-policy-paper-latin-america-and-caribbean. Accessed March 22, 2023.
- Ray, Rebecca. 2020. Sustainable Development for People or with People? Safeguards and Infrastructure-Related Deforestation in the Andean Amazon, 2000–2015. In *Development Banks and Sustainability in the Andean Amazon*, ed. Rebecca Ray, Kevin P. Gallagher, and Cynthia Sanborn. Routledge Studies in Latin American Development. New York: Routledge. 102–34.
- **Ray, Rebecca.** 2021. Who Controls Multilateral Development Finance? *Global Governance: A Review of Multilateralism and International Organizations* 27, 1: 118–43. https://doi.org/10.1163/19426720-02701006.
- Ray, Rebecca, and Margaret Myers. 2023. Chinese Loans to Latin America and the Caribbean Database. Washington, DC: Inter-American Dialogue. https://www.thedialogue.org/maplist/.
- Russell, Roberto, and Juan Gabriel Tokatlian. 2013. América Latina y su gran estrategia: entre la aquiescencia y la autonomía. *Revista CIDOB d'Afers Internacionals* 104: 157–80.
- Sánchez, Leandro Enrique. 2011. Claves para comprender la política exterior reciente de Ecuador. *Cuadernos sobre Relaciones Internacionales, Regionalismo y Desarrollo* 6, 12: 123–43.
- Schweller, Randall L. 1994. Bandwagoning for Profit: Bringing the Revisionist State Back In. *International Security* **19**, 1: 72. https://doi.org/10.2307/2539149.
- Sommet, Nicolas, and Davide Morselli. 2017. Keep Calm and Learn Multilevel Logistic Modeling: A Simplified Three-Step Procedure Using Stata, R, Mplus, and SPSS. *International Review of Social Psychology* 30, 1: 203–18. https://doi.org/10. 5334/irsp.90.
- Telias, Diego, and Francisco Urdínez. 2022. China's Foreign Aid Political Drivers: Lessons from a Novel Dataset of Mask Diplomacy in Latin America during the COVID-19 Pandemic. *Journal of Current Chinese Affairs* 51, 1: 108–36. https://doi.org/10.1177/18681026211020763.
- Urdinez, Francisco, Fernando Mouron, Luis L. Schenoni, and Amândo J. de Oliveira. 2016. Chinese Economic Statecraft and U.S. Hegemony in Latin America: An Empirical Analysis, 2003–2014. *Latin American Politics and Society* 58, 4: 3–30.
- US GAO. 2023. World Bank: Borrower Countries' Contracts to Businesses in the U.S. and to Entities Potentially on U.S. Sanctions or Other Lists of Concern. GAO-23-105543. Washington, DC: United States Government Accountability Office. https://www.gao.gov/assets/gao-23-105543.pdf. Accessed September 12, 2024.

Villavicencio Valencia, Fernando, Luis Bruno Segovia Mejía, and Pedro Ramiro Velasco Erazo. 2022. Informe de fiscalización sobre el proyecto hidroeléctrico Coca Codo Sinclair. Quito: Asamblea Nacional de la República del Ecuador.
Walt, Stephen M. 1987. The Origins of Alliances. Ithaca: Cornell University Press.

Waltz, Kenneth Neal. 1979. Theory of International Politics. New York: Random House.

- Wilkinson, Hope. 2021. Explainer: B3W vs BRI in Latin America. Americas Society/Council of the Americas. https://www.ascoa.org/articles/explainer-b3w-vs-bri-latin-america. Accessed June 7, 2024.
- World Bank. 2016. Ecuador—Country Engagement Note for the Period FY2016-2017 (English). 100012. Washington, DC: World Bank Group. http://documents.worldbank.org/curated/en/537161468187127651/Ecuador-Country-engagement-no te-for-the-period-FY2016-2017. Accessed September 11, 2024.
- World Bank. 2022. Approach Paper: Ecuador Country Program Evaluation. Washington, DC: Independent Evaluation Group, World Bank. https://ieg.worldbankgroup.org/sites/default/files/Data/reports/ap_ecuador-cpe.pdf. Accessed September 11, 2024.
- World Bank. 2024. The World Bank Group in Ecuador: Country Program Evaluation, Fiscal Years 2008–22. Washington, DC: Independent Evaluation Group, World Bank. https://ieg.worldbankgroup.org/evaluations/world-bank-group-ecuador. Accessed September 11, 2024.
- Zanoni, Wladimir, Emily Díaz, Jorge Paredes, Leandro Gaston Andrian, and Juan Lorenzo Maldonado. 2024. Emerging Markets Bond Index Performance and Sovereign Default: The Case of Ecuador. Inter-American Development Bank. https://doi.org/10.18235/0005676.
- Zapata, Sandra, and Aldo Adrián Martínez-Hernández. 2020. La política exterior latinoamericana ante la potencia hegemónica de Estados Unidos y la potencia emergente de China. *Colombia Internacional* 104: 63–93. https://doi.org/10. 7440/colombiaint104.2020.03.
- Zelicovich, Julieta, and Patricio Yamin. 2024. "Carrots or Sticks? Analyzing the Application of US Economic Statecraft towards Latin American Engagement with China." *Latin American Politics and Society*, 1–20.

Cite this article: Albright ZC (2025). The Political and Pragmatic Determinants of Chinese Development Finance in Latin America and the Caribbean, 2008–2019. Latin American Politics and Society. https://doi.org/10.1017/lap.2024.54