doi:10.1017/S0003055424000352 © The Author(s), 2024. Published by Cambridge University Press on behalf of American Political Science Association. This is an Open Access article, distributed under the terms of the Creative Commons Attribution licence (http://creativecommons.org/licenses/by/4.0), which permits unrestricted re-use, distribution and reproduction, provided the original article is properly cited.

In the Eye of the Storm: Hurricanes, Climate Migration, and Climate Attitudes

SABRINA B. ARIAS Princeton University, United States
CHRISTOPHER W. BLAIR Princeton University, United States

limate disasters raise the salience of climate change's negative consequences, including climate-induced migration. Policy action to address climate displacement is especially contentious in the United States, where weak support for tackling climate change intersects with high opposition to migration. Do climate disasters foster receptivity toward climate migrants and broader willingness to combat climate change? To study this question, we leverage the occurrence of Hurricane Ian during fielding of a preregistered survey in autumn 2022. Hurricane exposure increased concern about and support for policies to address climate migration. Hurricane exposure also increased support for climate action and belief in anthropogenic climate change. Effects of hurricane exposure cross-cut partisanship, education, age, and other important correlates of climate attitudes but decay within 6 months. Together, these results suggest that climate disasters may briefly increase favorability toward climate migrants and climate policy action but are unlikely to durably mobilize support even in severely impacted areas.

INTRODUCTION

ow does personal experience of climate change shape political attitudes and behav-Lior? Since 2017, climate disasters in the United States have displaced more than 5 million people, killed 4,500, and caused \$765 billion in damages (Krieger 2022). Worldwide, disasters take a daily toll of 12,000 people displaced, 115 killed, and \$202 million in infrastructural damage (Douris and Kim 2021). These costs underscore the pressing consequences of climate change for political, social, and economic well-being. By rendering climate change visible and immediate, disasters may help overcome barriers to climate action. A burgeoning literature examines the effects of these disasters on climate attitudes (Bergquist and Warshaw 2019; Egan and Mullin 2012; Whitmarsh 2008), mitigation (Baccini and Leemann 2021) and adaptation policies (Healy and Malhotra 2009), and pro-environment voting (Garside and Zhai 2022; Hazlett and Mildenberger 2020), consumption (Spence et al. 2011), and collective action (Boudet et al. 2020).

We extend this literature by offering the first exploration of how climate disasters shape attitudes on

Corresponding author: Sabrina B. Arias [0], Postdoctoral Fellow, Niehaus Center for Globalization and Governance, Princeton University, United States, sarias@princeton.edu.

Christopher W. Blair , Assistant Professor, Department of Politics, Princeton University, United States, chris.blair@princeton.edu. Author names are in alphabetical order with equal authorship implied.

Received: August 20, 2023; revised: December 11, 2023; accepted: March 11, 2024. First published online: April 29, 2024.

climate-induced migration.¹ This represents a central question for climate and migration policymaking given the massive expected scale of climate-driven displacement. Rigaud et al. (2018) anticipate 143-million climate migrants worldwide by 2050. Likewise, Xu et al. (2020) estimate that 1.5-billion people may be climate-displaced from the Global South by 2070. At this scale, aggressive climate mitigation may be the only way to avert mass displacement (Marotzke, Semmann, and Milinski 2020). While most contemporary climate migration occurs in the Global South, developed countries are also vulnerable. Several million Americans have been displaced by environmental disasters since 2005. Our findings bear directly on how Americans might respond to climate-displaced people in their communities.

Understanding climate migration attitudes and how these are affected by climate disasters is also theoretically important. First, evidence suggests climate migrants are viewed distinctly from other categories of

¹ We use the terms "climate migration," "climate-induced migration," and "climate displacement" interchangeably. Following the International Organization for Migration, we define climate migrants as people "who, for compelling reasons of sudden or progressive changes in the environment that adversely affect their lives or living conditions, are obliged to leave their habitual homes, or choose to do so, either temporarily or permanently, and who move either within their country or abroad" (Brown 2008, 15). This conceptualization links closely with our description of climate migration in the survey text (Section SI-9): "the movement of people within and between countries because of changes in climate patterns, including extreme weather events." We specifically examine hurricane-induced displacement—the most common type of internal and international climate migration in the United States (Mahajan and Yang 2020). The supplementary materials denoted by A- are available on the APSR website. Additional supplementary materials denoted by SI- and D- are available in our replication package on the APSR Dataverse (Arias and Blair 2024).

migrants like refugees (Arias and Blair 2022; Spilker et al. 2020). Disentangling the microfoundations of attitudes on climate migration contributes to broader theory-building about the social-psychological underpinnings of migration attitudes (Verkuyten, Mepham, and Kros 2018) and to our understanding of the generalizability of models of migration attitudes (Hainmueller and Hopkins 2014). Second, climate migration attitudes are distinct from belief in anthropogenic climate change or support for climate action (Arias and Blair 2022). By studying attitudes on climate migration, mitigation, and science in one setting, this article helps clarify common causes of these beliefs. This effort is important for crafting general theories of climate attitudes, which requires integrating research about climate change beliefs with broader attention to perceptions of climate change's human impacts (Hornsey et al. 2016).

Third, our analyses bear on a larger literature on disaster exposure and retrospection, which considers whether citizens respond rationally to exogenous phenomena like hurricanes (e.g., Gasper and Reeves 2011; Heersink, Peterson, and Jenkins 2017). If people are reflexively influenced by events beyond politicians' control, "blind" retrospection might short-circuit democratic accountability (Achen and Bartels 2016; Busby, Druckman, and Fredendall 2017), incentivizing politicians to eschew optimal policies (Bechtel and Hainmueller 2011; Healy and Malhotra 2009). Existing scholarship offers relevant evidence on myopia in climate change mitigation (Stokes 2016) and adaptation policymaking (Anderson, DeLeo, and Taylor 2023; Bechtel and Mannino 2021) but has not considered climate migration. We offer new evidence on citizens' responses to climate displacement following disasters —responses that shape policies on preparedness, relief, and integration.

To assess the causal effect of disaster exposure on attitudes toward climate migration and climate change, we leverage a preregistered, difference-in-differences design enabled by Hurricane Ian. Ian made landfall in Florida on September 28, 2022, and caused mass devastation. The storm was the third costliest disaster in U.S. history, killing 155 people, displacing more than 50,000, and causing \$113 billion in damages (Krieger 2022).2 Hurricane Ian interrupted a high-frequency survey we fielded in Florida, Louisiana, Texas, and North Carolina between August 11 and October 28, 2022. Pairing our representative survey with remotely sensed, climatological microdata, we estimate the causal effect of Hurricane Ian on five main outcomes: (1) the salience and importance of climate migration, (2) support for policies to assist climate migrants, (3) the salience and importance of climate change, (4) support for policies to address climate change, and (5) climate science beliefs. We also fielded a follow-up survey in March 2023 to probe the durability of Hurricane Ian's impacts.

We document several important findings. First, hurricane exposure heightened the salience of climate migration and support for policies to assist climate migrants. In severely impacted counties, these positive effects lasted at least 1 month and cross-cut partisanship, gender, education, age, and other important correlates of climate attitudes. Second, hurricane exposure increased the perceived importance of and willingness to tackle climate change. Respondents in hard-hit areas became more supportive of costly policies for climate adaptation and mitigation. Evidence from voting on climate-related ballot initiatives in Florida corroborates our attitudinal findings. Third, hurricane exposure increased belief in climate science, including acknowledgement of climate change's anthropogenic causes and link to hurricanes. Fourth, the effects of hurricane exposure were short-lived. A survey 6 months after Hurricane Ian revealed no persistent effects. This suggests that while disasters may open brief windows for climate action, they are unlikely to mobilize durable

This research article thus makes three major contributions to the broader literature. First, we offer the only evidence that climate disasters mobilize support for policies to address climate migration. Shifting attention to climate displacement is of critical importance since its near-term scale is large and the microfoundations of public opinion on climate migration are poorly understood (Arias and Blair 2022; Spilker et al. 2020). By demonstrating the mobilizing effect of climate disasters on climate migration beliefs, this article extends findings from other settings about how personal and familial trauma can mobilize prosocial migration attitudes (Hartman and Morse 2020; Williamson et al. 2021). Our evidence is consistent with a political-psychological model of attitude formation based on visceral experiences that has only recently been applied in climate scholarship (Egan and Mullin 2012; 2017). Our findings also suggest citizens respond rationally to disasters, increasing political pressure to address the causes and consequences of extreme climatic events through sensible policymaking (Ashworth, de Mesquita, and Friedenberg 2018; Gasper and Reeves 2011), at least in the short term. Second, we study the consequences of disasters in a hard case—the American South—which is at severe risk from climate change but remains a bastion of climate-skeptic, anti-migrant politics. Studying the impact of hurricanes in a setting where climate skepticism intersects with migration opposition illuminates key barriers to and possibilities for climate migration policymaking. Third, by leveraging a preregistered, quasi-experimental design, we contribute causal evidence about the effect of climate disasters on climate beliefs.³ This is important because mixed evidence on the consequences of climate change for political attitudes and behavior owes largely to measurement differences across studies (Howe et al. 2019). Credible research designs are needed to identify

² Ian was the deadliest storm in Florida since 1935, the deadliest U.S. hurricane since Katrina in 2005, and the costliest disaster of 2022

³ See also, e.g., Hazlett and Mildenberger (2020).

viable pathways for pro-climate policymaking and coalition-building.

PUBLIC OPINION ON CLIMATE CHANGE

Existing research identifies three major correlates of climate attitudes: demographics, risk perceptions, and personal experiences (Egan and Mullin 2017; Hornsey et al. 2016). In addition to shaping individual perceptions about climate mitigation, these factors also affect whether and how individuals attribute extreme weather to the effects of climate change (Ogunbode et al. 2019). Among the U.S. public, partisanship, education, and gender are the strongest demographic predictors of climate beliefs. The effect of partisanship is unsurprising given polarization of elite rhetoric and trust in science (McCright and Dunlap 2011). Numerous studies show liberals are more supportive of climate change mitigation (Boudet et al. 2020; Hazlett and Mildenberger 2020). Similarly, women (Bush and Clayton 2023; Leiserowitz 2006) and better-educated individuals (Hornsey et al. 2016) are more likely to believe in climate change and support mitigation.

Beyond demographics, risk perceptions—subjective judgments of threat—also influence climate attitudes. Given the long-standing, diffuse threat posed by climate change, values and worldviews powerfully shape climate risk perceptions (Leiserowitz 2006). For instance, people who value hierarchical social organization are less supportive of climate mitigation (Hornsey et al. 2016). Likewise, empaths are more supportive of addressing climate displacement (Arias and Blair 2022). Beyond affect, risk perceptions are also shaped by geographic vulnerability and personal experiences. In particular, experiences of extreme weather are associated with increasing belief in climate change (Bergquist and Warshaw 2019; Brody et al. 2008; Howe et al. 2019; Sambrook et al. 2021). In this article, we focus on the attitudinal consequences of Hurricane Ian.

Attitudinal Consequences of Climate Disasters

How do experiences with the effects of climate change—such as extreme weather and climate disasters—affect climate attitudes? A large literature on this question yields mixed findings (Howe et al. 2019); however, on balance most evidence suggests exposure to climate disasters increases climate concern and support for pro-climate policies.

For one, experiences of climate disasters underscore the high costs of climate change for affected populations. By concretizing otherwise abstract risks (Konisky, Hughes, and Kaylor 2016; Weber 2006), extreme storms and disasters focus attention on the dire and immediate consequences of unmitigated warming. Put differently, through direct personal experience, beliefs about climate change and its associated costs become more certain. In this way, physical vulnerability to the effects of climate change increases climate risk perceptions (Brody et al. 2008).

The occurrence of extreme weather can also prime climate-related issues, increasing their salience in individuals' minds (Zanocco et al. 2018) and broader public discourse (Boudet et al. 2020). By forcing people to reflect on the consequences of climate change and anchoring peoples' perceptions of those consequences to their own lived experiences, climate disasters may foster pro-climate opinion. Exposure to diverse disasters —including wildfires (Hazlett and Mildenberger 2020), heat waves (Egan and Mullin 2012), floods (Demski et al. 2017), and hurricanes (Bergquist, Nilsson, and Wesley Schultz 2019; Sloggy et al. 2021)—fosters belief in and support for mitigating climate change. Individuals without direct experiences of climate disasters but who reside in climate-vulnerable localities also become more supportive of climate mitigation as a result of their physical proximity to climate-related threats (Bergquist and Warshaw 2019; Brody et al. 2008).

Nor does personal experience with climate disasters only affect climate *attitudes*; research also finds that climate disasters shape political *behavior*. For example, floods (Spence et al. 2011) and smog (Whitmarsh 2008) increase engagement in climate mitigation actions like energy saving. Recent work further suggests that exposure to climate disasters increases the likelihood of voting for pro-environmental candidates, parties, and ballot initiatives (Hazlett and Mildenberger 2020; Visconti 2022). For instance, 2021 floods in Germany increased voting for the Green Party (Garside and Zhai 2022).

To be sure, the consequences of extreme weather for climate attitudes are not wholly positive. The impacts of disasters are often substantively small (Hornsey et al. 2016; Whitmarsh 2008). In addition, public support for mitigation after climate disasters may not translate to decisive policy action (Rowan 2023). Numerous obstacles inhibit climate policymaking despite broad favorability, including concentrated opposition from cost-bearing populations (Gaikwad, Genovese, and Tingley 2022; Stokes 2016), national legislative gridlock (Anderson, DeLeo, and Taylor 2023), and biased media (Molder and Calice 2023). In the United States, partisanship also exerts an important moderating effect on the relationship between disaster exposure and climate attitudes. Boudet et al. (2020) and Hazlett and Mildenberger (2020) find that climate disasters exert a greater pro-environment effect in Democratic areas, where preexisting public opinion is more supportive of mitigation. Indeed, disasters may even prompt an anti-climate backlash if partisan-motivated reasoning leads citizens to reject politicians' subsequent pro-climate appeals (Hai and Perlman 2022). Still, meta-analytic evidence suggests that exposure to extreme weather generally mobilizes pro-climate attitudes (Howe et al. 2019).

Retrospection after Climate Disasters

Positive effects of exposure to extreme weather on proclimate attitudes are consistent with a rational, Bayesian updating process. People form climate opinions on the basis of probabilistic judgments about whether prevailing climatic phenomena reflect normal conditions or anthropogenic warming (Deryugina 2013). Through this process, extreme weather increases mass concern and attribution of disasters to climate change rather than natural meteorological patterns (Akerlof et al. 2013). Retrospection—the ability to recall, evaluate, and change beliefs and behavior accordingly—underpins this process.

Retrospective evaluation in the wake of climate disasters has important implications for disaster relief and preparedness, democratic accountability, and our understanding of voter rationality. For one, disasters often spur affected communities to reflect on policybroader performance. Because disaster response is informative about incumbent quality (Ashworth, de Mesquita, and Friedenberg 2018), rational publics regard climate disasters as politically relevant and act to reward or punish politicians on the basis of their post-storm actions. For example, voters only punish incumbents for controllable disaster damage (Healy and Malhotra 2010) and pay close attention to mitigatory policy responses and politicians' defined roles when attributing responsibility (Gasper and Reeves 2011).4 Recovery is a natural priority for victims engaged in rational updating after climate disasters. However, a myopic, short-term focus on post-disaster relief can distort long-run climate policymaking. Greater electoral rewards for relief than preparedness undercut political incentives for investment in climate policies that could reduce disaster incidence (Healy and Malhotra 2009). Potentially durable effects of post-disaster assistance on incumbent support, which stem from lingering voter gratitude, exacerbate this short-sighted focus on relief over readiness (Bechtel and Hainmueller 2011). Still, climate disasters should mobilize pro-environment attitudes and beliefs if affected individuals engage in rational (albeit myopic) retrospection in their aftermath.

A competing perspective pioneered by Achen and Bartels (2016) suggests that people engage in "blind" retrospection, irrationally punishing politicians for events—like droughts, shark attacks, and unexpected sporting losses—beyond their control.⁵ More specifically, by worsening individuals' moods and subjective well-being (Busby, Druckman, and Fredendall 2017) and inducing post-traumatic stress (Marsh 2023), climate disasters can provoke unwarranted backlash against policies and policymakers misattributed as responsible. For instance, following the 1927 Mississippi Flood, President Hoover suffered a large decrease in voteshare in inundated counties, despite distributing substantial post-disaster aid (Heersink, Peterson, and Jenkins 2017).⁶ Weak (Hornsey et al. 2016; Whitmarsh 2008) or demobilizing consequences (Hai and Perlman 2022) of climate disasters on climate attitudes could reflect "blind" retrospection, since rational disaster

victims should support stronger climate mitigation efforts.

Recency Bias and Effect Persistence

How long-lasting are the effects of climate disasters on climate attitudes? Scholars on both sides of the rational versus "blind" retrospection debate argue that effects are likely to be short-lived. For example, Achen and Bartels (2016, 136) suggest that "whatever the voters learn in natural disasters has a very short half-life." Expectations of short-term effects reflect a more general human tendency known as recency bias—a systematic propensity to discount older information. Because making judgments about abstract, slow-moving phenomena like climate change is cognitively taxing, people rely on heuristics to simplify opinion formation (Kahneman, Slovic, and Tversky 1982). Placing a premium on new, salient experiences and information when making judgments is one common heuristic with ample observational (Arndt, Jensen, and Wenzelburger 2021) and experimental support (Fudenberg and Peysakhovich 2014). For instance, studies of economic voting (Healy and Lenz 2014; Nordhaus 1975) and political communication (Chong and Druckman 2010) reveal the primacy of recent over chronologically distant conditions in attitude formation. Unsurprisingly, pro-climate attitudinal effects of climate disasters typically decay within a matter of weeks or months (Egan and Mullin 2012; Konisky, Hughes, and Kaylor 2016).7 In rare cases where effects appear durable, persistence is attributable to disaster relief and voter gratitude (Bechtel and Hainmueller 2011).8 This may give incumbent politicians long-term electoral advantages among disastervictimized populations but is unlikely to mobilize lasting pro-climate opinion.

CLIMATE DISASTERS AND CLIMATE MIGRATION

While much academic and policy attention is paid to public opinion on migration (Hainmueller and Hopkins 2014) and climate change generally (Egan and Mullin 2017), little work considers public opinion on climate displacement. To be sure, interdisciplinary scholars have recognized important dynamics related to climate migration. Lawyers have theorized how climate migrants could be integrated into migration conventions (McAdam 2012), and political theorists have weighed moral obligations states have vis-à-vis the

⁴ MacKuen, Erikson, and Stimson (1992) and Arndt, Jensen, and Wenzelburger (2021) extend this logic to public evaluations of economic performance.

⁵ Fowler and Hall (2018) offer evidence against "blind" retrospection. ⁶ Retrospection may also be tinted by partisan bias. Heersink et al. (2022) find disaster victims punish out-partisan but not co-partisan incumbents.

⁷ Reminding people of long-run weather conditions can further erode the influence of salient, short-term fluctuations (Druckman 2015).

⁸ Another potential reason for opinion stability is biased informationseeking (Druckman, Fein, and Leeper 2012). For instance, if victims of climate disasters subsequently sought news about anthropogenic climate change, this could cause longer-lasting pro-climate effects of disaster exposure. We lack data to test this channel but highlight it as an important angle for future research.

⁹ Helbling (2020), Spilker et al. (2020), and Arias and Blair (2022) are important exceptions.

climate-displaced (Draper 2022). Likewise, economists and demographers have studied the effects of climate change on migration (Hunter, Luna, and Norton 2015), and conflict scholars have examined tensions between climate migrants and hosts (Bhavnani and Lacina 2015; Koubi et al. 2018). However, systematic analyses of public opinion on climate-induced migration are rare. In particular, we offer—to the best of our knowledge—the first study on how climate disasters affect attitudes on climate migration. This is crucial because environmental disasters are the leading cause of climate-related displacement globally and because public opinion on climate migrants is central to understanding the prospects for their integration in receiving communities (Obokata, Veronis, and McLeman 2014).

Climate Migration Attitudes

As discussed above, large literatures study public attitudes on climate change (e.g., Egan and Mullin 2017) and migration (e.g., Hainmueller and Hopkins 2014), though specific attitudes on *climate migration* are less well understood, particularly in the U.S. case. ¹¹ This represents an important gap because attitudes about climate migration are distinct from belief in anthropogenic climate change or support for climate mitigation (Arias and Blair 2022). For instance, Helbling (2020) finds similar levels of support for climate migrants among climate-skeptic and environmentalist-minded individuals. This implies a difference between climate migration attitudes and broader views on climate science.

Extending classical models from migration scholarship, prominent research expects mass opposition to climate migrants (Marotzke, Semmann, and Milinski 2020). 12 According to this perspective, public hostility is motivated by hosts' egocentric concerns about labor market and welfare competition with the climatedisplaced (McIntosh 2008) or sociotropic concerns about migrants' impacts on receiving communities' broader cultural and economic well-being (Bhavnani and Lacina 2015; Hopkins 2012). An emerging counterperspective emphasizes how humanitarian considerations (Bansak, Hainmueller, and Hangartner 2016), especially perceptions responsibility and of (Verkuyten, Mepham, and Kros 2018), shape migration attitudes. Arias and Blair (2022) find broad public favorability toward internal and international climate migrants and show that this positive view is rooted in mass perceptions that climate migrants are involuntarily displaced. Because the disasters that cause climate displacement are beyond their control, people fleeing these disasters are viewed as deserving of empathy and support.

THEORY

We draw on this latter account and wed it with insights from aforementioned scholarship on the attitudinal effects of disaster exposure to understand how climate disasters shape *climate migration* attitudes, in addition to general climate beliefs. We specifically consider exposure and attitudes in the context of Hurricane Ian. Though prior studies have examined a variety of climatic events, relatively little work considers hurricanes (but see Bergquist, Nilsson, and Wesley Schultz 2019; Sloggy et al. 2021). This is important because individuals respond differently to different types of climatic phenomena (Howe et al. 2019). Moreover, hurricanes are the leading cause of internal climate displacement in the United States.

We argue that personal experiences with climate disasters like hurricanes sharpen risk perceptions and make climate change's impacts more concrete. While climate migration and climate change are conceptually abstract, hurricanes are tangible. Because hurricanes create substantial migratory pressures, they are particularly likely to spur mass evaluations of climate displacement. People in the path of the storm must weigh the costs and risks of fleeing versus remaining, while those in storm-adjacent regions must consider how their communities will respond to potential local influxes of climate-displaced individuals (Hopkins 2012).

Empathy undergirds favorability toward climate migrants (Arias and Blair 2022), and personal exposure to displacement-inducing storms is particularly likely to stimulate empathic perspective-taking. In much the way that displacement experiences mobilize pro-social refugee attitudes (Hartman and Morse 2020; Williamson et al. 2021), we expect hurricane victims to reflect on their disaster experiences and become more supportive of policies to benefit climate migrants. Importantly, a mobilizing effect of hurricanes on climate migration attitudes is also consistent with rational retrospection. After disasters, victims in climate-affected regions should be more conscious of future climate displacement-related risks and hence more supportive of ameliorative policies.¹⁴

H1: Hurricane exposure increases public support for policies to address climate-driven migration.

¹⁰ Section SI-1 surveys additional literature.

¹¹ But see Arias and Blair (2022). Helbling (2020) considers attitudes in Germany, while Spilker et al. (2020) study opinion in Kenya and Vietnam.

¹² Models crafted to explain immigration attitudes have been fruitfully applied to understand beliefs on internal and international climate displacement (e.g., Arias and Blair 2022).

¹³ Our hypotheses were preregistered through OSF (see the Supplementary Material). We also preregistered an expectation that hurricane experience increases migration intentions. We test this in Figure A-4 and find that Hurricane Ian increased future migration intentions but not near-term migration planning.

¹⁴ During disasters, respondents are most likely to reflect on and empathize about local (vs. international) displacement and to consider flight occurring from *nearby*, storm-affected areas. Hence, our argument chiefly concerns internal climate migrants—those displaced within the United States. We also study perceptions of international climate migrants in some outcomes (Table 1) but note that hurricane-impacted respondents may focus on local displacement, even when prompted to reflect on international climate migration. More work is needed to fully unpack whether our findings generalize to foreign climate migrants or those impacted by other types of disasters.

While Americans' broader climate opinion is sticky (McCright and Dunlap 2011), we argue that personal experiences with hurricanes should also shock these attitudes, increasing support for climate mitigation and belief in anthropogenic climate change. Hurricanes represent a salient manifestation of the risks posed by unmitigated global warming. The severe damage they cause should concretize the high relative costs of climate change for individuals exposed. Rational voters in climate-affected communities should also reward mitigatory policies that reduce the effects of climate change (Gasper and Reeves 2011) and especially the risks of future hurricanes.

H2: Hurricane exposure increases public support for climate change mitigation and adaptation policies, and belief in climate science.

While we did not preregister hypotheses about the durability of these effects, literature on recency bias (e.g., Arndt, Jensen, and Wenzelburger 2021; Nordhaus 1975) suggests attitudinal consequences of Hurricane Ian are likely to decay quickly. We offer exploratory evidence on this question.

A QUASI-EXPERIMENT ON HURRICANE EXPOSURE

To test our theory, we administered a preregistered survey on Lucid—a well-known, online platform (Coppock and McClellan 2019)—during 2022's Atlantic hurricane season.¹⁵ Our survey targeted four states most vulnerable to hurricanes: Florida, Louisiana, Texas, and North Carolina. 16 We used quota sampling to obtain a respondent pool from these states that approximates the adult population of the United States with respect to census benchmarks for race, ethnicity, gender, and age (Table SI-1).¹⁷ Given this design, effects may not generalize to the U.S. population as a whole. Still, this particular sample is interesting and important: individuals in the focal states are swing voters cross-pressured by climate change and migration. This makes ours a hard case in which to detect positive effects of hurricane exposure on climate opinion.

From August 11 to October 28, 2022, we fielded a weekly, cross-sectional survey (≈ 250 respondents) across these states. ¹⁸ This time frame represents the historically most active period of hurricane season, and

we (correctly) anticipated that our survey would be interrupted by a storm. Over the study's duration, we captured 3,202 respondents geolocated to the four states of interest. Following our preregistration plan, we filtered out respondents who finished in the top and bottom deciles of survey duration or who reported ages less than 18 or greater than 99. This left a final sample of 2,563 respondents. Figure 1 maps the distribution of these respondents.

We also fielded an exploratory, follow-up survey from March 7–10, 2023. This follow-up was administered using the same specifications as the original survey and was designed to measure the durability of Hurricane Ian's impacts. In the follow-up wave, we captured 847 new respondents geolocated to the focal states. Applying the same filters on duration and age from the main sample gave a final follow-up sample of 715 respondents (Figure A-12).

In our surveys, respondents were first asked a demographic battery to gather information on relevant traits and beliefs. Subsequently, outcome variables were measured, with question order randomized across respondents. Section SI-9 reports the questionnaire. We study 27 items (Table 1) related to seven focal concepts of interest: (1) issue importance of climate migration (Cronbach's $\alpha = 0.57$); (2) policy action on climate migration ($\alpha = 0.74$); (3) issue importance of climate change ($\alpha = 0.72$); (4) policy action on climate change ($\alpha = 0.76$); (5) climate mitigation policies $(\alpha = 0.90)$; (6) climate adaptation policies $(\alpha = 0.90)$; and (7) belief in climate science ($\alpha = 0.70$). For each concept, we asked three to five questions designed to elicit theoretically relevant opinions.¹⁹ As specified in our preanalysis plan, we combined related items into summary indices, which organize our findings and reduce multiple inference concerns. Each index is the average of standardized outcomes weighted by the inverse covariance matrix (Anderson 2008).²⁰ Cronbach's α (reported above) and principal component analyses (Table A-5) confirm our indices are reliable and unidimensional.

Our survey did not include an experimental manipulation. Rather, we leverage a quasi-experiment posed by Hurricane Ian, which made landfall in Florida on September 28, 2022. Because the storm's exact track and severity were determined by meteorological conditions, Ian constitutes a plausibly exogenous shock to attitudes. Balance and equivalence tests (Figures A-1 and A-2) bolster this claim, revealing few demographic differences between hurricane-exposed and unaffected respondents. These tests offer encouraging evidence against selective attrition, for instance, as a result of differential, hurricane-induced out-migration.²¹

¹⁵ We discuss ethics in Section SI-3, where we also offer more details on Lucid's procedures. Section SI-2 describes our pre-analysis plan. ¹⁶ Per our registration, we initially targeted respondents in Florida, Louisiana, and Texas. Our protocol indicated that when forecasts suggested possible landfall in additional states, we would add target areas to the sample. Based on Hurricane Ian's forecast tracks, we increased the sample size across target states and added respondents in North Carolina.

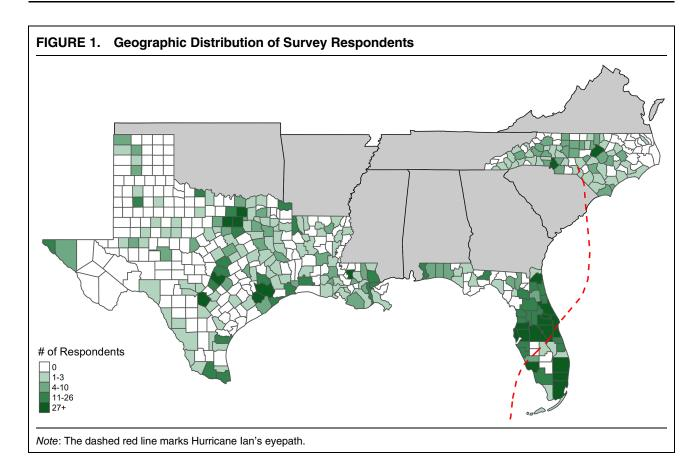
¹⁷ The main estimates are weighted to national census benchmarks. Figure A-6 confirms all results are robust whether estimates are unweighted or weighted to state-level benchmarks instead.

¹⁸ Per our protocol, we increased the sample size to roughly two hundred respondents per day in the days around Hurricane Ian.

¹⁹ We analyze index items individually in Figure 4. These tests are inherently noisier and less powerful than our index-based tests (Anderson 2008, 1484).

²⁰ Results with mean effects indices are substantively similar (Table A-6).

²¹ We study hurricane-induced displacement in Figure A-4. One potential cause for concern is that more climate-skeptic respondents were displaced by Hurricane Ian. We are sanguine that this is not the case for two reasons. First, given the close correlation between



We define hurricane exposure at the county level using microdata on Ian's eyepath, windswath, and storm surge (Figure 2), which we combine into an index. ²² We validate our exposure index in Figure 3, which shows our measure is highly correlated with self-reported hurricane exposure but not exposure to other climate disasters. A one-standard-deviation (sd) increase in exposure to Hurricane Ian increased self-reports of hurricane experience by 16–19 percentage points (pp). We also confirm that our hurricane exposure measure is associated with personal familiarity with hurricane-induced displacement (Table SI-4). After Hurricane Ian, respondents in affected counties became 3.2 pp more likely to

climate skepticism, partisanship, and education in the United States (McCright and Dunlap 2011), we would expect post-storm imbalances on partisanship (more Democrats) and education (more highly educated) if climate-skeptic respondents attrited. Second, Riad, Norris, and Barry Ruback (1999) show a plurality of non-evacuees from Hurricanes Hugo and Andrew cited anti-science (e.g., disbelieving storm forecasts) reasons for remaining. This suggests hurricanes are more likely to displace pro-climate than climate-skeptic individuals, which would bias against our findings.

report knowing someone who had moved because of a hurricane.

Our difference-in-differences approach compares respondent attitudes in exposed and unexposed counties before and after landfall. The identifying assumption is that in the absence of Hurricane Ian, exposed and unaffected counties would experience common trends in outcomes. In Figures SI-1, SI-2, and A-3, we provide graphical evidence of parallel pre-trends in event studies. That outcomes are consistently parallel in the pre-treatment period builds confidence in the design. Formally, we estimate a least-squares equation:

$$Y_{i,c,t} = \alpha_c + \beta_t + \delta(\text{Hurricane Exposure}_c) \times (\text{Post}_t) + \gamma(X_i) + \epsilon,$$

where i indexes respondents, c indexes counties, and t indexes the survey date. $Y_{i,c,t}$ are climate attitudes, α_c are county fixed effects, β_t are date fixed effects, and X_i is a vector of individual-level covariates. We interact Hurricane Exposure_c, a time-invariant measure of county-level storm severity, with Post_t, an indicator for dates on or after landfall. Constitutive terms of the interaction do not appear separately because they are fully absorbed by county and time fixed effects. The coefficient δ captures the extent to which Hurricane Ian induced a differential change in attitudes in exposed counties relative to counties unaffected by Hurricane Ian. This estimate represents the causal

²² Results are robust to different operationalizations of exposure (Tables SI-5, SI-8, and A-4). Because exposure varies across counties, not respondents, effects are interpretable as county-level average shifts. Substantively, increasing hurricane exposure one standard deviation from the median corresponds with moving from an unaffected county to a county with tropical storm-force winds and 3–6 feet of storm surge.

Index	Constituent items	Index	Constituent items
Issue importance of climate migration	Addressing climate migration is a top priority Climate migration is a serious problem Climate migration will have a serious impact during my life	Climate change mitigation policies	Carbon tax Tax to fund clean energy Restrictions on fossil fuel extraction Stricter fuel efficiency standards
Policy action on climate migration	Tax increase to resettle internal climate migrants Tax increase to resettle international climate migrants Vote for a politician who promised to address climate migration U.S. should do more to help climate migrants International community should do more to help climate migrants	Climate change adaptation policies	Protecting military bases from climate impacts Strengthening coastlines Flood retrofitting Raising streets and installing pumping stations Requiring weather-proofe windows
Issue importance of climate change	Addressing climate change is a top priority Climate change is a serious problem Climate change will have a serious impact during my life	Science of climate change	Human activities cause climate change Climate change causes hurricanes Climate change worsens hurricanes
Policy action on climate change	Tax increase to fund programs to reduce climate change Vote for a politician who promised to reduce climate change U.S. should do more to reduce climate change International community should do more to reduce climate change		

Note: We measure respondent agreement with constituent item statements. We then aggregate these responses into corresponding indices using inverse covariance-weighting. Items are theoretically linked to corresponding, indexed concepts. Principal component analyses lend confidence to the theoretically motivated categorization scheme we employ by confirming items load on a common dimension.

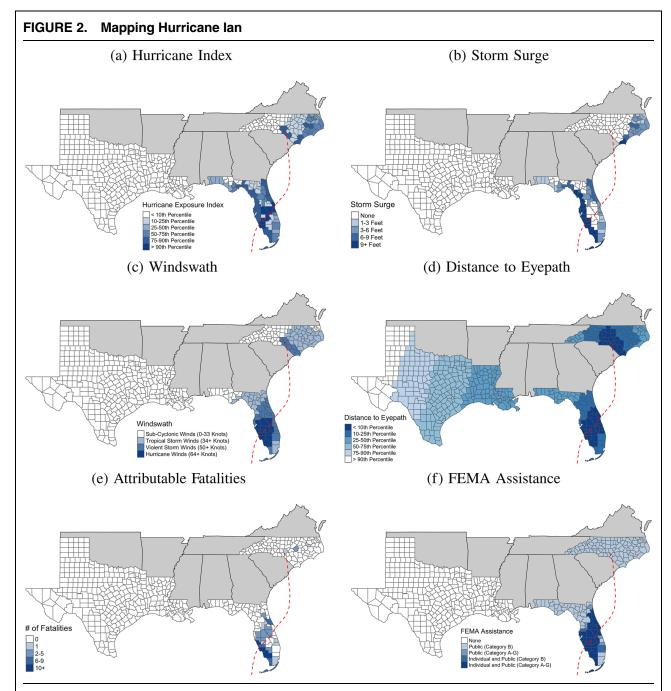
effect of Hurricane Ian on climate attitudes. ϵ are heteroskedasticity-robust, county-clustered standard errors. Estimates are scaled using sampling weights.²³

RESULTS

Our survey returns a rich set of results, which corroborate our core expectations. In Table 2, we present the main findings across our seven focal outcomes. The hurricane exposure index and all outcome indices are z-standardized, so effects are readily interpretable as standard deviation shifts. We observe large, distinguishable positive effects of hurricane exposure on pro-climate attitudes. All covariates are in the expected direction, increasing confidence in our specifications. Moreover, the effects of hurricane exposure we document are substantively important compared with demographic traits known to shape Americans' climate attitudes, like partisanship, education, age, and gender.

Results in columns 1 and 2 bear on Hypothesis 1—the effect of hurricane exposure on climate migration attitudes. We estimate that a one-standard-deviation increase in exposure to Hurricane Ian increased the perceived issue importance of climate migration (0.097 sd), and endorsement of policy action to support climate migrants (0.1 sd). In the 10 most-affected

²³ Sampling weights are constructed by entropy balancing on national benchmarks for age, gender, race, education, and partisanship. Unweighted estimates and estimates weighted to demographic benchmarks of the sampled states are substantively similar (Figure A-6).



Note: In panel (a), bins represent percentiles of the hurricane exposure index for values greater than the minimum of the index. The dashed red line marks the eyepath of Hurricane lan.

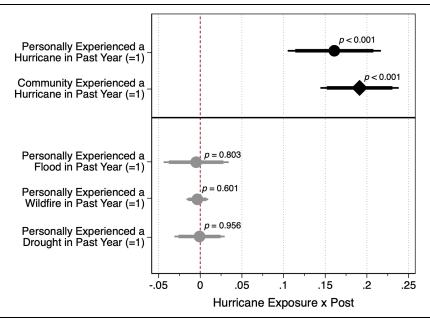
counties in our sample—home to 3.3-million swing voters in two electorally important states—respondents' perceived issue importance of and support for policy action on climate migration increased nearly one-third of a standard deviation after Hurricane Ian, relative to respondents in unaffected counties.²⁴

Demographic covariates can also help us interpret the substantive importance of Hurricane Ian. Intuitively, Democrats attach more importance to climate migration (0.387 sd) and are more supportive of policy action to assist climate migrants (0.564 sd). These

sizes are nearly equivalent to moving from neutral (neither favorable nor unfavorable) to favorable attitudes.

²⁴ The 10 most-affected counties in our sample are Lee, Charlotte, Brevard, Highlands, Osceola, and Polk in Florida, and Moore, Richmond, Robeson, and Scotland in North Carolina. These effect





Note: Bars are 90% and 95% confidence intervals. Exposure is a continuous, z-standardized index combining information on Hurricane lan's eyepath, windswath, and storm surge. Estimations include covariates from Table 2. The dashed red line marks 0. Full tabular results are in Tables SI-2 and SI-3.

TABLE 2.	Hurricane Ex	posure and	Climate	Attitudes
----------	---------------------	------------	---------	------------------

	Climate mi	gration	Climate cl	Climate change policies		Science of climate change	
	(1)	(2)	(3)	(4)	(5)	(6)	(7)
	Issue importance	Policy action	Issue importance	Policy action	Mitigation	Adaptation	Science
Hurricane	0.097***	0.100***	0.127***	0.115***	0.099**	0.117**	0.144***
Exposure × Post	(0.034)	(0.038)	(0.036)	(0.041)	(0.042)	(0.050)	(0.033)
Republican	-0.071	-0.208***	-0.371***	-0.327***	-0.124	0.078	-0.218***
Democrat	(0.060)	(0.060)	(0.070)	(0.071)	(0.084)	(0.073)	(0.078)
	0.387***	0.564***	0.421***	0.525***	0.534***	0.508***	0.458***
Woman	(0.056)	(0.045)	(0.061)	(0.068)	(0.087)	(0.081)	(0.079)
	-0.050	-0.128**	0.008	-0.051	-0.127***	-0.087*	-0.066
	(0.043)	(0.049)	(0.048)	(0.046)	(0.041)	(0.046)	(0.042)
High school graduate	0.153 (0.098)	0.049) 0.086 (0.128)	0.146 (0.110)	0.307***	0.041) 0.013 (0.131)	0.164 (0.146)	0.167 (0.107)
College graduate	0.174 (0.113)	0.255** (0.113)	0.222** (0.109)	0.461*** (0.120)	0.077 (0.124)	0.173 (0.142)	0.236* (0.121)
Age	-0.004**	-0.014***	-0.004**	-0.006***	-0.017***	-0.015***	-0.011***
	(0.002)	(0.002)	(0.002)	(0.002)	(0.001)	(0.001)	(0.002)
No. of obs.	2,563	2,563	2,563	2,563	2,563	2,563	2,563
AIC	6,730.863	6,352.160	6,538.499	6,479.597	6,340.321	6,550.146	6,557.760
Exposure measure:	Index	Index	Index	Index	Index	Index	Index
County FE	Yes	Yes	Yes	Yes	Yes	Yes	Yes
Date of survey FE	Yes	Yes	Yes	Yes	Yes	Yes	Yes

Note: Robust, county-clustered standard errors are in parentheses. Post is an indicator for all dates on or after September 28, 2022, when Hurricane Ian made landfall. Exposure is a continuous, z-standardized index combining information on Ian's eyepath, windswath, and storm surge. Estimates are scaled using sampling weights. *p < 0.10, **p < 0.05, ***p < 0.01.

estimates accord with ample evidence on Democrats' pro-climate (Egan and Mullin 2017) and pro-migrant attitudes (Hainmueller and Hopkins 2014). Hurricane Ian's impact on climate migration beliefs is substantively meaningful given the importance of party identification—the storm's effect was 17%–25% as large as the effect of Democratic partisanship.

In columns 3–7, we test Hypothesis 2, examining broader climate attitudes. Consistent with work documenting a positive impact of climate disasters on support for climate action (e.g., Bergquist and Warshaw 2019; Egan and Mullin 2012), we find that a one-standard-deviation increase in exposure to Hurricane Ian increased the perceived importance of climate change (0.127 sd) and support for climate policy action (0.115 sd). In terms of specific climate policies, Ian mobilized support for mitigation (0.099 sd) and adaptation measures (0.117 sd). We also find that a one-standard-deviation increase in storm exposure increased belief in climate science (0.144 sd). In the 10 most-affected counties, Hurricane Ian catalyzed respondents' pro-climate opinion by 0.31–0.45 sd across these outcomes, relative to respondents in unexposed counties.²⁵ Compared to Democratic partisanship, the effects of hurricane exposure are striking. Across these outcomes, Ian's effect was 19%–31% as large as the effect of Democratic identification. Given how difficult it is to shift Americans' partisan-rooted climate attitudes (McCright and Dunlap 2011), this is a noteworthy finding and illustrates the intensity of hurricane experience.

Constituent Items

Our primary dependent variables are composite indices that aggregate many individual survey items into theoretically relevant concepts. These indices afford several advantages, including mitigating multiple inference concerns (Anderson 2008, 1484). Nevertheless, we recognize that items comprising our indices may themselves be substantively interesting. Taking the same specifications from Table 2, we examine constituent items and depict results in Figure 4. In all panels, black estimates represent the benchmark index effects from Table 2, while gray estimates denote effects of hurricane exposure on constituent items. All items are coded dichotomously, so gray estimates are interpretable as percentage point shifts.

In Figure 4 (panels a and b), we study climate migration outcomes. A one-standard-deviation increase in hurricane exposure increased respondent perceptions that addressing climate migration was a top priority (5.8 pp). Hurricane Ian also made respondents more supportive of tax increases to resettle internal climate migrants (4.4 pp), more favorable toward politicians who promised to help climate

(neither favorable nor unfavorable) to favorable attitudes.

migrants (4.9 pp), and more supportive of international cooperation to assist climate migrants (3.3 pp).²⁶ In sum, we find robust evidence that Hurricane Ian mobilized favorable responses to climate displacement, heightening its salience and support for costly policies to benefit the climate-displaced.

Figure 4 (panels c-f) studies the impacts of hurricane exposure on items that comprise the main climate change indices. Hurricane Ian increased agreement that addressing climate change is a top priority (7.3 pp) and perceptions that climate change has serious impacts (6.5 pp). Exposure also increased support for tax increases to address climate change (6.3 pp) and agreement that the United States (4.2 pp) and international community (4.3 pp) should do more to reduce climate change. In terms of mitigation, hurricane-exposed respondents became more supportive of clean energy investments (5.9 pp), restrictions on fossil fuel extraction (2.9 pp), and tighter fuel efficiency standards (5.9 pp). On adaptation, Hurricane Ian increased support for climate-proofing military bases (5.1 pp), strengthening coastlines (6 pp), and flood retrofitting (5.8 pp). Finally, Figure 4 (panel g) reveals that hurricane exposure increased acknowledgment of climate change's anthropogenic causes (6.3 pp) and the link between climate change and hurricane severity (8.4 pp).

Political Behavioral Impacts

One natural concern is that our main estimates represent effects of Hurricane Ian on respondents' opinions but not political behavior. Indeed, extant work on disaster exposure tends to study attitudinal or behavioral consequences in isolation (e.g., Deryugina 2013; Visconti 2022). Analyses that bridge this divide offer a path forward for understanding total effects of climate disasters. Did Hurricane Ian's mobilizing effect on proclimate opinion shape real-world behavior of the storm's victims?

To explore this question, we exploit a novel opportunity in Florida, the state most severely impacted by Ian. Florida's general election was held on November 8, 2022, roughly 5 weeks after Hurricane Ian and 1 week after our initial survey ended. We assemble data on ballot initiatives and voteshare for the cross section of Florida counties in the 2022 general election to offer descriptive evidence on hurricane exposure and voting.²⁷ Formally, we estimate

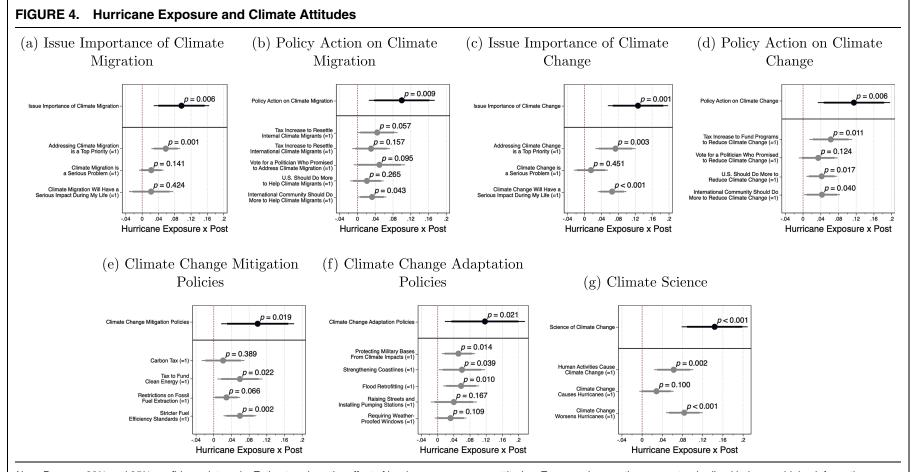
$$Y_c = \alpha_e + \delta(\text{Hurricane Exposure}_c) + \gamma(X_c) + \epsilon,$$

where c indexes counties and e indexes emergency commands—the multicounty regions within which hurricane response was organized. Y_c are vote outcomes,

 $[\]frac{}{^{25}}$ These effect sizes are nearly equivalent to moving from neutral

²⁶ These disaggregated results bolster our supposition that our findings chiefly concern growing favorability toward *internal* climate migrants.

²⁷ These analyses are exploratory.



Note: Bars are 90% and 95% confidence intervals. Estimates show the effect of hurricane exposure on attitudes. Exposure is a continuous, z-standardized index combining information on Hurricane lan's eyepath, windswath, and storm surge. Black markers denote focal indices, while gray markers denote constituent indicator variables that comprise each index. Black estimates are scaled such that effects are interpretable as standard deviation shifts. Gray estimates are scaled such that effects are interpretable as percentage point shifts. Estimations include covariates from Table 2. The dashed red line marks 0. Full tabular results are in Tables D-8-D-14.

 α_e are emergency command fixed effects, and X_c is a vector of county-level covariates. The coefficient δ captures the correlation between county-level hurricane exposure and general election voting. ϵ are heteroskedasticity-robust, county-clustered standard errors.

When Florida voters went to the polls, they considered three legislatively referred state constitutional amendments, including one climate-related proposal. Specifically, voters were asked to approve an amendment that would prohibit tax assessors from taking flood-proofing improvements into consideration when determining property values.²⁸ By affording a tax break to homeowners invested in flood mitigation, this amendment aimed to support climate adaptation.²⁹ Indeed, politicians who supported the amendment explicitly framed it as a pro-climate policy response that could alleviate hurricane-induced displacement, noting: "[the amendment helps] mitigate the impacts of flooding and sea level rise that would damage our homes, disrupt businesses and displace families and employees" (Kirkland 2021).

The partisan politics of the proposed flood amendment were complex. Framed as a pro-climate policy, the amendment initially received unanimous bipartisan support in the Florida State Legislature when it was tabled by Republican Linda Chaney. Nevertheless, some Democrats urged constituents to vote against the amendment during the referendum in November 2022, deriding the proposal as a tax break for wealthy beach-front homeowners (Ballotpedia 2022). Ultimately, the amendment required a 60% supermajority to pass and failed with 57.3% of the vote.

However, as revealed in Table 3, hurricane exposure had an important influence on climate-related voting. A one-standard-deviation increase in exposure to Hurricane Ian correlated with a 0.4-0.9 pp increase in voteshare for the tax break. In terms of the supermajority threshold, severely affected counties were 8-11.4 pp more likely to reach 60% approval. Moreover, effects hold even after controlling for average countylevel income per capita (columns 4 and 8). These results dovetail with extant evidence on pro-environmental voting (Baccini and Leemann 2021; Hazlett and Mildenberger 2020) and with our survey-based finding that Ian caused increasing support for climate adaptation and specifically flood retrofitting. Moreover, the effect of hurricane exposure on ballot support was specific to the climate-related amendment voters considered. Columns 7 and 8 of Table 3 show that Hurricane Ian had no distinguishable impact on the likelihood of a county passing other amendments. Together, these results represent suggestive evidence that hurricane exposure

²⁹ Some of the ballot initiatives Baccini and Leemann (2021) study are similar.

TABLE 3. Hurricane Exposure and Voting on	kposure ar	d Voting o	_	Florida Ballot Initiatives	tives					
		% Approve mitigation tax	ve flood tax break			Superma flood mitigation	Supermajority for flood mitigation tax break (=1)		Supermajority for other ballot initiatives (= 1)	jority for sallot s (= 1)
	(1) Voteshare	(1) (2) Voteshare Voteshare	(3) Voteshare	(3) (4) oteshare	(5) Supermajority	(6) Supermajority	(5) (6) (7) (8) (9) (10) Supermajority Super	(8) Supermajority	(9) Commission	(10) Homestead
Hurricane Exposure	0.009***	0.008***	0.005**	0.004*	0.109***	0.114***	0.085***	0.080***	0.036	0.059
No. of obs.	(2007)	(5.55)	(50.0)	(2:335)	(5.55)	(5.52)	(55.5)	(5.55)	(500.5)	(5.55)
AIC	-242.649	-245.552	-288.569	-294.761	57.811	59.445	42.853	42.736	-3.391	66.935
Exposure measure:	Index	Index	Index	Index	Index	Index	Index	Index	Index	Index
PARAMETERS										
Trump won in 2020	8	Yes	Yes	Yes	8	Yes	Yes	Yes	Yes	Yes
2022 primary turnout	8 N	Yes	Yes	Yes	<u>8</u>	Yes	Yes	Yes	Yes	Yes
Emergency command FE	8	2	Yes	Yes	2	8	Yes	Yes	Yes	Yes
2021 income per capita	8 N	Š	°N	Yes	8 N	_S	No	Yes	Yes	Yes
Note: Robust, county-clustered standard errors are in parentheses. Exposure is a continuous, z-standardized index combining information on lan's eyepath, windswath, and storm surge. Full tabular results are in Table A-3. * $p < 0.10$, ** $p < 0.05$, *** $p < 0.05$, *** $p < 0.01$.	standard errors $p < 0.10, *p$	s are in parentl $< 0.05, ***p < 0$	neses. Exposi 0.01.	ure is a continu	ıous, z-standardize	ed index combinin	g information on l	an's eyepath, win	idswath, and sto	rm surge. Full

²⁸ Other amendments proposed abolishing the Florida Constitution Revision Commission and extending the Homestead property tax exemption for public service workers. The flood amendment extended earlier legislation from 2008, which barred property tax assessors from taking into account wind damage resistance improvements or solar and renewable energy installations.

fostered pro-climate political engagement in affected counties. Future work should leverage designs like ours to further evaluate attitudinal and behavioral impacts of climate disasters.

ROBUSTNESS

Returning to our main attitudinal results, we probe robustness in a variety of additional specifications, all of which corroborate the large, positive effect of Hurricane Ian on climate opinion. In Tables SI-5–SI-7 and A-4, we explore a number of alternative measures of hurricane exposure, including components of our index (e.g., windswath and storm surge) and a binary decomposition of the index, which takes a value of 1 for counties above the median and 0 otherwise. Whereas our main index captures the county-level *intensity* of Hurricane Ian, this binary measure averages over substantive, scale effects of hurricane severity.

Second, in Tables A-5 and A-6, we verify that similar results emerge using alternative outcome indices constructed by principal component analysis or by averaging constituent items. Third, we confirm that the estimates hold while matching hurricane-exposed and unexposed respondents on demographic covariates (Table A-7). Fourth, while the regressions include pertinent controls, we confirm that the estimated effects are robust to incorporating a broader array of covariates, like race and religiosity (Table A-8). Fifth, we find that the main effects are robust to alternative error clustering (Tables A-9 and A-10), sampling weights (Figure A-6), and estimators (Table A-11).

For omitted time-varying variables to bias our estimates, they must vary daily across counties. Three relevant confounders stand out: local politics, migration, and hurricane-induced displacement. We lack daily information on these covariates, so instead we draw on pretreatment measures. In Table A-12, we incorporate these pre-hurricane, county-level controls flexibly by interacting them with date fixed effects. To capture local politics, we take the county-level Republican voteshare from the 2020 Presidential election. To capture migration trends, we take 2021 county-level net migration rate. To capture hurricane-related displacement, we study data from Waze, a traffic-mapping application. Before Ian, Waze partnered with the Florida government to track evacuation-related road hazards. We use these data to estimate the population-normalized intensity of hurricane-induced traffic before landfall. Results are robust to accounting for these potential confounders.

Of course, while we account for many theoretically relevant factors, it remains possible that omitted variables could bias our results. We conduct several sensitivity approaches to assess the degree of confounding from unobservables that would be required to alter the substantive interpretation of our findings. Using a test proposed by Cinelli and Hazlett (2020), we benchmark confounding from unobservables against observed covariates. Figure A-7 reveals that even a confounder three times stronger than Democratic partisanship—the most important predictor of Americans' climate attitudes—

would be insufficient to alter the results. Table A-13 and Figure A-8 yield similar evidence using related tests (Blackwell 2014; Oster 2019). Together, these sensitivity analyses suggest unobserved confounding would have to be implausibly strong to alter the main conclusions.

A number of supplemental tests also extend our core analyses. In Table A-14, we exploit Hurricane Ida, the strongest hurricane of 2021, as a placebo. Hurricane Ida made landfall in Louisiana a year before our survey and caused significant damage from coastal Texas to the Florida Panhandle. Counties exposed to Ida should be similar to counties exposed to Ian, but we should not observe an effect of Ida, conditioning on exposure to Ian. Reestimating the core specifications while studying Ida exposure confirms this. Additionally, in Figure A-10, we consider a placebo survey outcome-support for strengthening the U.S. military. We expect this outcome to be unaffected by hurricane exposure and estimate support by repeating the focal specifications from Table 2. Encouragingly, Ian had no effect on this unrelated placebo outcome. Finally, in Figure A-11, we test whether the main effects decay with distance from Hurricane Ian's eyepath. Although hurricanes affect large areas, their destructive power is greatest along the eyepath. Work by Hazlett and Mildenberger (2020) finds climate disasters often have highly localized effects. We find that large, precise effects of Ian decay by 100–500 miles of distance from the eyepath.

HETEROGENEOUS EFFECTS

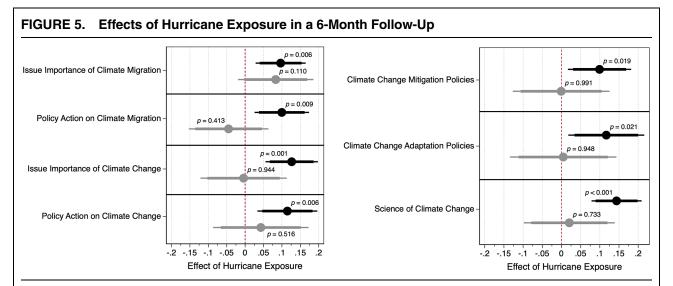
Do the effects of Hurricane Ian vary across demographic subgroups? Identifying how key traits moderate the impact of hurricane exposure is central for understanding the mechanisms by which climate disasters shape attitudes and for understanding how political coalitions for pro-climate policymaking might be formed after disasters. We preregistered tests for heterogeneous effects across many theoretically relevant dimensions and focus on two particularly crucial traits—partisanship and income—in Table 4.³⁰

In the top panel of Table 4, we study how respondent partisanship shapes responsiveness to Hurricane Ian. To do so, we repeat the core specifications from Table 2, while subsetting the sample to Democrats and Republicans, respectively. Recent work suggests that disasters only induce pro-climate behavior in Democratic areas (Hazlett and Mildenberger 2020). In contrast, we find little systematic evidence of heterogeneity by individual partisanship. Republicans' and Democrats' attitudes on climate migration and climate change are equally responsive to hurricane exposure. The only heterogeneous effect we document is greater

³⁰ Tables A-15–A-19 study heterogeneity in the effect of Hurricane Ian by gender, education, age, past disaster exposure, race, religiosity, empathy, home ownership, migration status, and strength of community ties. In addition to these preregistered tests, we also conduct exploratory tests for heterogeneity by county-level Republican voteshare in the 2020 presidential election and by county-level migration rate in 2021.

	Panel A: Heterogeneity by partisanship							
	Climate m	igration	Climate o	hange	Climate change policies		Science of climate change	
	(1)	(2)	(3)	(4)	(5)	(6)	(7)	
	Issue importance	Policy action	Issue importance	Policy action	Mitigation	Adaptation	Science	
Democrats (n = 897) Republicans	0.100	0.087*	0.093	0.102	0.155**	0.185**	0.006	
	(0.073)	(0.052)	(0.058)	(0.071)	(0.066)	(0.075)	(0.071)	
	0.071	0.077	0.136**	0.101	0.079	0.058	0.220***	
(n = 883) Difference	(0.063) 0.029 (0.097)	(0.057) 0.011 (0.077)	(0.053) -0.042 (0.079)	(0.063) 0.001 (0.095)	(0.053) 0.076 (0.085)	(0.068) 0.128 (0.101)	(0.043) - 0.214 ** (0.083)	
			Panel	B: Heterogeneity by	/ income			
	Climate m	igration	Climate c	hange	Climate cha	ange policies	Science of climate change	
	(1)	(2)	(3)	(4)	(5)	(6)	(7)	
	Issue importance	Policy action	Issue importance	Policy action	Mitigation	Adaptation	Science	
Low income $(n = 1, 250)$ High income $(n = 1, 185)$ Difference	0.120**	0.143**	0.234***	0.204***	0.168***	0.216***	0.262***	
	(0.056)	(0.063)	(0.042)	(0.056)	(0.047)	(0.075)	(0.051)	
	0.027	0.003	0.018	0.008	-0.015	-0.061	-0.014	
	(0.060)	(0.051)	(0.067)	(0.053)	(0.055)	(0.041)	(0.040)	
	0.093	0.139 *	0.216***	0.196 **	0.183**	0.277***	0.276***	
	(0.082)	(0.081)	(0.078)	(0.077)	(0.073)	(0.087)	(0.065)	
PARAMETERS County FE Date of survey FE Demographic covariates	Yes	Yes	Yes	Yes	Yes	Yes	Yes	
	Yes	Yes	Yes	Yes	Yes	Yes	Yes	
	Yes	Yes	Yes	Yes	Yes	Yes	Yes	

Note: Robust, county-clustered standard errors are in parentheses. Post is an indicator for all dates on or after September 28, 2022 when Hurricane Ian made landfall in the United States. Exposure is a continuous, z-standardized index combining information on Hurricane Ian's eyepath, windswath, and storm surge. Demographic covariates are partisanship, education, gender, and age. Estimates show the effect of Hurricane Exposurex Post in subsamples defined by the respective trait denoted in the panel title. Full tabular results are in Tables A-15 and A-18. *p < 0.10, **p < 0.05, ***p < 0.01.



Note: Bars are 90% and 95% confidence intervals. Exposure is a continuous, z-standardized index combining information on Hurricane lan's eyepath, windswath, and storm surge. Black markers denote estimates from the main sample (Table 2). Gray markers are coefficients from the follow-up sample fielded in March 2023 and represent the correlation between hurricane exposure and attitudes. Estimations include covariates from Table 2. The dashed red line marks 0. Full tabular results are in Table 2 (black estimates) and Table A-20 (gray estimates).

responsiveness of Republicans' beliefs in climate science: whereas exposure to Hurricane Ian had virtually no effect on Democrats' beliefs in climate science, a one-standard-deviation increase in exposure increased Republicans' beliefs by 0.22 sd. This likely owes to a ceiling effect among Democrats, whose baseline belief in climate science is much greater than that of Republicans. In general, we find evidence that the pro-climate impacts of Hurricane Ian cross-cut partisanship.³¹ Pro-environment views may be mobilized on both sides of the aisle following large-scale climate disasters.

In the bottom panel of Table 4, we study how respondent income shapes responsiveness to Hurricane Ian. For these tests, we split the sample at the median of income and repeat the core specifications from Table 2 for low- and high-income subsamples. Considering income differences in the effect of climate disasters is critical for three reasons. First, the world's poor are disproportionately climate-vulnerable, facing heightened food insecurity and physical risk from disasters (Hallegatte et al. 2015). Second, as a consequence of their disproportionate vulnerability, low-income people face the greatest climate-related migratory pressures (Rigaud et al. 2018) but are least able to afford

We find that compared with high-income respondents, low-income respondents' climate attitudes are consistently more responsive to hurricane exposure. A one-standard-deviation increase in exposure to Hurricane Ian increased low-income respondents' proclimate opinions by 0.12–0.26 sd across outcomes. The difference in effect sizes between low- and high-income respondents is large and distinguishable for six of seven indices. Together, these findings are strongly suggestive of rational retrospection. Climate disasters are most impactful in shaping beliefs of individuals most vulnerable to climate change, least able to afford moving from severely impacted areas, and most reliant on public assistance in the event of displacement.

EFFECT PERSISTENCE

Are the effects of hurricane exposure durable? Previous work suggests climate disasters have short-lived consequences (Egan and Mullin 2012; Konisky, Hughes, and Kaylor 2016). As discussed above, one prominent explanation for temporal decay in disasters' effects is recency bias (Kahneman, Slovic, and Tversky 1982). Climate disasters may mobilize a rapid spike in pro-climate opinion in the short run before new developments attenuate their catalyzing effects, causing attitudes to revert to baseline levels. Yet Hurricane Ian was a devastating storm with lingering infrastructural

displacement to climate-resilient communities. For instance, during hurricanes, low-income individuals are less able to afford evacuating and more likely to rely on public shelters for housing assistance (Riad, Norris, and Barry Ruback 1999). Third, as a result of sociotropic, nativist concerns, poor climate migrants face the staunchest backlash from receiving communities (Marotzke, Semmann, and Milinski 2020).

³¹ We extend these tests in Table A-19, where we consider county-level rather than individual-level partisanship. These tests are exploratory and less informative than our tests using respondent partisanship. In particular, tests for partisan heterogeneity using county-level voteshares cannot be solely attributed to partisan preferences. Many other factors correlated with Republican voteshare—like income and race—also vary across counties that Trump won or lost in 2020. The effects of Hurricane Ian on climate migration issue importance and policy action, and climate change issue importance were greater in counties that Trump lost in 2020. Still, we find no evidence of partisan heterogeneity for the majority of outcomes using county-level voteshares.

impacts. The intensity of storm damage in Ian-affected counties could render the main effects durable.

Our original survey ran for 4 weeks after Hurricane Ian made landfall, allowing us to probe short-run effect persistence. Event study estimates (Figures SI-1 and SI-2) reveal that the main effects of interest all persisted for at least the first month after landfall. Our political behavioral results (Table 3) also comport with this finding. Florida voters in counties more severely impacted by Hurricane Ian were more supportive of pro-climate proposals 5 weeks after landfall.

To further assess effect persistence, we fielded an exploratory follow-up survey on a new sample of respondents (Figure A-12) in March 2023, roughly 6 months after Hurricane Ian. Results from this followup are depicted in Figure 5, alongside baseline estimates from Table 2. Corresponding with previous studies, we find that the effects of hurricane exposure attenuate in our follow-up survey.³² Whereas the main effects were large and precise for at least 1 month after Hurricane Ian, all effects of hurricane exposure become null by 6 months post-storm. Our design is unable to reveal precisely when the effects of Hurricane Ian attenuated between our original and follow-up surveys, but the relatively short-lived effects we document accord with existing findings on climate attitudes (e.g., Egan and Mullin 2012) and recency bias (e.g., Nordhaus 1975). Probing how durable effects of disaster exposure are, and disentangling causal mechanisms, remains an important avenue for future research.

We also explore heterogeneity in effect persistence.33 Two especially relevant dimensions that could impact the durability of Ian's effects are the occurrence of additional disasters and provision of post-disaster relief. To assess the first possibility, we study how exposure to a subsequent, late-season hurricane—Nicole—moderated Ian's effects. Hurricane Nicole made landfall in Florida on November 10, 2022, 2 weeks after our initial survey ended. Although Nicole was a much weaker storm than Ian, it impacted similar areas, affecting portions of Florida and North Carolina (Figure SI-3). Multiple disaster exposure could magnify the effects of Hurricane Ian by reinforcing the pressing need for climate mitigation or blunt effects of Ian by distracting public attention (Arndt, Jensen, and Wenzelburger 2021) and muting climate risk perceptions among doubly victimized populations (Leppold et al. 2022). In Table SI-10, we find suggestive evidence of the latter. The persistence of Hurricane Ian's pro-climate effects is greater among respondents exposed to Hurricane Ian but not Hurricane Nicole than among respondents exposed to both

To test how post-storm aid shaped the persistence of Hurricane Ian's effects, we assemble data on individual and public assistance distributed by the Federal

We leverage rich demographic data from our followup survey—as in Table 4—to further consider whether effects are more durable among various population subgroups (Tables SI12-SI-16). These tests reveal scant evidence of heterogeneity in the persistence of Hurricane Ian's effects across demographic traits. In sum, we find relatively short-lived effects of Hurricane Ian on victims' climate attitudes. This suggests that while climate disasters open brief windows for policy action on climate migration and climate change, political opportunities are fleeting. Public officials interested in climate mitigation may be able to advance the pro-climate agenda by seizing on public favorability in the aftermath of disasters; however, policymaking timelines are often slower than disaster-induced surges of mass support. Discordance between electoral timetables and windows-of-favorability around disasters constrain prospects for major climate policy advances as a result of climate disasters. Still, pro-environment policymakers and candidates may be able to leverage favorable public opinion. As our behavioral results (Table 3) suggest, climate disasters can mobilize proclimate voters when they occur in temporal proximity to elections. Policymakers should also take repeat disasters and post-disaster relief into consideration and target population subgroups for whom disasters have longer-lasting effects. Communities with single (rather than multiple) disaster exposure, and that do

Emergency Management Agency (FEMA) in areas impacted by Hurricane Ian. At the time of our followup survey, FEMA had already disbursed more than \$1.5 billion in relief to Ian's victims. We lack information on whether respondents themselves had received assistance but define an indicator for counties that had received federal aid by the time of our follow-up. Disaster relief may foster effect persistence by generating voter gratitude (Bechtel and Hainmueller 2011), or it may undermine effect persistence by inducing beneficiaries to focus myopically on recovery over mitigation (Healy and Malhotra 2009). Disaster relief that enables victims to remain in their original communities, for instance, by funding home repairs, may also undercut specific support for policies to benefit climate migrants. Climate-induced migratory pressures are greater for individuals exposed to hurricanes and who have not received federal relief that could make staying feasible.³⁴ Consistent with this logic, Table SI-11 reveals that the positive effect of Hurricane Ian on climate migration attitudes was longerlasting for respondents in counties that had yet to receive federal relief. This finding underscores a tradeoff for pro-environment policymakers responding to disasters—providing relief aid improves victims' welfare but potentially undermines the durability of disasters' pro-climate effects.

³² Table A-21 confirms the effects hold when follow-up respondents are included in the main sample.

³³ Statistical power is limited given the smaller sample size of our follow-up survey.

³⁴ In our follow-up sample, the effect of Hurricane Ian on respondent perceptions that climate change increased their future likelihood of moving was 14.9 pp greater (*p*-value = 0.096) for those in counties that had not received disaster relief than those in counties that had received relief.

not receive post-disaster relief, represent one potential pro-climate coalition.

CONCLUSION

Public attitudes on climate migration and climate change bear crucially on policymaking in the United States. In particular, popular opinion shapes the prospects for integrating climate-displaced people into host communities and the feasibility of political progress on climate mitigation. The scale of climate displacement between, and especially within countries, is large and growing. Yet the microfoundations of climate migration beliefs remain poorly understood. Existing evidence suggests that these beliefs are distinct from broader climate or migration attitudes (Arias and Blair 2022), making opinion on climate migration theoretically interesting and empirically relevant. We advance scholarship by offering a unified framework for understanding how climate disasters shape attitudes on climate change and climate migration. To the best of our knowledge, ours is the first study to consider how disasters—the leading cause of climate-related displacement worldwide—impact relevant mass beliefs. 35

We specifically study how a severe climate disaster, Hurricane Ian, shaped public opinion in the Republicandominated American South. Our study focuses on attitudes in four Southern swing states, where climateskeptic and anti-migrant politics intersect and where voters are cross-pressured by climate change and migration. Using a preregistered, quasi-experimental design, we find that climate disasters mobilize favorability toward climate migrants and support for tackling climate change. In counties more severely impacted by Hurricane Ian, respondents became more supportive of policies to assist the climate-displaced, more supportive of policy action to mitigate climate change and more willing to acknowledge core tenets of climate science. These attitudinal effects also appear to translate to political behavior. Exposure to Hurricane Ian was correlated with support for pro-climate proposals in Florida's 2022 general election. Together, these results are consistent with rational, rather than "blind," retrospection among disaster-affected populations. Experience of Hurricane Ian concretized risks of climate change and climate displacement, spurring support for relevant, ameliorative policies.

In contrast to some prior research, we also find that the mobilizing effects of hurricane exposure cross-cut partisanship. This salutary finding suggests it may be possible to forge broad-based coalitions of support for climate action in the wake of disasters, even in highly polarized settings like the United States. Additionally, our results call attention to the particular importance of vulnerable, low-income populations in climate advocacy and policymaking. We find that the pro-climate effects of Hurricane Ian were greatest for low-income respondents. These individuals are at the greatest risk from climate change and hence face the greatest climate migratory pressures. Yet low-income people also confront unique obstacles when weighing displacement as a response to climate change. Poor individuals are least able to afford migrating and tend to face the greatest backlash from hosts when they are climate-displaced. Thus, policymakers and climate activists should consider prevailing socioeconomic inequalities when designing disaster response and preparedness policies and climate advocacy campaigns. Doing so is key for ensuring impoverished disaster victims are afforded equitable options for climate adaptation and for enabling safe and dignified migration among those victims who opt to flee.

Unfortunately, pro-climate effects of climate disasters are temporally limited, constraining politicians' abilities to leverage up-swings in pro-climate opinion to implement major climate policies. We find that Hurricane Ian's effects lasted at least 1 month but decayed within 6 months. Our design is unable to identify precisely how long Ian's effects lasted, and this represents an important priority for future research. The relatively short-term consequences of Ian we document are consistent with recency bias, a human tendency to discount older information and experiences when forming opinions (Kahneman, Slovic, and Tversky 1982). Still, by boosting public support, hurricanes do open brief windows of opportunity within which climate action is possible. Election-time climate disasters may be particularly likely to generate concerted pro-climate political mobilization.

Finally, this article underscores the pressing need for further research on climate-induced migration. Unpacking the interrelationship between beliefs about climate displacement and climate change is critical for crafting unified theories of climate-related opinion and for clarifying canonical models of migration attitudes. Future studies should examine the generalizability of our findings in Global South settings. More work is also needed to conclusively identify whether disasters increase other-regarding sympathy for foreign climate migrants, in addition to locally displaced people.³⁶ Another fruitful avenue for research concerns the provision of post-disaster relief. How does disaster assistance shape migration decisions of climate victims and their reception by host communities? Fourth, work is needed to understand multiple disaster exposure. While recurrent disasters may magnify support for climate action, repeat climate victims could also become accustomed to extreme weather in a manner that undercuts pro-climate impacts. In sum, urgent action is needed to address the challenges posed by climate change and specifically climate-induced migration. Our findings should inform theory-building and climate advocacy strategies and offer insights for

1610

³⁵ More work is needed to understand how climate disasters shape attitudes on international climate migration. Our findings chiefly relate to domestic climate displacement, though existing work documents similarities between opinion on domestic and international climate migrants (Arias and Blair 2022).

³⁶ Our findings chiefly concern the latter.

practitioners developing comprehensive climate mitigation policies.

SUPPLEMENTARY MATERIAL

To view supplementary material for this article, please visit https://doi.org/10.1017/S0003055424000352.

DATA AVAILABILITY STATEMENT

Research documentation and data that support the findings of this study are openly available at the American Political Science Review Dataverse: https://doi.org/10.7910/DVN/XPTMGF.

ACKNOWLEDGMENTS

We kindly thank Helen Milner, Amanda Kennard, Alex Gazmararian, Josh McCrain, Dahyun Choi, Johnathan Guy, Sayumi Miyano, and Ishana Ratan for helpful comments and advice.

FUNDING STATEMENT

This research was funded by the Kleinman Center for Energy Policy at the University of Pennsylvania.

CONFLICT OF INTEREST

The authors declare no ethical issues or competing interests in this research.

ETHICAL STANDARDS

The authors declare the human subjects research in this article was reviewed and approved by the Institutional Review Board at the University of Pennsylvania (Protocol number: 851979). The authors affirm that this article adheres to the principles concerning research with human participants laid out in APSA's Principles and Guidance on Human Subject Research (2020).

REFERENCES

- Achen, Christopher H., and Larry M. Bartels. 2016. *Democracy for Realists: Why Elections Do Not Produce Responsive Government*. Princeton, NJ: Princeton University Press.
- Akerlof, Karen, Edward W. Maibach, Dennis Fitzgerald, Andrew Y. Cedeno, and Amanda Neuman. 2013. "Do People 'Personally Experience' Global Warming, and If So How, and Does It Matter?." *Global Environmental Change* 23 (1): 81–91.
- Anderson, Michael L. 2008. "Multiple Inference and Gender Differences in the Effects of Early Intervention: A Reevaluation of the Abecedarian, Perry Preschool, and Early Training Projects?" Journal of the American Statistical Association 103 (484): 1481–95.

- Anderson, Sarah E., Rob DeLeo, and Kristin Taylor. 2023. "Legislators Do Not Harness Voter Support for Disaster Preparedness." *Risks, Hazards, & Crisis in Public Policy* 14 (1): 68–88
- Arias, Sabrina B., and Christopher W. Blair. 2022. "Changing Tides: Public Attitudes on Climate Migration." *Journal of Politics* 84 (1): 560–7
- Arias, Sabrina B., and Christopher W. Blair. 2024. "Replication Data for: In the Eye of the Storm: Hurricanes, Climate Migration, and Climate Attitudes." Harvard Dataverse. Dataset. https://doi.org/10.7910/DVN/XPTMGF.
- Arndt, Christoph, Carsten Jensen, and Georg Wenzelburger. 2021. "Voters' Wrath? Policy Change and Government Popularity." *Governance* 34 (1): 147–69.
- Ashworth, Scott, Ethan Bueno de Mesquita, and Amanda Friedenberg. 2018. "Learning about Voter Rationality." *American Journal of Political Science* 62 (1): 37–54.
- Baccini, Leonardo, and Lucas Leemann. 2021. "Do Natural Disasters Help the Environment? How Voters Respond and What That Means." *Political Science Research and Methods* 9 (3): 468–84.
- Ballotpedia. 2022. "Florida Amendment 1, Disregard Flood Resistance Improvements in Property Value Assessments Measure (2022)." Ballotpedia.
- Bansak, Kirk, Jens Hainmueller, and Dominik Hangartner. 2016. "How Economic, Humanitarian, and Religious Concerns Shape European Attitudes toward Asylum Seekers." *Science* 354 (6309): 217–22.
- Bechtel, Michael M., and Jens Hainmueller. 2011. "How Lasting Is Voter Gratitude? An Analysis of the Short- and Long-Term Electoral Returns to Beneficial Policy." *American Journal of Political Science* 55 (4): 851–67.
- Bechtel, Michael M., and Massimo Mannino. 2021. "Ready When the Big One Comes? Natural Disasters and Mass Support for Preparedness Investment." *Political Behavior* 45 (3): 1–26.
- Bergquist, Magnus, Andreas Nilsson, and P. Wesley Schultz. 2019. "Experiencing a Severe Weather Event Increases Concern about Climate Change." *Frontiers in Psychology* 10 (220): 1–6.
- Bergquist, Parrish, and Christopher Warshaw. 2019. "Does Global Warming Increase Public Concern about Climate Change?." *Journal of Politics* 81 (2): 686–91.
- Bhavnani, Řikhil R., and Bethany Lacina. 2015. "The Effects of Weather-Induced Migration on Sons of the Soil Riots in India." *World Politics* 67 (4): 760–94.
- Blackwell, Matthew. 2014. "A Selection Bias Approach to Sensitivity Analysis for Causal Effects." *Political Analysis* 22 (2): 169–82.
- Boudet, Hilary, Leanne Giordono, Chad Zanocco, Hannah Satein, and Hannah Whitley. 2020. "Event Attribution and Partisanship Shape Local Discussion of Climate Change after Extreme Weather." *Nature Climate Change* 10 (1): 69–76.
- Brody, Samuel D., Sammy Zahran, Arnold Vedlitz, and Himanshu Grover. 2008. "Examining the Relationship between Physical Vulnerability and Public Perceptions of Global Climate Change in the United States." *Environment and Behavior* 40 (1): 72–95.
- Brown, Oli. 2008. "Migration and Climate Change." *ÎOM Migration Research Series* 31: 1–54.
- Busby, Ethan C., James N. Druckman, and Alexandria Fredendall. 2017. "The Political Relevance of Irrelevant Events." *Journal of Politics* 79 (1): 346–50.
- Bush, Sarah Sunn, and Amanda Clayton. 2023. "Facing Change: Gender and Climate Change Attitudes Worldwide." *American Political Science Review* 117 (2): 591–608.
- Chong, Dennis, and James M. Druckman. 2010. "Dynamic Public Opinion: Communication Effects over Time." *American Political Science Review* 104 (4): 663–80.
- Cinelli, Carlos, and Chad Hazlett. 2020. "Making Sense of Sensitivity: Extending Omitted Variable Bias." *Journal of the Royal Statistical Society Series B: Statistical Methodology* 82 (1): 39–67.
- Coppock, Alexander, and Oliver A. McClellan. 2019. "Validating the Demographic, Political, Psychological, and Experimental Results Obtained from a New Source of Online Survey Respondents." *Research and Politics* 6 (1): 1–14.
- Demski, Christina, Stuart Capstick, Nick Pidgeon, Robert Gennaro Sposato, and Alexa Spence. 2017. "Experience of Extreme Weather Affects Climate Change Mitigation and Adaptation Responses." Climatic Change 140: 149–64.

- Deryugina, Tatyana. 2013. "How Do People Update? The Effects of Local Weather Fluctuations on Beliefs about Global Warming." *Climatic Change* 118: 397–416.
- Douris, James, and Geunhye Kim. 2021. The Atlas of Mortality and Economic Losses from Weather, Climate and Water Extremes (1970–2019). Geneva, Switzerland: World Meteorological Organization.
- Draper, Jamie. 2022. "Labor Migration and Climate Change Adaptation." *American Political Science Review* 116 (3): 1012–24.
- Druckman, James M., Jordan Fein, and Thomas J. Leeper. 2012. "A Source of Bias in Public Opinion Stability." *American Political Science Review* 106 (2): 430–54.
- Druckman, James N. 2015. "Eliminating the Local Warming Effect." *Nature Climate Change* 5 (3): 176–7.
- Egan, Patrick J., and Megan Mullin. 2012. "Turning Personal Experience into Political Attitudes: The Effect of Local Weather on Americans' Perceptions about Global Warming." *Journal of Politics* 74 (3): 796–809.
- Egan, Patrick J. and Megan Mullin. 2017. "Climate Change: US Public Opinion." *Annual Review of Political Science* 20: 209–27.
- Fowler, Anthony, and Andrew B. Hall. 2018. "Do Shark Attacks Influence Presidential Elections? Reassessing a Prominent Finding on Voter Competence." *Journal of Politics* 80 (4): 1423–37.
- Fudenberg, Drew, and Alexander Peysakhovich. 2014. "Recency, Records and Recaps: Learning and Non-Equilibrium Behavior in a Simple Decision Problem." ACM Transactions on Economics and Computation 4 (4): 1–18.
- Gaikwad, Nikhar, Federica Genovese, and Dustin Tingley. 2022.
 "Creating Climate Coalitions: Mass Preferences for Compensating Vulnerability in the World's Two Largest Democracies."
 American Political Science Review 116 (4): 1165–83.
 Garside, Susanna, and Haoyu Zhai. 2022. "If Not Now, When?
- Garside, Susanna, and Haoyu Zhai. 2022. "If Not Now, When? Climate Disaster and the Green Vote Following the 2021 Germany Floods." *Research & Politics* 9 (4): 1–8.
- Gasper, John T., and Andrew Reeves. 2011. "Make It Rain? Retrospection and the Attentive Electorate in the Context of Natural Disasters." *American Journal of Political Science* 55 (2): 340–55.
- Hai, Zuhad, and Rebecca L. Perlman. 2022. "Extreme Weather Events and the Politics of Climate Change Attribution." *Science Advances* 8 (36): 1–11.
- Hainmueller, Jens, and Daniel J. Hopkins. 2014. "Public Attitudes toward Immigration." Annual Review of Political Science 17: 225–49.
- Hallegatte, Stephane, Mook Bangalore, Laura Bonzanigo, Marianne Fay, Tamaro Kane, Ulf Narloch, Julie Rozenberg, et al. 2015. "Shock Waves: Managing the Impacts of Climate Change on Poverty." Report, The World Bank.
- Hartman, Alexandra C., and Benjamin S. Morse. 2020. "Violence, Empathy and Altruism: Evidence from the Ivorian Refugee Crisis in Liberia." *British Journal of Political Science* 50 (2): 731–55.
- Hazlett, Chad, and Matto Mildenberger. 2020. "Wildfire Exposure Increases Pro-Environment Voting within Democratic but not Republican Areas." American Political Science Review 114 (4): 1359–65.
- Healy, Andrew, and Gabriel S. Lenz. 2014. "Substituting the End for the Whole: Why Voters Respond Primarily to the Election-Year Economy." *American Journal of Political Science* 58 (1): 31–47.
- Healy, Andrew, and Neil Malhotra. 2009. "Myopic Voters and Natural Disaster Policy." American Political Science Review 103 (3): 387–406.
- Healy, Andrew, and Neil Malhotra. 2010. "Random Events,
 Economic Losses, and Retrospective Voting: Implications for
 Democratic Competence." *Quarterly Journal of Political Science* 5 (2): 193–208.
- Heersink, Boris, Jeffery A. Jenkins, Michael P. Olson, and Brenton D. Peterson. 2022. "Natural Disasters, 'Partisan Retrospection,' and U.S. Presidential Elections." *Political Behavior* 44 (3): 1225–46.
- Heersink, Boris, Brenton D. Peterson, and Jeffery A. Jenkins. 2017. "Disasters and Elections: Estimating the Net Effect of Damage and Relief in Historical Perspective." *Political Analysis* 25 (2): 260–8.

- Helbling, Marc. 2020. "Attitudes towards Climate Change Migrants." Climatic Change 160 (1): 89–102.
- Hopkins, Daniel J. 2012. "Flooded Communities: Explaining Local Reactions to the Post-Katrina Migrants." *Political Research Quarterly* 65 (2): 443–59.
- Hornsey, Matthew J., Emily A. Harris, Paul G. Bain, and Kelly S. Fielding. 2016. "Meta-Analyses of the Determinants and Outcomes of Belief in Climate Change." *Nature Climate Change* 6 (6): 622–6.
- Howe, Peter D., Jennifer R. Marlon, Matto Mildenberger, and Brittany S. Shield. 2019. "How Will Climate Change Shape Climate Opinion?" *Environmental Research Letters* 14 (11): 1–17.
- Hunter, Lori M., Jessie K. Luna, and Rachel M. Norton. 2015. "Environmental Dimensions of Migration." Annual Review of Sociology 41: 377–97.
- Kahneman, Daniel, Paul Slovic, and Amos Tversky, eds. 1982.
 Judgment under Uncertainty: Heuristics and Biases. Cambridge:
 Cambridge University Press.
- Kirkland, Jordan. 2021. "Sprowls Unveils Legislation to Combat Flooding, Sea Level Rise in Florida." *The Capitolist*, February 26.
- Konisky, David M., Llewelyn Hughes, and Charles H. Kaylor. 2016. "Extreme Weather Events and Climate Change Concern." Climatic Change 134: 533–47.
- Koubi, Vally, Tobias Böhmelt, Gabriele Spilker, and Lena Schaffer. 2018. "The Determinants of Environmental Migrants' Conflict Perception." *International Organization* 72 (4): 905–36.
- Krieger, Elena. 2022. *Billion Dollar Losses, Trillion Dollar Threats: The Cost of Climate Change*. Oakland, CA: Environmental Entrepreneurs.
- Leiserowitz, Anthony. 2006. "Climate Change Risk Perception and Policy Preferences: The Role of Affect, Imagery, and Values." *Climatic Change* 77 (1–2): 45–72.
- Leppold, Claire, Lisa Gibbs, Karen Block, Lennart Reifels, and Phoebe Quinn. 2022. "Public Health Implications of Multiple Disaster Exposures." *Lancet Public Health* 7 (3): 274–86.
- MacKuen, Michael B., Robert S. Erikson, and James A. Stimson. 1992. "Peasants or Bankers? The American Electorate and the U.S. Economy." *American Political Science Review* 86 (3): 597–611.
- Mahajan, Parag, and Dean Yang. 2020. "Taken by Storm: Hurricanes, Migrant Networks, and US Immigration." *American Economic Journal: Applied Economics* 12 (2): 250–77.
- Marotzke, Jochem, Dirk Semmann, and Manfred Milinski. 2020. "The Economic Interaction between Climate Change Mitigation, Climate Migration and Poverty." *Nature Climate Change* 10 (6): 518–25.
- Marsh, Wayde Z. 2023. "Trauma and Turnout: The Political Consequences of Traumatic Events." *American Political Science Review* 117 (3): 1036–52.
- McAdam, Jane. 2012. Climate Change, Forced Migration, and International Law. Oxford: Oxford University Press.
- McCright, Aaron M., and Riley E. Dunlap. 2011. "The Politicization of Climate Change and Polarization in the American Public's Views of Global Warming, 2001–2010." *Sociological Quarterly* 52 (2): 155–94.
- McIntosh, Molly Fifer. 2008. "Measuring the Labor Market Impacts of Hurricane Katrina Migration: Evidence from Houston, Texas." American Economic Review 98 (2): 54–7.
- Molder, Amanda L., and Mikhaila N. Calice. 2023. "What Do Extreme Weather Events Say about Climate Change? Comparing Politicization and Climate Policy in U.S. Wildfire and Hurricane News Coverage." *Environmental Communication* 17 (4): 370–85.
- Nordhaus, William D. 1975. "The Political Business Cycle." *Review of Economic Studies* 42 (2): 169–90.
- Obokata, Reiko, Luisa Veronis, and Robert McLeman. 2014. "Empirical Research on International Environmental Migration: A Systematic Review." *Population and Environment* 36 (1): 111–35.
- Ogunbode, Charles A., Christina Demski, Stuart B. Capstick, and Robert G. Sposato. 2019. "Attribution Matters: Revisiting the Link between Extreme Weather Experience and Climate Change Mitigation Responses." *Global Environmental Change* 54: 31–9.

- Oster, Emily. 2019. "Unobservable Selection and Coefficient Stability: Theory and Evidence." *Journal of Business & Economic Statistics* 37 (2): 187–204.
- Riad, Jasmin K., Fran H. Norris, and R. Barry Ruback. 1999.
 "Predicting Evacuation in Two Major Disasters: Risk Perception, Social Influence, and Access to Resources." *Journal of Applied Social Psychology* 29 (5): 918–34.
- Rigaud, Kanta Kumari, Alex de Sherbinin, Bryan Jones, Jonas Bergmann, Viviane Clement, Kayly Ober, Jacob Schewe, *et al.* 2018. "Groundswell: Preparing for Internal Climate Migration." Report, The World Bank.
- Rowan, Sam. 2023. "Extreme Weather and Climate Policy." Environmental Politics 32 (4): 684–707.
- Sambrook, Kate, Emmanouil Konstantinidis, Sally Russell, and Yasmina Okan. 2021. "The Role of Personal Experience and Prior Beliefs in Shaping Climate Change Perceptions: A Narrative Review." Frontiers in Psychology 12: 1–7.
- Sloggy, Matthew R., Jordan F. Suter, Mani Rouhi Rad, Dale T. Manning, and Chris Goemans. 2021. "Changing Opinions on a Changing Climate: The Effects of Natural Disasters on Public Perceptions of Climate Change." *Climatic Change* 168 (25): 1–26.
- Spence, Alexa, Wouter Poortinga, Catherine Butler, and Nicholas Frank Pidgeon. 2011. "Perceptions of Climate Change and Willingness to Save Energy Related to Flood Experience." *Nature Climate Change* 1 (1): 46–9.
- Spilker, Gabriele, Quynh Nguyen, Vally Koubi, and Tobias Böhmelt. 2020. "Attitudes of Urban Residents towards Environmental Migration in Kenya and Vietnam." *Nature Climate Change* 10 (7): 622–7.

- Stokes, Leah C. 2016. "Electoral Backlash against Climate Policy: A Natural Experiment on Retrospective Voting and Local Resistance to Public Policy." American Journal of Political Science 60 (4): 958–74.
- Verkuyten, Maykel, Kieran Mepham, and Mathijs Kros. 2018. "Public Attitudes towards Support for Migrants: The Importance of Perceived Voluntary and Involuntary Migration." *Ethnic and Racial Studies* 41 (5): 901–18.
- Visconti, Giancarlo. 2022. "After the Flood: Disasters, Ideological Voting and Electoral Choices in Chile." *Political Behavior* 44 (4): 1985–2004.
- Weber, Elke U. 2006. "Experience-Based and Description-Based Perceptions of Long-Term Risk: Why Global Warming Does Not Scare Us (Yet)." *Climatic Change* 77 (1–2): 103–20.
- Whitmarsh, Lorraine. 2008. "Are Flood Victims More Concerned about Climate Change Than Other People? The Role of Direct Experience in Risk Perception and Behavioural Response." *Journal of Risk Research* 11 (3): 351–74.
- Williamson, Scott, Claire L. Adida, Adeline Lo, Melina R. Platas, Lauren Prather, and Seth H. Werfel. 2021. "Family Matters: How Immigrant Histories Can Promote Inclusion." *American Political Science Review* 115 (2): 686–93.
- Xu, Chi, Timothy A. Kohler, Timothy M. Lenton, Jens-Christian Svenning, and Marten Scheffer. 2020. "Future of the Human Climate Niche." *Proceedings of the National Academy of Arts and Sciences* 117 (21): 11350–5.
- Zanocco, Chad, Hilary Boudet, Roberta Nilson, Hannah Satein, Hannah Whitley, and June Flora. 2018. "Place Proximity, and Perceived Harm: Extreme Weather Events and Views about Climate Change." *Climatic Change* 149: 349–65.