August 1995

The Journal of Laryngology and Otology





Founded in 1887 by Morell Mackenzie & Norris Wolfenden

Edited by NEIL WEIR

Assistant Editors CAROL WENGRAF, RICHARD RAMSDEN, PETER RHŶS EVANS, DAVID PROOPS, VALERIE LUND, HENRY GRANT, ANDREW JONES, GUY KENYON & MICHAEL ROTHERA

Emeritus Advisor in Pathology IMRICH FRIEDMANN

Advisors in Pathology BRIAN MANNERS, CHRISTOPHER MILROY & LESLEY SMALLMAN

Advisor in Audiology LINDA LUXON

Advisors in Radiology GLYN LLOYD & PETER PHELPS

Advisors in Statistics ANTHONY HUGHES & PETER KELLY

Production Editors GILLIAN GOLDFARB & INGA McKENZIE

Vol 109 No 8

The Journal of Laryngology and Otology

(Founded in 1887 by MORELL MACKENZIE and NORRIS WOLFENDEN)

Edited by NEIL WEIR

Assistant Editors CAROL WENGRAF, RICHARD RAMSDEN, PETER RHŶS EVANS, DAVID PROOPS, VALERIE LUND, HENRY GRANT, ANDREW JONES, GUY KENYON & MICHAEL ROTHERA

Production Editors GILLIAN GOLDFARB & INGA McKENZIE

INSTRUCTIONS FOR AUTHORS

1. Original articles which have not been published elsewhere are invited and should be sent to the Editor. They are considered for publication on the understanding that they are contributed to this Journal solely. Reproduction elsewhere in whole or in part, is not permitted without the previous written consent of the Author and Editor and the customary acknowledgement must be made. Normally an original main article should not exceed 7500 words.

Longer articles or theses will be considered for publication as Supplements, at the expense of the authors or their employing

2. Manuscripts should be **typewritten** in **duplicate** on one side of the paper only (A4 297 \times 210 mm) and double spaced, with wide margins.

Begin each component on a new page in the following sequence: title page, abstract, text, acknowledgements, references, tables and legends

(a) **Abstract**—This should contain not more than 150 words and include a statement of the problem, the method of study, results and conclusions; a 'summary' section should **not** be included in the main manuscript.

(b) Key Words—Only those appearing as Medical Subject Headings (MeSH) in the supplement to the Index Medicus may be used; where no appropriate word(s) are listed those dictated by common sense/usage should be supplied.

(c) **Text**—Suggested outline—(1) introduction, (2) materials and methods, (3) results, (4) discussion, (5) conclusion. (d) **Tables** are adjuncts to the text and should not repeat material already presented. (e) **Illustrations**—Two sets of illustrations, one with each copy of the manuscript, must be submitted and all authors should remember that the single column width is 80mm. One set of illustrations should, therefore, not exceed this width and they should ensure that the essential features are illustrated within this dimension.

Coloured illustrations will be charged to authors, unless a special grant is authorized by the Editor.

Written permission from the publisher must be provided to the Journal in order to republish material with copyright elsewhere and also from the senior author where necessary.

(f) Measurements must be in metric units, with Système Internationale (SI) equivalents given in parentheses

(g) **References**—For *Journal* articles, The Harvard system of recording references should be used, e.g. Green, C. and Brown, D. (1951) The tonsil problem. *Journal of Laryngology and Otology* **65:** 33–38. A paper written by more than two authors should be abbreviated in the text, e.g. Green *et al.* (1951), but *all* the authors should be given in the list of references. The titles of all Journals should be given without abbreviation. References should be listed in alphabetical order, use of the Vancouver system will not be accepted.

For single-author books, the following style should be used: Green, C. (1951) *The tonsil problem,* 2nd Edition, vol. 1, Headley Brothers Ltd., Ashford, Kent, pp 33–38.

For papers in multi-books with one or more editors, the reference shoud include the title of the chapter and the names of the Throat. 2nd Edition. (White, A., Black, B., eds.), Headley Brothers Ltd., Ashford, Kent, pp 33–38.

It is most important that authors should verify personally the accuracy of every reference before submitting a paper for publication. The names of authors cited in the References should be given in alphabetical order.

(h) Drugs—The proper names of drugs must be used. One reference can be made to the brand name if it is felt to be important

to the study.

(i) Meetings—If the manuscript was presented at a meeting, the place where it was held, and the date on which it was read must be included and should appear at the foot of the title page.

(j) Financial disclosures—In the submission letter to the Editor, the authors must list all affiliations with or financial involvement in, organizations or entities with a direct financial interest in the subject matter or material of the research discussed in the manuscript.

(k) Declaration. Each manuscript must be accompanied by a letter of declaration to be signed by each author to confirm that they have seen, read and approve the contribution bearing their name.

(I) Rejections—All manuscripts which are rejected will no longer be returned to the authors. Those submitting papers should, therefore, ensure that they retain at least one copy and the reference numbers, if any, of the illustrations. The only exception to this will be those manuscripts with colour illustrations which will be returned automatically by Surface Mail. (m) Facsimile (FAX). All authors should send a Facsimile number whenever possible to speed communication; this

particularly applies to those outside the United Kingdom. Manuscripts with no visual illustrations (X-rays/pathology) may be

- 3. Page proofs are sent to authors for corrections, which should be kept to a minimum; they must be clearly marked, and no extra matter added. Proofs should be returned within 5 days.
 - 4. Orders for reprints must be sent when returning page proofs, and for this purpose special forms are supplied.
- 5. Editorial communications may be addressed to The Editor, Journal of Laryngology and Otology, c/o Headley Brothers Ltd., The Invicta Press, Ashford, Kent TN24 8HH, or sent by FAX (01483 451874).
- 6. The annual subscription is £95.00 Institutions & Libraries US\$190.00; £85.00 Individuals US\$170,00; £45.00 Registrars, Residents and Interns. (Those in training should submit a certificate from The Head of the Department giving details of their appointment; those who qualify must supply their home address for mailing direct). Claims to be made for missing issues within 6 months of each publication date.
 - 7. Single copies of current or back numbers (when available) will be on sale at £12.00 each (including postage).
 - 8. SUPPLEMENTS published at 'irregular' intervals with subscription, available separately on request.
- 9. All subscriptions, advertising and business communications should be sent to the publishers, or subscription agents.

HEADLEY BROTHERS LTD.

THE INVICTA PRESS, ASHFORD, KENT. © Journal of Laryngology and Otology Ltd., 1995 ISSN 0022-2151

Second class postage paid Rahway, N.J. Postmaster: Send address corrections to The Journal of Laryngology and Otology, c/o Mercury Airfreight International Ltd. Inc., 2323 Randolph Avenue, Avenel, N.J. 07001. Frequency of Publication: Monthly.





Endoscopic Sinus Surgery Workshop Practical Problems and Solutions

Faculty:

Tim Guerrier, Valerie Lund, Ian Mackay, David Wright, Andrew Swift, Charles East

Aimed at:

Consultants and Senior Registrars

Course objectives: To introduce participants to the knowledge and skills needed for endoscopic diagnosis and surgery of the nose and sinuses.

Course content:

Physiological and anatomical principles

of the procedure.

Patient selection, informed consent. Surgical technique and avoiding

complications.

Teaching style:

"Hands-on" cadaveric dissection and demonstrations supported by tutorials,

lectures and videos.

Date:

11 December 1995

Fee:

£300

Venue:

The Royal College of Surgeons of

England.

How to apply:

Please note that only twelve places are available and they are awarded in order of application and payment. Please

mattu Office, Raven Department of Education, RCS 35-43 Lincoln's Inn Fields, London WC2A 3PN, Tel: 0171 973 2110 Fax: 0171 973 2118



Institute of Laryngology and Otology **University College London** Royal National Throat, Nose and Ear Hospital



MSc AUDIOLOGICAL SCIENCE

This one year, BAAS accredited, full-time course commences in September. It will provide a very thorough understanding of the basic scientific principles involved in the practice of audiovestibular techniques and their clinical applications through teaching, practical experience and research.

The course is intended for science, engineering or psychology graduates who wish to pursue a career in audiology in the NHS, industry or research. Lectures will be given by scientists and clinicians with international recognition in their fields and clinical experience will be obtained in centres of excellence in London.

Application forms and further details may be obtained from the Course Director, Dr D. K. Prasher, Institute of Laryngology and Otology, 330/332 Gray's Inn Road, London WC1X 8EE

> Tel. 0171-915 1590 or 0171-915 1527 Fax: 0171-837 9279

The Journal of Laryngology and Otology

An International journal founded in 1887

A leading international journal, published monthly, and containing original scientific articles and clinical records in all fields of Otology, Rhinology and Laryngology.

Distributed by subscription to Surgeons, Consultants and Students throughout the United Kingdom and to many overseas countries.

Note to Advertisers:

Trimmed size: 297 x 210 mm Type area: 250 x 170 mm Half-tone screen: 133

For further details please contact:

The Advertisement Manager The Journal of Laryngology and Otology Headley Brothers Limited The Invicta Press

Ashford Kent TN24 8HH Telephone: 01233 623131

Fax: 01233 612345, 641471 and 622704



International Workshop

ON TISSUE-INTEGRATED IMPLANTS IN CRANIOFACIAL REHABILITATION AND AUDIOLOGY

> by the Unit for Craniofacial Implants Department of Otolaryngology, Sahlgren's Hospital University of Göteborg, Sweden

April 19-21, 1995


This three-day workshop will include:

- · Principle aspects of osseointegration
- · Bone biology and interface zone
- · Practical training for the surgical
- · Live surgery with participants in OR
- Patient demonstrations
- The Bone Anchored Hearing Aid · Laboratory procedures for craniofacial

Workshop Directors: Anders Tjellström, M.D.,Ph.D.

Gösta Granström, M.D., D.D.S., Ph.D. Kerstin Bergström, CDT.

For further information please contact: Anders Tjellström, M.D., Ph.D., Department of Otolaryngology, Sahlgren's Hospital, University of Göteborg, S-413 45 Göteborg, Sweden. Tel: +46-31-603504 Fax:+46-31-416734



MONTHLY ISSUES • SUPPLEMENTS
 PEER REVIEWED • CLINICAL AND RESEARCH
 IMAGING CASE STUDIES • PATHOLOGY CONSULTATIONS
 LETTERS TO THE EDITOR • BOOK REVIEWS

INVEST IN YOURSELF

OFFICIAL JOURNAL OF THE
AMERICAN LARYNGOLOGICAL ASSOCIATION
AMERICAN BRONCHO-ESOPHAGOLOGICAL ASSOCIATION

1995 ANNUAL SUBSCRIPTION RATES

 RESIDENT*
 INDIVIDUAL*
 INSTITUTIONAL

 US
 □ \$54.00
 □ \$105.00
 □ \$155.00

 FOREIGN
 □ \$67.00
 □ \$125.00
 □ \$175.00

*Individual, resident, and student subscriptions must be in the individual's name and must be billed to and paid for by the individual.

NEW SUBSCRIBERS RECEIVE 2 ISSUES FREE WITH PAID SUBSCRIPTION



Mail to or call: ANNALS PUBLISHING CO 4507 LACLEDE AVENUE ST LOUIS, MISSOURI 63108 (314) 367-4987 FAX (314) 367-4988



Month after Month, Cover to Cover The BEST in Otolaryngology

Laryngoscope FOUNDED IN 1896

J. Gershon Spector, M.D. Editor

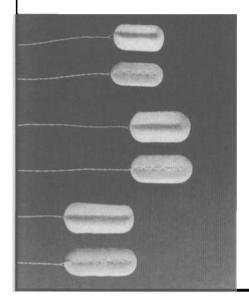
10 So. Broadway ● Suite 1401 St. Louis, MO 63102



U.S. \$110.00 per year Outside U.S. \$135.00 per year Institutional Rate: U.S. \$150.00 per year • Outside U.S. \$175.00 per year

EXPAND YOUR CONTROL WITH EXPANDACELL

- Expandacell only needs seven seconds to convince you of its effectiveness
- Highly absorbent, fibre-free nasal and sinus packing
- Designed to delay expansion seven seconds after contacting fluid
- Fully expanded in about twenty seconds offers comfortable compression of nasal mucosa
- The sinus packs have a smaller pore size designed to lessen the risk of tissue adherence

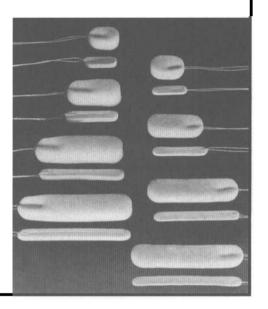


For further information or a sample of the Expandacell Nasal and Sinus Packs please contact:

Mrs Susan Phillpott, Sales Co-Ordinator Smith & Nephew Surgical Richards ENT Division 6 The Technopark, Newmarket Road Cambridge CB5 8PB

Telephone: 01223 568100 Fax: 01223 568098

Smith Plephew
Leadership in Worldwide Healthcare



For Advertisement Rates and Space in this Journal apply to

The Advertisement Manager

THE JOURNAL OF LARYNGOLOGY AND OTOLOGY

Headley Brothers Limited The Invicta Press Ashford Kent TN24 8HH Tel: (01233) 623131

Fax: (01233) 612345, 641471, 622704

VERTIGO CONTROL



NON-SEDATIVE CONTROL

"Aantaa E. Acta Otolanggol (Stockh) 1991; Suppl.479: 44-47.

Presentation A white flat round tablet imprinted "267" on one face,
"DUPHAR" on the reverse, each tablet containing 16mg betahistine
dihydrochloride. Available in packs of 84 tablets. Basic NHS price
£18.03. PL0512/0088. Indications Vertigo, tinnitus and hearing
loss associated with Ménière's syndrome. Dosage and
Administration Adults (including the elderly): Initially one
\$1500£0/APANS/10.1017 table? ** three Offines Offines ** daily. ** taken preferably with treats.**

Maintenance dose: 24-48mg daily. Children: No dosage recommendations are made for children. Contra-indications, Warnings, etc. Contra-indications: Phaeochromocytoma. Precautions: Caution is advised in the treatment of patients with a history of peptic ulcer. Clinical intolerance to Serc in bronchial asthma patients has been shown in a relatively few patients and therefore caution should be exercised when administering bearissine to patients with bronchial asthma. The usual precautions

should be observed when administering Serc to patients in pregnance Side-effects: Relatively lew side-effects have been reported. It include gastro-intestinal upset, (including dyspepsia), headache, is rash and pruritus. Legal Category POM. Further information is availed from the Product Licence Holder: Duphar Laboratories Limit Gaters Hill, West End. Southampton SO18 3JD. Tel: 01703 4722 A member of the Solvay Group.

Date of preparation: April 1995.